TRACI COOK, FORUM STAFF DIRECTOR **UNITED STATES UNECE WORKGROUP ON CHILD STATISTICS REPRSENTATIVE**

> UNECE Conference, Geneva Switzerland 4 March – 6 March, 2024

The Federal Interagency Forum Model & America's Children: Key National Indicators of Well-Being



Forum Presentation Summary

- Mission and Overview
- Model
- Collaboration Process
- Participating Agencies
- America's Children
 - Visuals
 - Domains and Data Findings
- Forum Social Media



The Children's Forum

Mission

To foster coordination, cooperation, and collaboration among Federal agencies and improve federal data related to children and families.

Overview

Formally established in April 1997 through **Executive Order** 13045

Founded in 1994 by six Federal member agencies and OMB



Currently includes 23 Federal **Agencies and** Departments

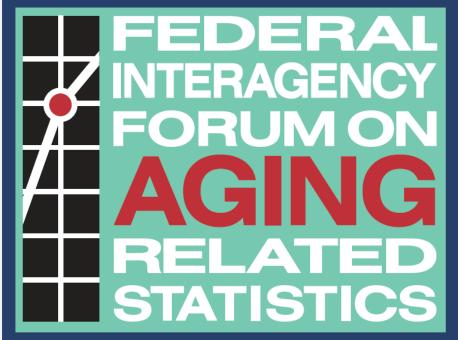
The Forum Model: Federal Interagency Collaboration

July 8, 2015

Memo to Heads of Federal Agencies from Office of Information and Regulatory Affairs

 Establish frameworks for identifying report domains and key indicators





Reaching Consensus

Collaboration extends beyond the science

Standard Operating Procedures

- Establish frameworks for identifying report domains and key indicators
- Establish criteria for evaluating data measures
- Establish technical report guidelines \bullet and report parameters



Guiding **Principles**

• Broaden the scope of the report to extend beyond the usual population

• Modify data measures to reflect changes in methodology or to address more timely and relevant topics

• Engage for agency consensus

Forum Agencies

























AmeriCa's Children in Brief: Key National IndiCators of Well-Being, 2016

Federal Interagency Forum on Child and Family Statistics

-

America's Children: Key National Indicators of Well-Being, 2023

NE

America's Children in Brief: Key National Indicators of Well-Being, 2018







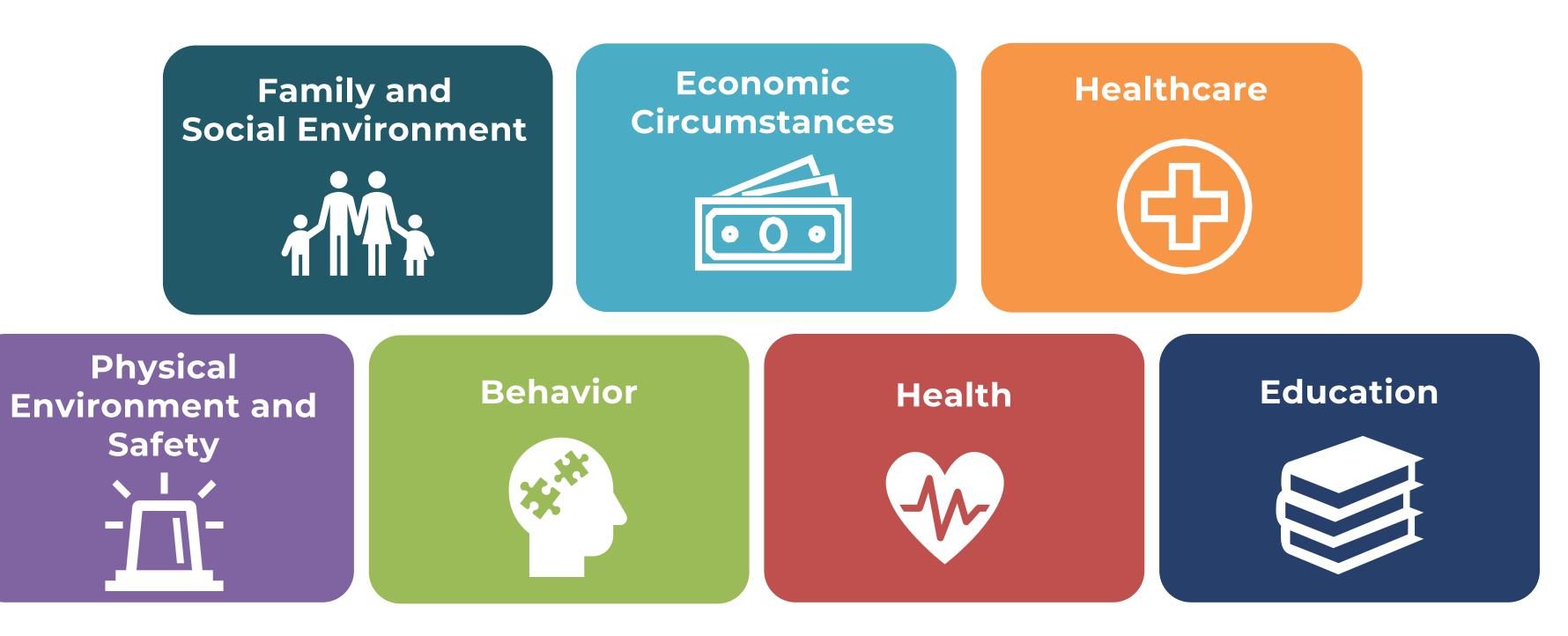
Forum on Child and Family Statistics

1



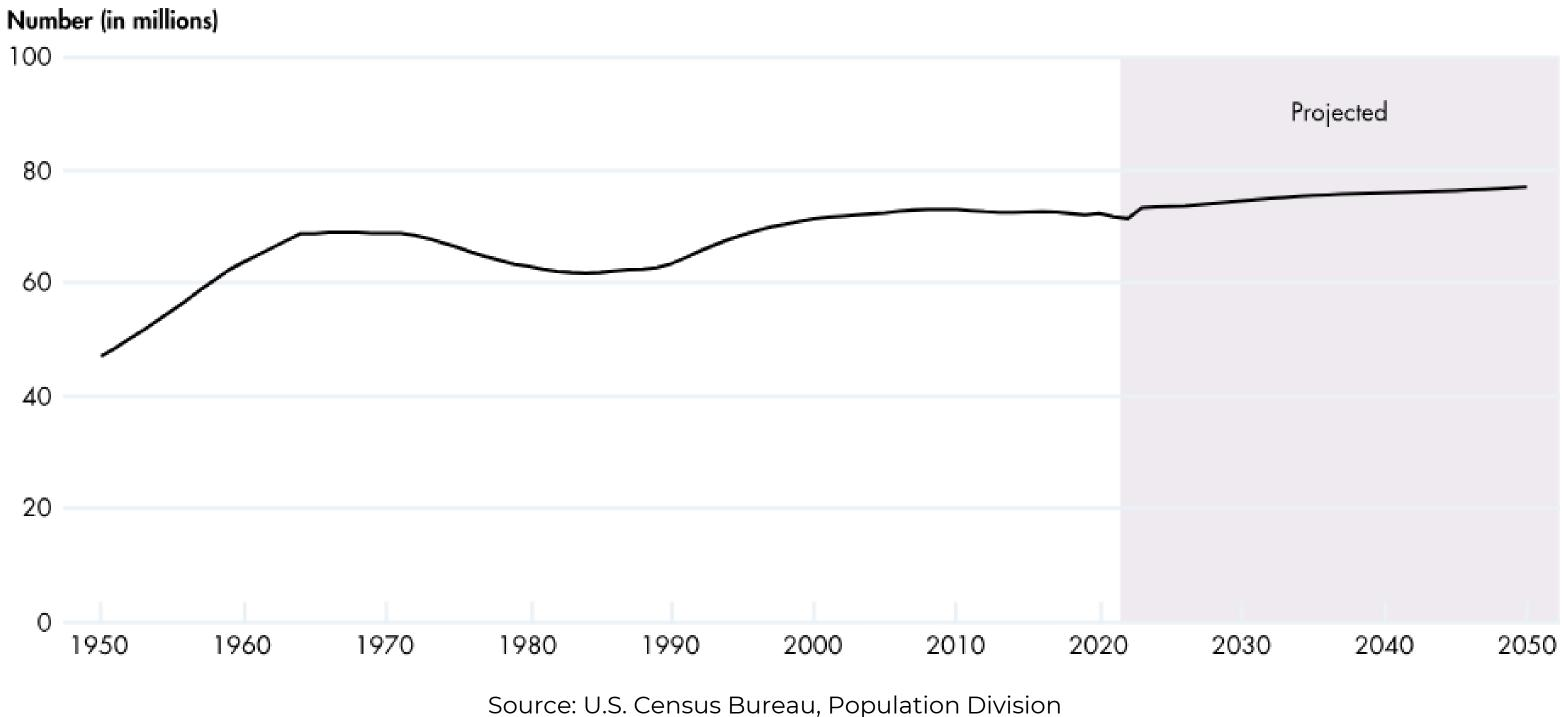
America's Children Key National Indicators of Well-Being, 2023

Highlights selected indicators across the following domains:



Demographic Background

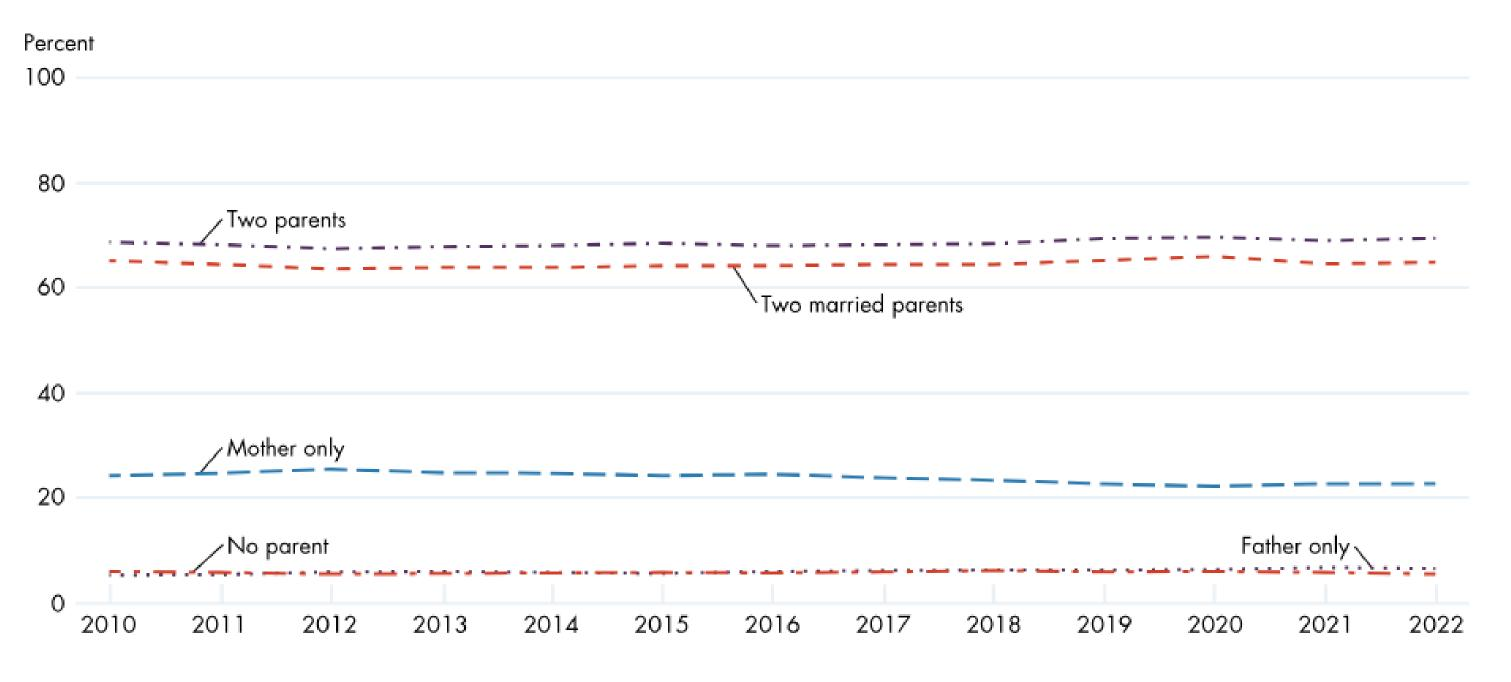
NUMBER OF CHILDREN AGES 0-17 IN THE UNITED STATES, 1950-2022 AND PROJECTED 2023-2050





Family and Social Environment

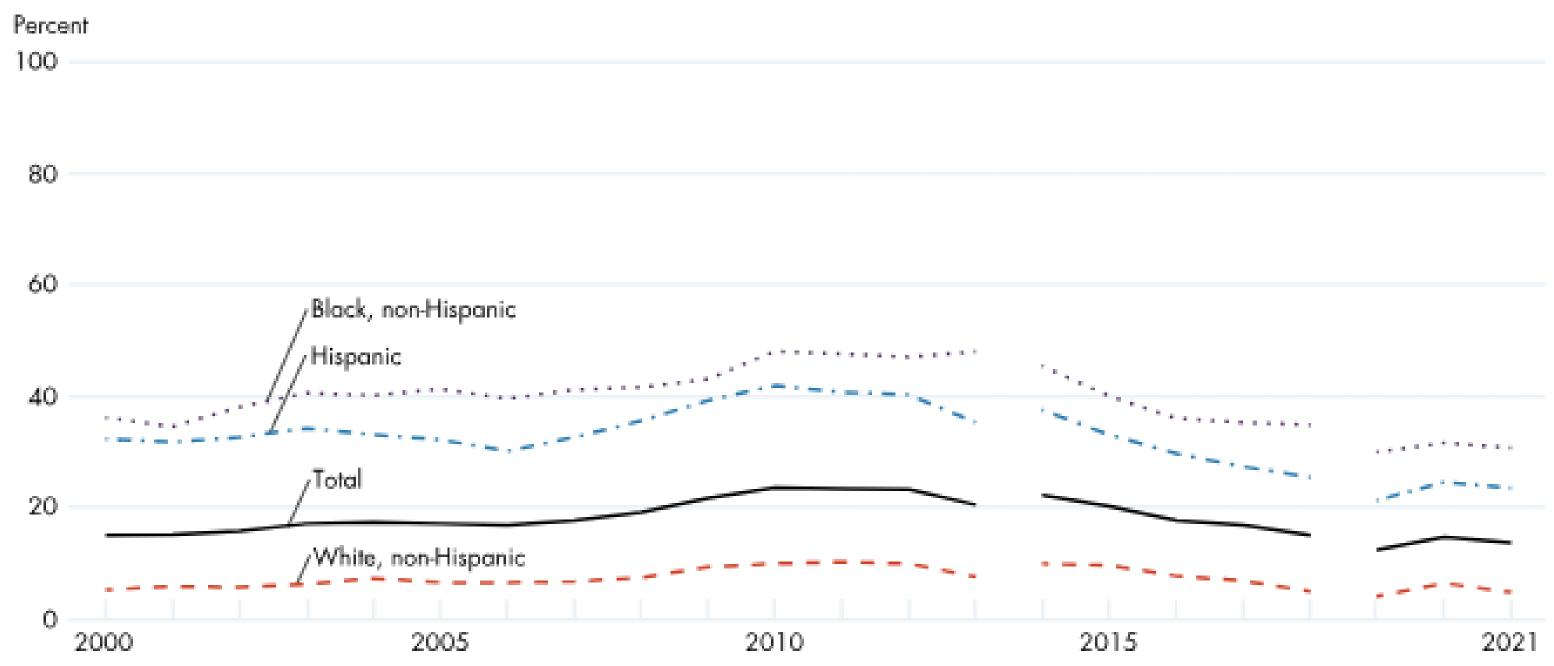
NUMBER PERCENTAGE OF CHILDREN AGES 0-17 BY PRESENCE OF PARENTS IN HOUSEHOLD, 2010-2022



Source: U.S. Census Bureau, Current Population Survey, Annual Social and Economic Supplement.

Economic Circumstances

PERCENTAGE OF CHILDREN AGES 0-17 LIVING IN POVERTY BY RACE AND **HISPANIC ORIGIN, 2000-2021**

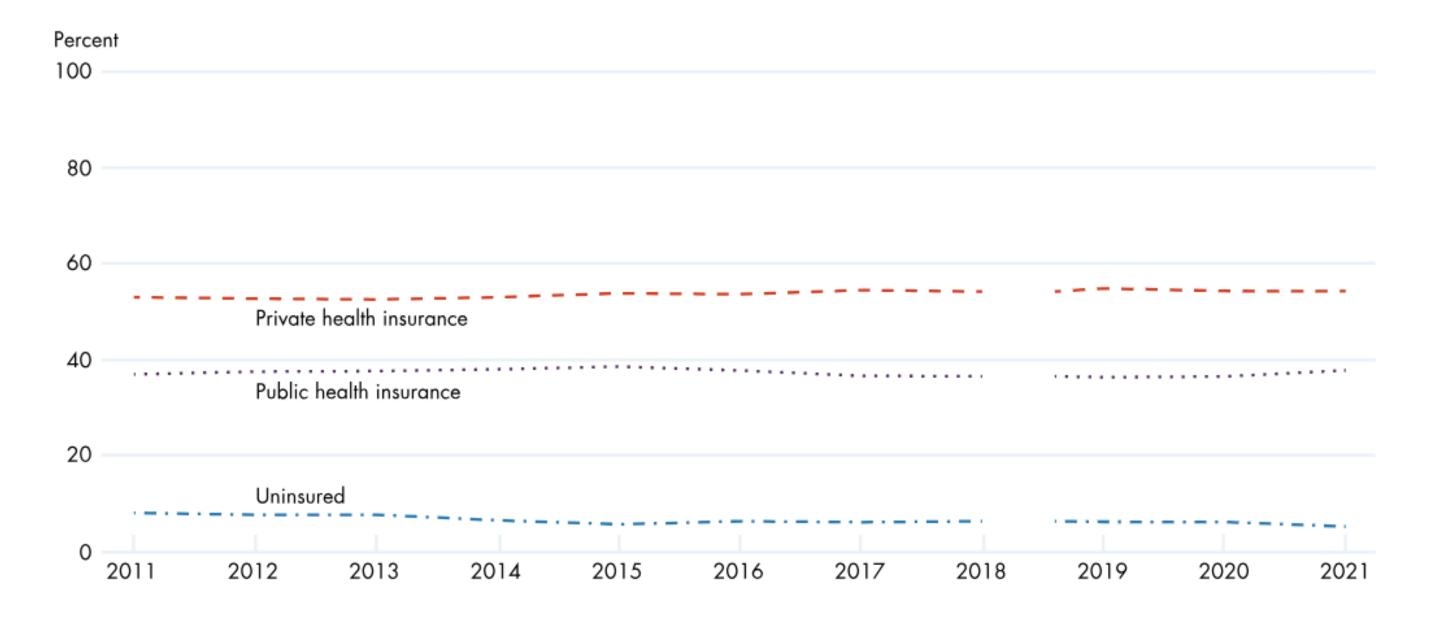


Source: U.S. Census Bureau, Current Population Survey, Annual Social and Economic Supplement.



Health Care

PERCENTAGE OF CHILDREN AGES 0-17 BY HEALTH INSURANCE COVERAGE STATUS AT THE TIME OF INTERVIEW, 2011-2021

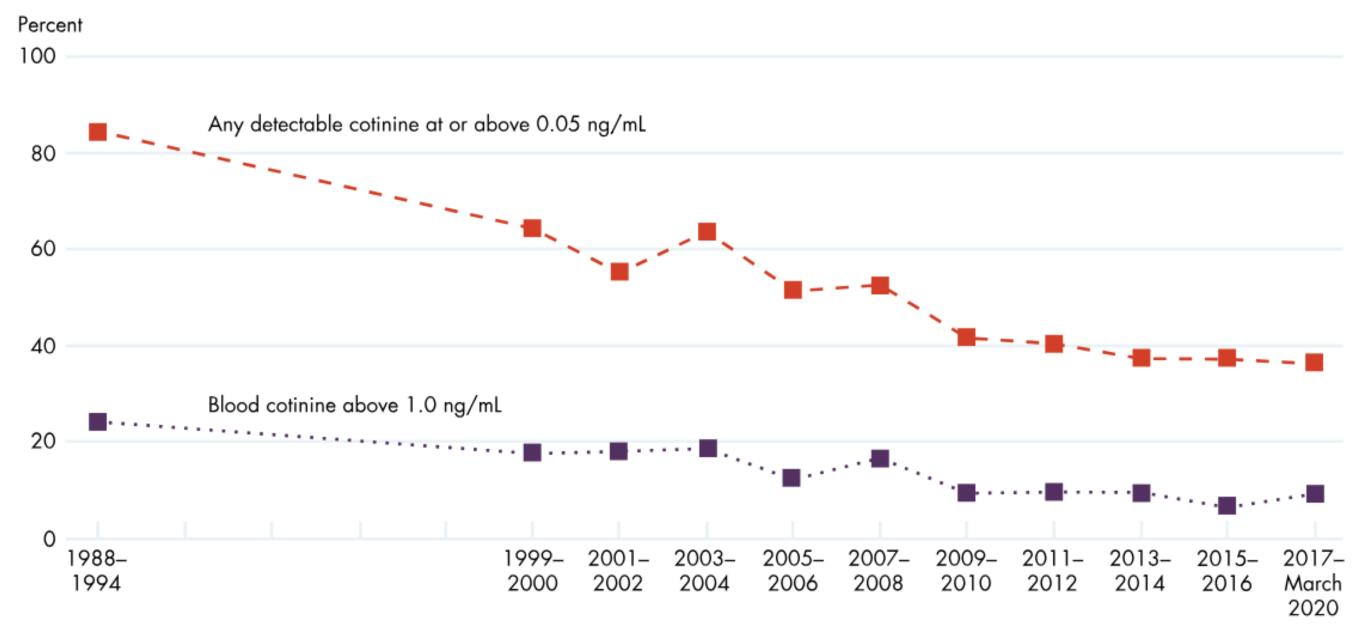


Source: National Center for Health Statistics, National Health Interview Survey.



Physical Environment and Safety

PERCENTAGE OF CHIDLREN AGES 4-11 WITH SPECIFIED BLOOD COTININE LEVELS, SELECTED YEARS 1988-1994 THROUGH 2017-MARCH 2020

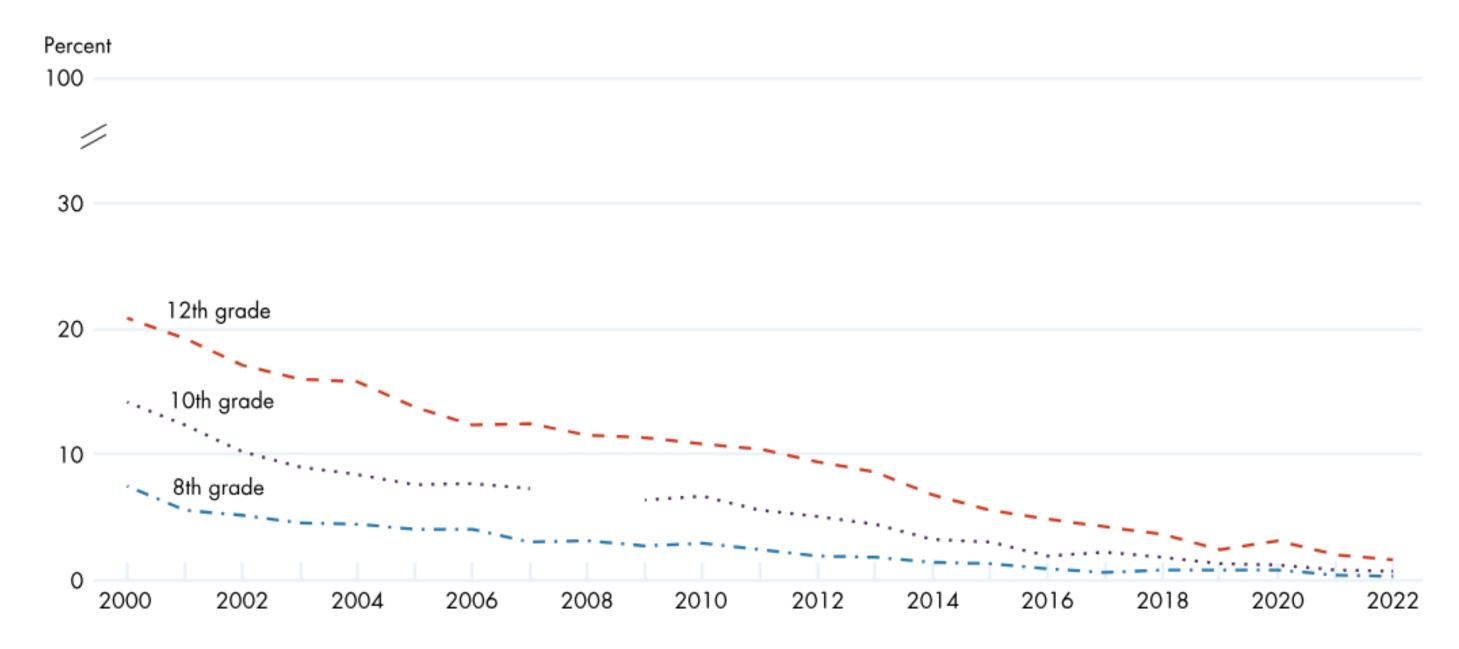


Source: National Center for Health Statistics, National Health and Nutrition Examination Survey



Behavior

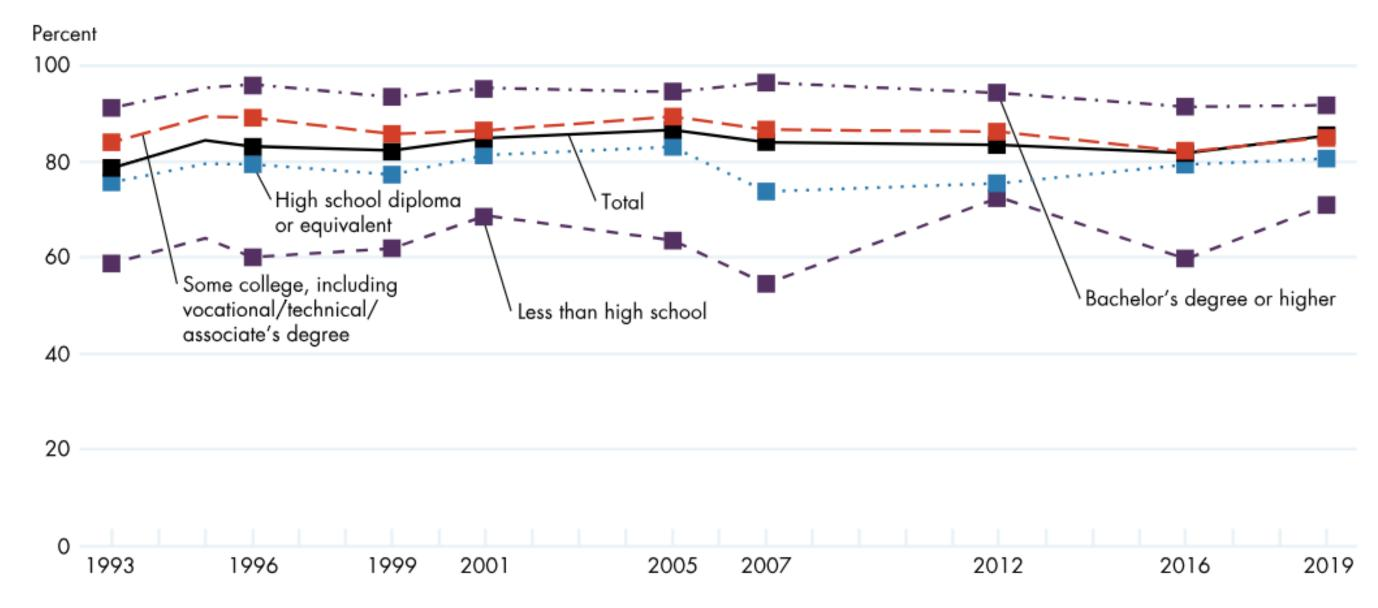
NUMBER PERCENTAGE OF 8TH, 10TH, AND 12TH GRADE STUDENTS WHO REPORTED SMOKING CIGARETTES DAILY IN THE PAST 30 DAYS BY GRADE, 2000-2022



Source: National Institute on Drug Abuse, Monitoring the Future Survey.

Education

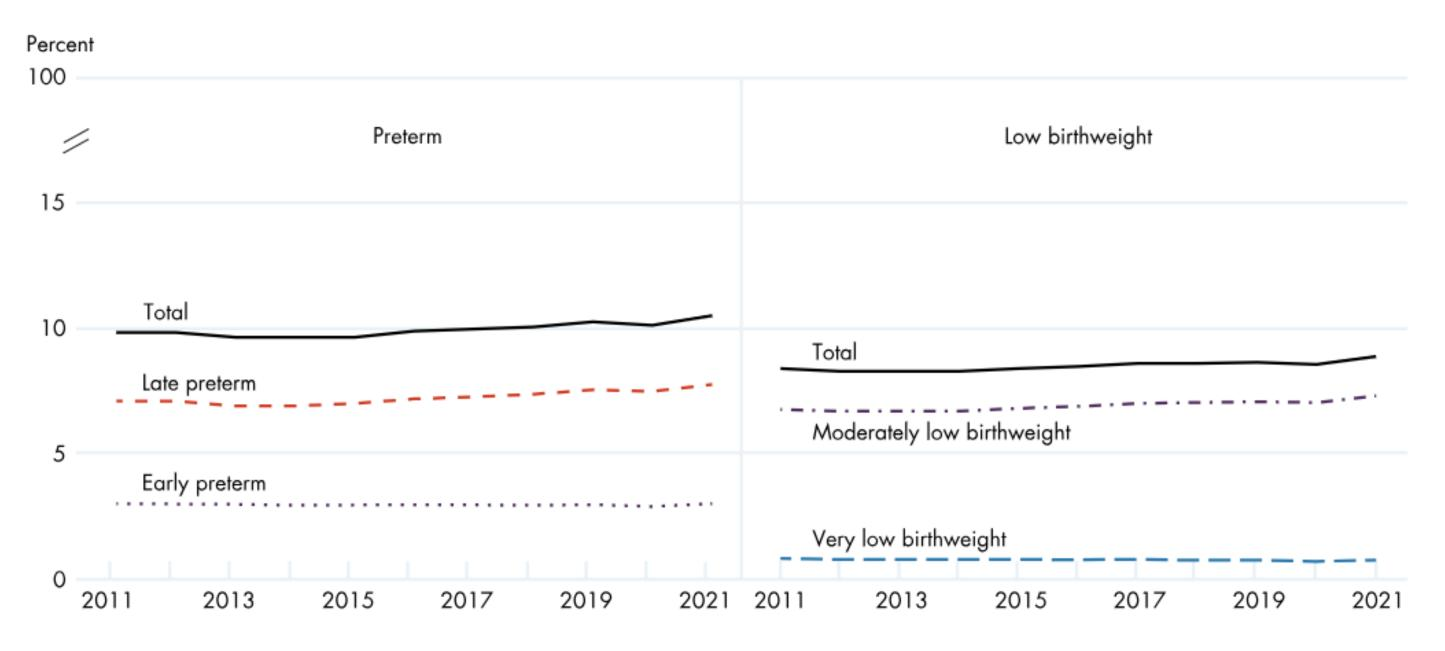
NUMBER PERCENTAGE OF CHILDREN AGES 3-5 WHO WERE READ TO THREE OR MORE TIMES IN THE LAST WEEK BY A FAMILY MEMBER BY **MOTHER'S EDUCATION, SELECTED YEARS 1993-2019**



Source: U.S. Department of Education, National Center for Education Statistics, National Household Education Surveys Program.

Health

PERCENTAGE OF INFANTS BORN PRETERM AND PERCENTAGE OF INFANTS BORN WITH LOW BIRTHWEIGHT, 2011-2021



Source: National Center for Health Statistics, National Vital Statistics System.

Outreach

"The 2020 edition of America's Children in Brief focuses on differences across indicators of children's well-being by metropolitan status."

Traci Cook Staff Director

-

Federal Interagency Forum on Child and Family Statistics

Access the full report at childstats.gov.

Joint Forum Innovation Workgroup

 Collaborations with Forum Agencies

Social Media

• America's Children @childstats



HOME INDICATORS ABOUT US PUBLICATIONS CON



Closing Thoughts

- Charter, Mission & Vision
- Current and prior year reports, special publications and project deliverables
- Up-to-date data tables for each indicator
- Information on Forum members agencies and Forum committees

Federal Interagency Forum on Child and Family Statistics

This year's report, *America's Children: Key National Indicators of Well-Being, 2023*, provides updates on 41 key indicators of child and family well-being.

America's Children: Key National Indicators of Well-Being, 2023











Family and Social Environment





Physical Environment and Safety



Behavior

Read the Full Report •



Data User Survey

Insights gained from this survey information will be used to more clearly define and better serve the needs of the Forum's target audiences.

Take the survey

THANK YOU

I look forward to staying connected with you!

Traci Cook | Forum Staff Director



+1-301-458-4082

