



DISSEMINATION OF THE REPUBLIC OF TAJIKISTAN POPULATION AND HOUSING CENSUS DATA 2020

N.M. Rizoev – Deputy Head of Census Department

www.stat.tj

E-mail: stat@tojikiston.com Telephone: (992 37) 223-02-45

Fax: (992 37) 221-43-75

Presidential Statistical Agency of the Republic of Tajikistan





Contents

- 1. Quality of Population Census data
- 2. Dissemination of 2020 Tajikistan Population and Housing Census data
- 3. Online dissemination of Population and Housing Census data



Quality of 2020 Population and Housing Census data



- Using combined population census method and quality control of data
- Quality control of data in the processing of Population Census materials
- Data validation in collating data into one database
- Validation and cleaning of Population Census Database





The 2020 Population and Housing Census data will be disseminated:
On paper

- 10 volumes (Russian and Tajik);
- Monograph (Tajik, Russian and English);
- Various thematic collections;
- Analytical reports (Government of the Republic of Tajikistan, ministries and agencies and for other users);





Population count and distribution of the population of the Republic of		
Tajikistan		
Population of the Republic of Tajikistan by gender, age and marital status		
Ethnic composition and languages spoken, nationality of the population		
of the Republic of Tajikistan		
Educational attainment of the population of the Republic of Tajikistan		
Number and composition of households of the Republic of Tajikistan		
Livelihoods of the population of the Republic of Tajikistan		
Types of economic activity and occupations of the population of the		
Republic of Tajikistan		
Housing and living conditions of the population of the Republic of		
Tajikistan		
Duration of residence in the place of usual residence and migration of the		
population of the Republic of Tajikistan		
Fertility and mortality of the population of the Republic of Tajikistan		



















The volumes include:

- 1. Methodological notes
- 2. 2020 Population and Housing Census data (in tabular format);
- 3. Census forms;
- 4. Abstract form the Guidelines on Conducting 2020 Population and Housing Census and Completing Census Documents





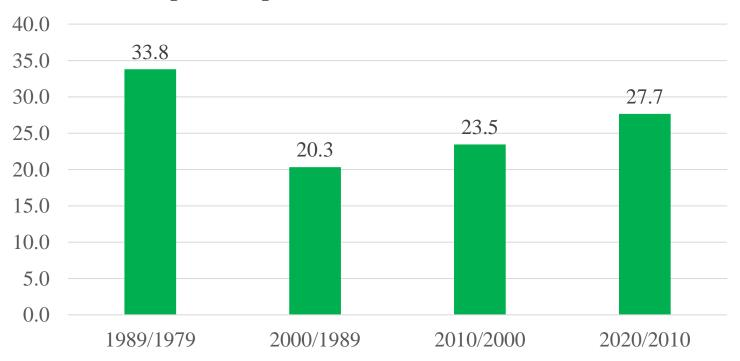
Population count and distribution of the population of the Republic of Tajikistan (Volume I) available data:

- Resident population by regions, districts, urban settlements, district centres and rural settlements with population of 5 thousand or more
- Share of urban and rural population in the total resident population of regions, cities and districts of the Republic of Tajikistan
- Grouping of cities and towns by resident population in the country and in the regions according to 2020 Population and Housing Census
- Grouping of jamotah dekhots by resident population according to 2020 Population and Housing Census
- Grouping of villages by resident population





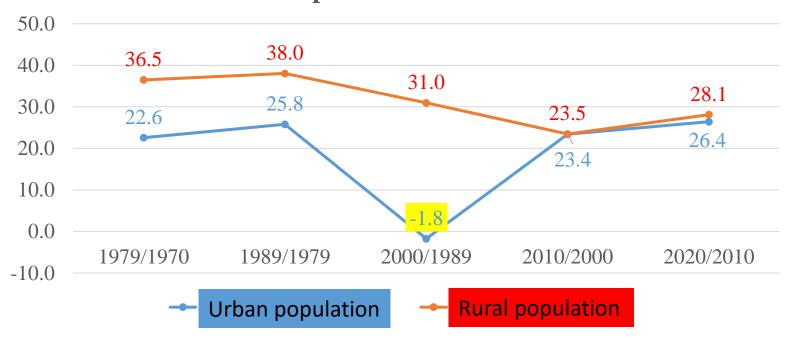
Republic of Tajikistan population growth rates compared to previous censuses 1989-2020







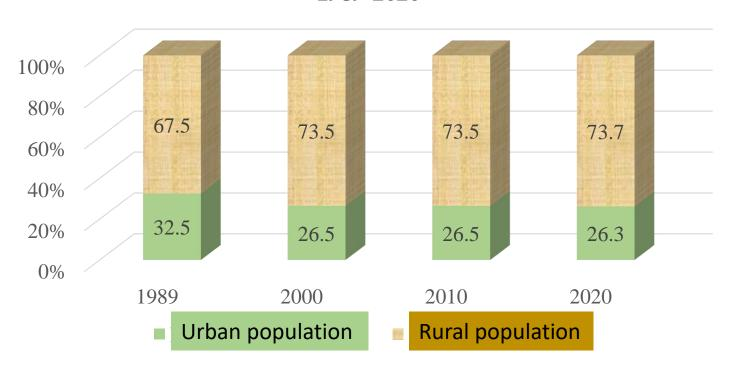
Distribution of urban and rural population compared to previous censuses







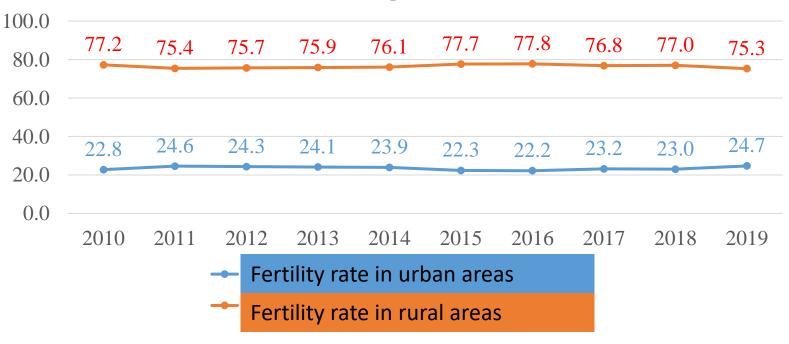
Shares of urban and rural population 1989-2020







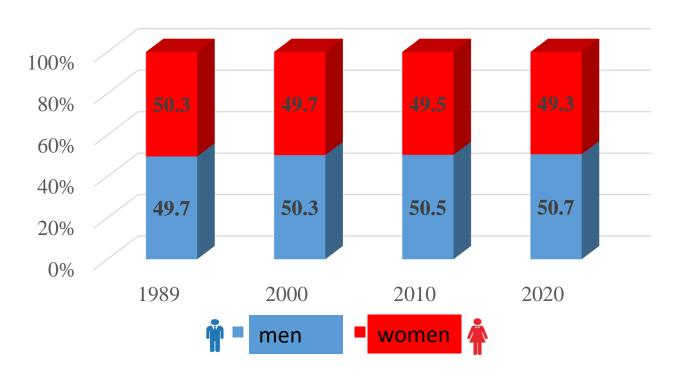
Fertility in urban and rural settlements 2010-2019 according to current statistics







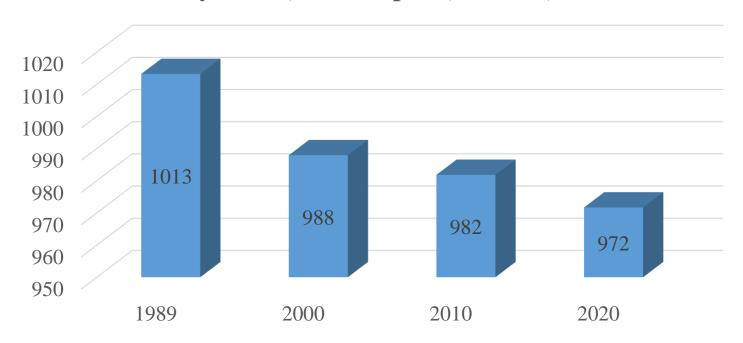
Share of men and women 1989-2020







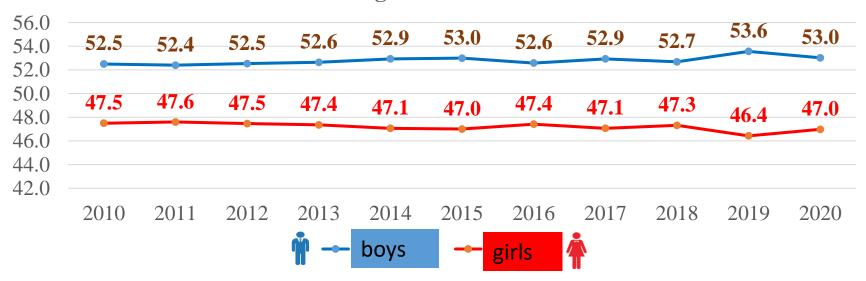
Sex ratio dynamics, women per 1,000 men, 1989-2020







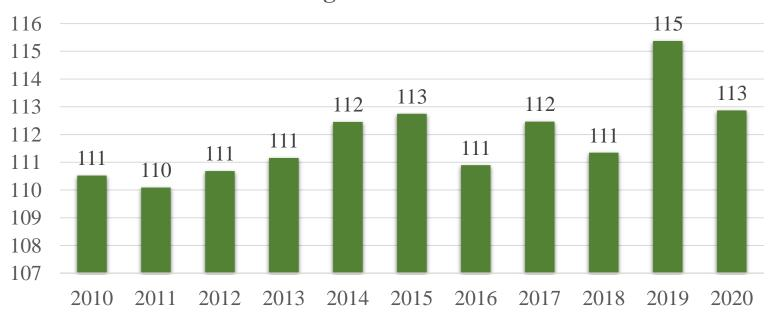
Births, by sex, 2010-2020 according to current statistics







Number of boys per 100 girls at birth, 2010-2020 according to current statistics





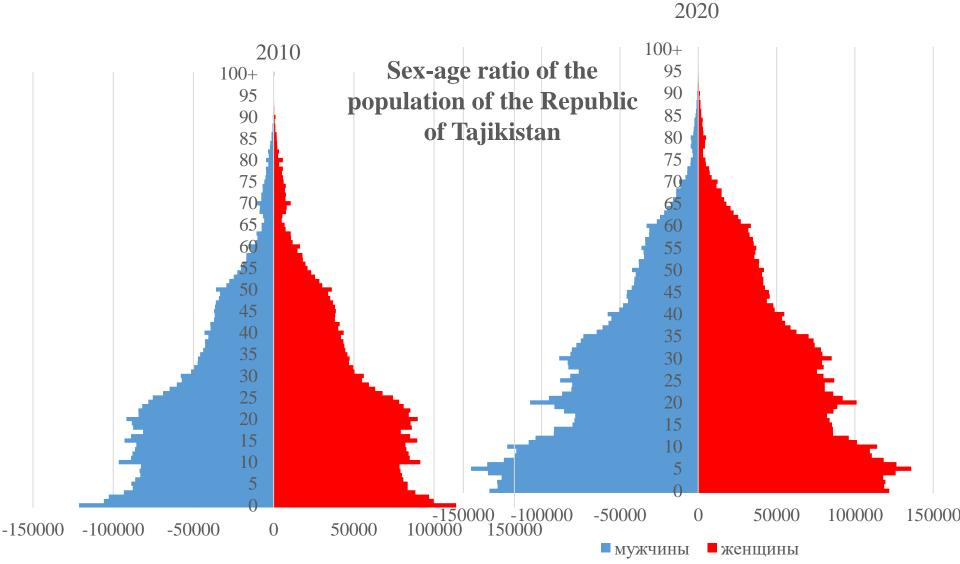


Population of the Republic of Tajikistan by gender, age and marital status (Volume II), available data:

- Distribution of the resident population of the country and of the regions by gender and age
- Distribution of the urban population of the Republic of Tajikistan by age groups
- Distribution of the rural population of the Republic of Tajikistan by age groups
- Number of men and women in regions, cities and districts of the Republic of Tajikistan according to the 2020 population and housing census and their ratio
- Distribution of the population of the country and regions by marital status
- Distribution of the population aged 15 years and older by marital status in the country and in the regions (per 1,000 people of the corresponding sex and age)







■ мужчины
■ женщины





Age composition of the population of the Republic of Tajikistan, 1989-2020



Fertility

(current data): in 1989 - 38.8 per 1,000; TFR 5.1) in 2000 - 27.0 per 1,000; TFR 3.493 in 2019 - 25.4 per 1,000; TFR 2.88

Mortality

(current data):

in 1989 - 6.5 per 1,000

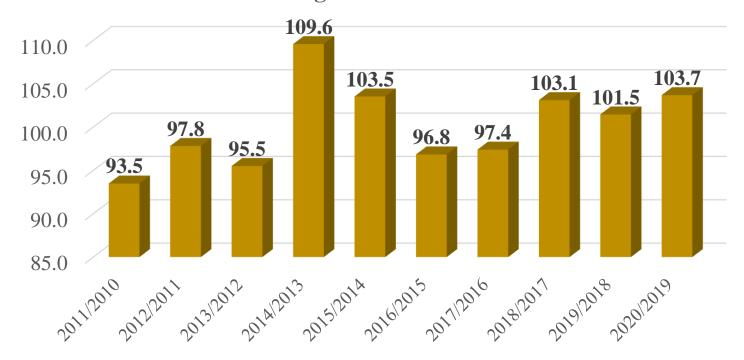
in 2000 - 4.7 per 1,000

in 2019 - 3.6 per 1,000





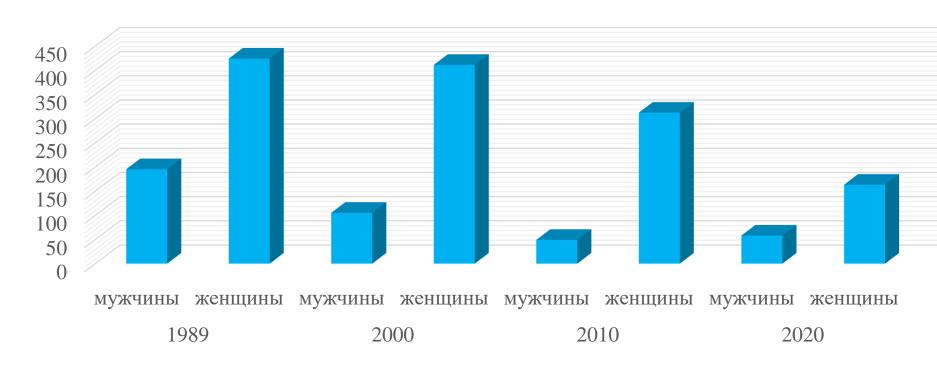
Fertility rate compared to previous year (2011-2020), according to current statistics







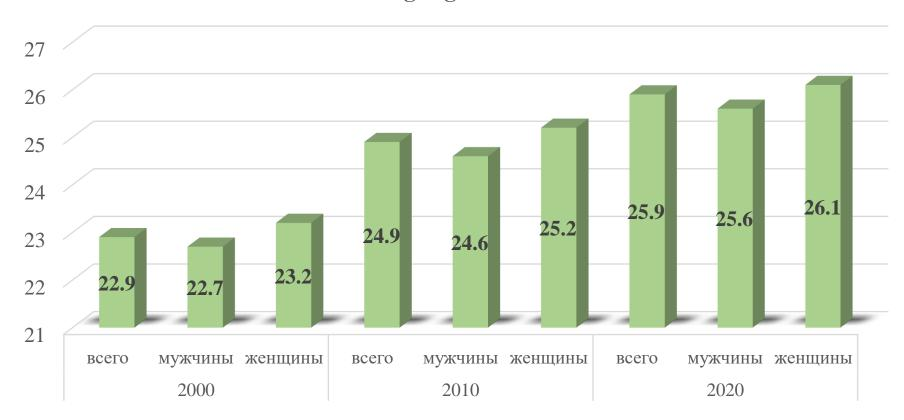
Population of the Republic of Tajikistan aged 100+ years 1989-2020







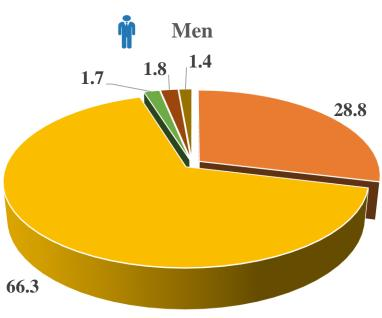
Average age 2000-2020





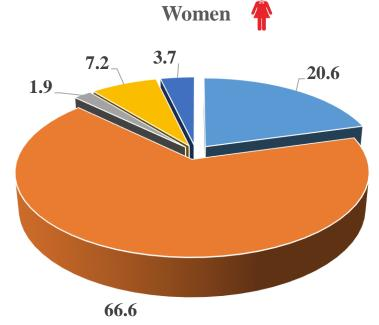


Men and women, marital status



- Никогда не состоявшие в браке
- Состоящие в незарегистрированном браке
- Разведенные, разошедшиеся

- Состоящие в браке, зарегистрированном в ЗАГСе
- Вдовые



- Никогда не состоявшие в браке
- Состоящие в незарегистрированном браке
- Разведенные, разошедшиеся

- Состоящие в браке, зарегистрированном в ЗАГСе
- Вдовые





Ethnic composition, languages spoken, and nationality of the population of the Republic of Tajikistan (Volume III), available data:

- Ethnic composition of the population of the Republic of Tajikistan
- Distribution of the population by sex, ethnicity and native language
- Distribution of the population by sex, ethnicity and other languages people are fluent in
- Different ethnicities by sex and age groups
- Different ethnicities aged 15 years and older by marital status, sex and age
- Different ethnicities aged 10 years and older by age and education attainment





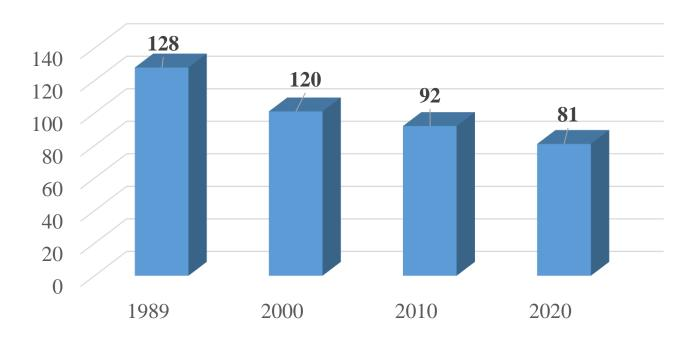
Ethnic composition, languages spoken, and nationality of the population of the Republic of Tajikistan (Volume III), available data:

- Different ethnicities by livelihoods
- Resident population of the Republic of Tajikistan by country of nationality and age
- Foreign citizens and stateless persons permanently residing in the Republic of Tajikistan, by ethnicity and country of nationality





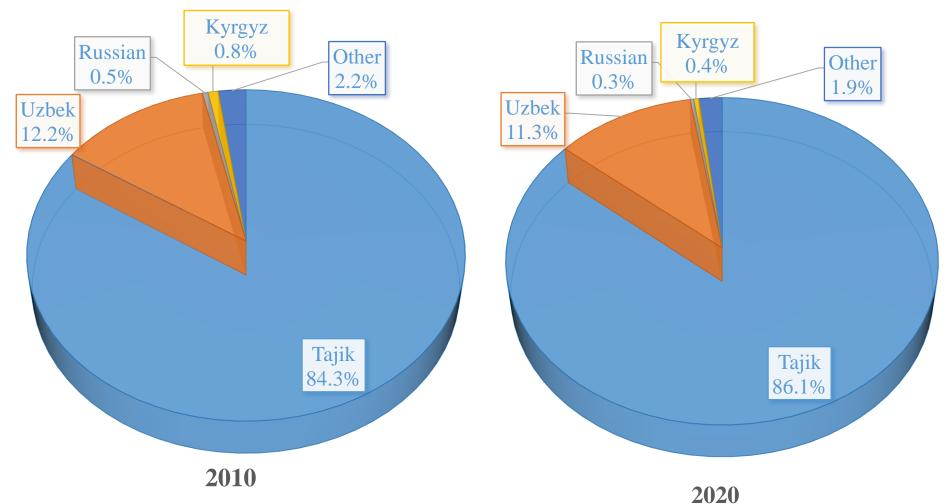
Number of ethnicities in the Republic of Tajikistan 1989-2020







Ethnic composition of the population of the Republic of Tajikistan, 2010-2020







Educational attainment of the population of the Republic of Tajikistan (Volume IV), available data:

- Education of the population of the Republic of Tajikistan
- Literacy level of the population aged 10 years and older in the Republic of Tajikistan
- Distribution of the population aged 10 years and older by education and sex in the Republic of Tajikistan (region, cities and districts)
- Distribution of employed population by education and sex in the Republic of Tajikistan (region, cities and districts)





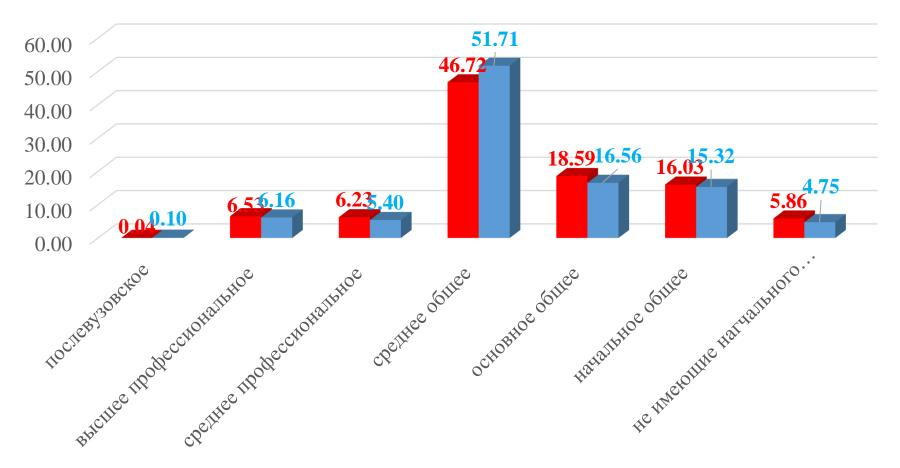
Educational attainment of the population of the Republic of Tajikistan (Volume IV), available data:

- Distribution of the population aged 6-60 years studying at educational establishments in the Republic of Tajikistan (region, cities and districts)
- Distribution of the population aged 6-60 years studying at educational establishments in the Republic of Tajikistan, by age (region, cities and districts)
- Distribution of the employed population aged 6-60 years studying at educational establishments in the Republic of Tajikistan (region, cities and districts)





Educational attainment of the population of the Republic of Tajikistan in 2010-2020







Literacy level of the population aged 10 years and older in the Republic of Tajikistan

	Total	Inclu	ding:
		men	women
Total population aged			
10 years and older,			
thousand	7,164.2	3,610.6	3,553.6
Number of illiterate			
persons aged 10 years			
and older, thousand	14.0	6.4	7.6
literate, %	99.80	99.82	99.79
illiterate, %	0.20	0.18	0.21





Number and composition of households of the Republic of Tajikistan (Volume V), available data:

- Number and size of households in the Republic of Tajikistan and its regions
- Distribution of households by type and size in the country and its regions
- Distribution of households in the Republic of Tajikistan and its regions, by number of employed household members and number of dependants
- Population of different types of households in the Republic of Tajikistan and its regions, by sex and age
- Private households by number of unemployed and number of children under 18 years





Number of households in the Republic of Tajikistan, 2010-2020

	2010	2020
Total, households, thousand	1,197.2	1,578.6
Urban, thousand	386.7	507.5
Rural, thousand	810.5	1,071.1
Urban, %	32.3	32.1
Rural, %	67.7	67.9





Average household size in the Republic of Tajikistan, 2010-2020

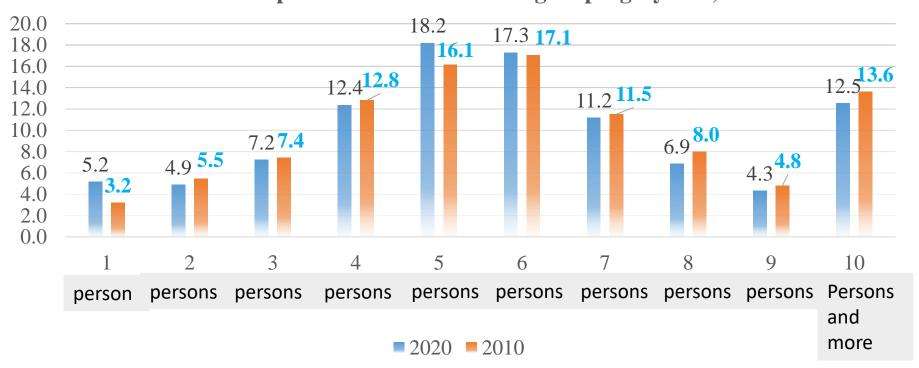
	2010	2020
Total	6.3	6.1
urban	5.1	5.0
rural	6.8	6.6







Number of private households and grouping by size, 2010-2020







Dissemination of Population and Housing Census data on the internet

Dissemination of Census results on the website of the Statistical Agency (https://stat.tj/)

Electronic versions of the 2010 Population and Housing Census volumes were available on the Statistical Agency website.

Data from 2020 Population and Housing Census will be available on the SA website.

Order by Director of the Statistical Agency to post data from all sectors on the new website of the SA, including the Population Census data.

It is planned to post analytical census data in tabular form (various indicators) on the SA website

Thank you for your attention