

12 – 14 June 2023 UNECE Expert Meeting on Statistical Data Collection

Evaluating computer-assisted questionnaire usability: the case of Permanent Census of Population and Housing

Barbara Lorè, Sabrina Barcherini, Katia Bontempi, Manuela Bussola, Simona Rosati Istat | Directorate for Data Collection

The case study: the Permanent census of population and housing

SAMPLE

Since 2018 the Census no longer involves all the Italian households, but only a sample every year: about 1,400,000 resident households in 2,800 Italian municipalities

DATA COLLECTION DESIGN

A sequential mixed-mode data collection design, starting with CAWI and including CAPI after a month. CAWI remains available until the end

CA QUESTIONNAIRE

The questionnaire consists of:

- the list of the household members
- individual forms to collect information on each member
- a familiar section to collect the characteristics of the dwelling





2503 Heads of the Municipal Census Offices (HMCO) reported at least one difficulty on questionnaire usability from fieldwork staff (88.9%) and from households (79.5%)

Almost 40% of the difficulties were related to the final submission of the questionnaire, and around 10% were about the transition from one part to another

41.1 38.1 9.7 Final submission Transition from one part to another

HMCO feedback (% value)

Difficulties from fieldwork staff
 Difficulties from households



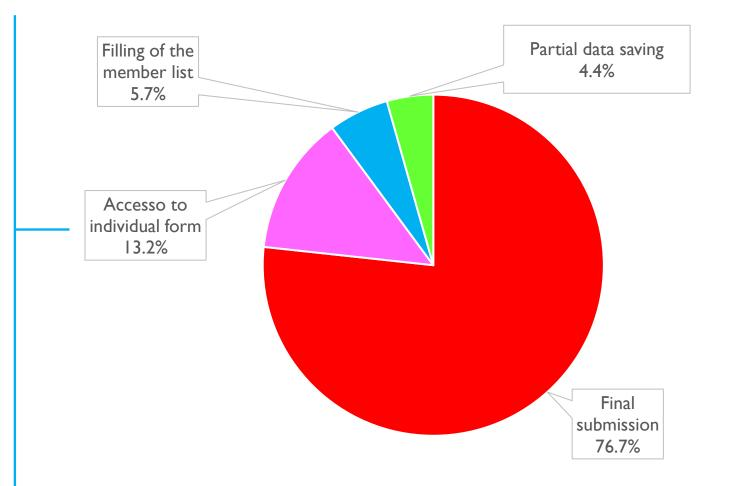
Help Desk Tickets (year 2019)

2,276 out of approximately48,000 tickets, were about thefunctionality and usability of the CAquestionnaire:

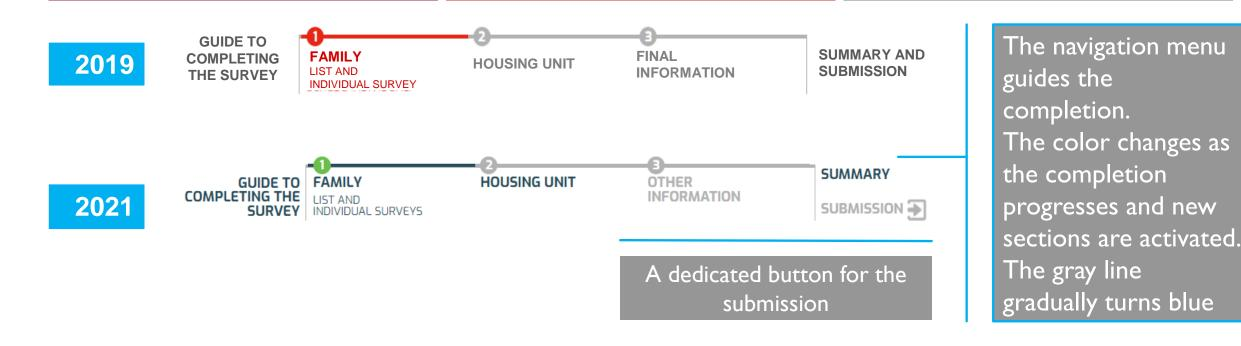
3/4 were about the final submission

I/4 concerned other issues:

- o access to individual forms
- filling in the members list
- partial data saving



Usability improvements: simplified questionnaire navigation







Usability improvements: guided completion (final submission)





Usability improvements: guided completion (access to individual forms)

2019	FAMIGLIA - LISTA DEI COMPONENTI Romeo Rossi RSSRM039B14L736D	Persona di riferimento della famiglia	Non è più in famiglia perche: (*) Trasferito (*) Stesso comune (*) Altro comune (*) Estero (*) Non so (*) Deceduto	CONFERMA	MODIFICA	
	Nome Cognome Codice Fiscale	Persona di riferimento della famiglia		CONFERMA	MODIFICA	
		1				

2021 Family Is no longer in the family because ROMEO ROSSI reference Relocated person RSSRM040B14L736W Deceased Family Is no longer in the family because PAOLO ROSSI reference X Relocated in the same municipality person RSSPLA69L12L736H Deceased CONFIRM LIST FAMILY - INDIVIDUAL OUESTIONNAIRES INDIVIDUAL SURVEY OF $\mathbf{\bullet}$ FILL IN ROMEO ROSSI

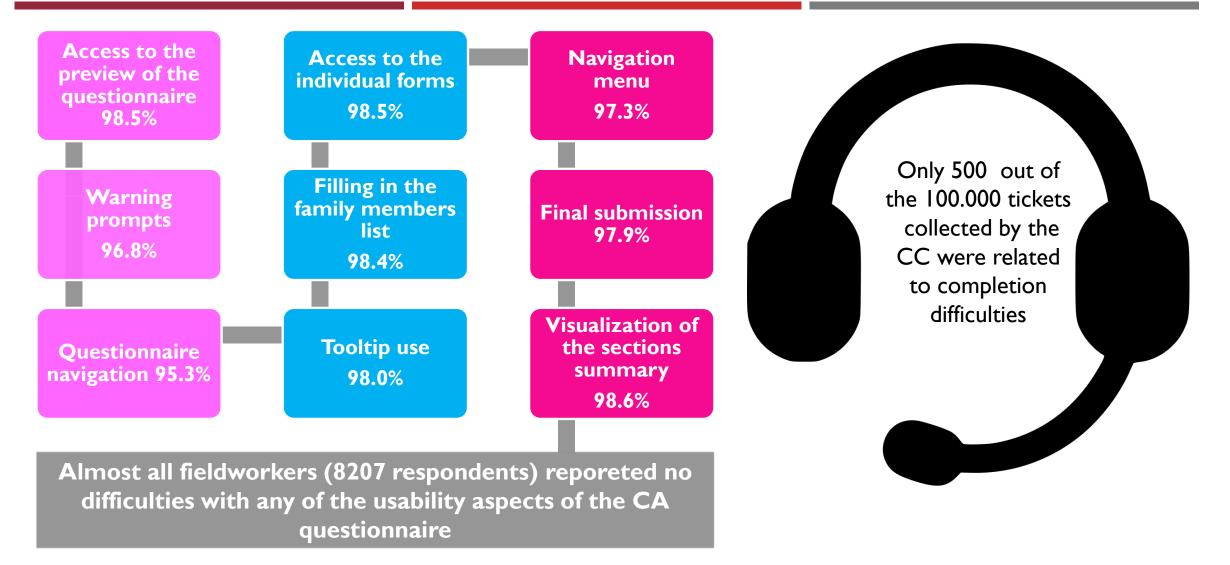
Simplified access to the individual forms

Simplified operations to add or delete family members forms

Less buttons and more intuitive labels



Fieldwork staff debriefing and help desk tickets analysys (year 2021)





Respondent feedback questionnaire (years 2019, 2021)

Main results 2019 vs 2021



The percentage of households responding in **CAWI** has increased from 51.4 % in 2019 to 53.1% in 2021

from 44.5% to 45.7% if elderly



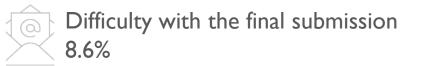
The percentage of households in which the **reference person** or another person belonging to the household completes the questionnaire **has increased** from 86.9% in 2019 to 87.7% in 2021

from 57.9% to 60.5% if elderly

The percentage of **households not needing any help at all** (not from friends or relatives, not from help desk, not from Municipal Census Offices, etc.) **has risen** from 78.2% in 2019 to 79.9% in 2021

from 50.0% to 52.0% if elderly

Difficulties reported in 2021



Difficulty with the navigation 21.7%

Difficulty with some of the questions 24.4%



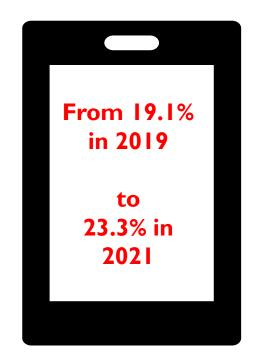
Difficulty to access the questionnaire 42.1%



In the future...

Questionnaire redesign for smartphone completion

Usability testing - mouse tracking





Thanks for listening!

BARBARA LORÈ | lore@istat.it

SABRINA BARCHERINI | <u>barcheri@istat.it</u>

KATIA BONTEMPI | katia.bontempi@istat.it

MANUELA BUSSOLA | <u>bussola@istat.it</u>

SIMONA ROSATI | srosati@istat.it

