

UNECE Expert Meeting on Statistical Data Collection

June 12th - June 14th, 2023

Chi Wai Yeung and Ziwei Tang, Statistics Canada



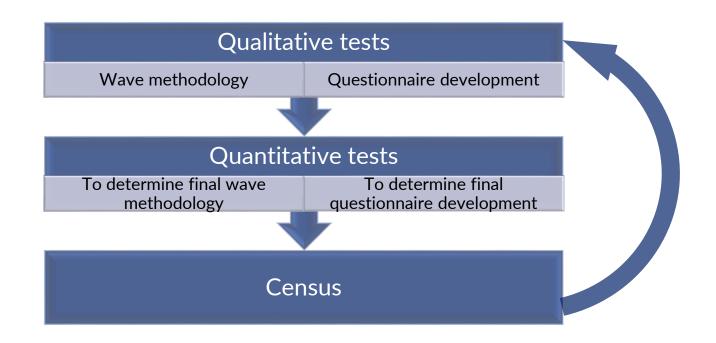




Delivering insight through data for a better Canada

Background

- The Canadian Census of Population is conducted every five years (the most recent collection: summer of 2021)
- Has a tradition of using the scientific approach to make continuous improvements



^{*}The content of this presentation represents the position of the authors and may not necessarily represent that of Statistics Canada



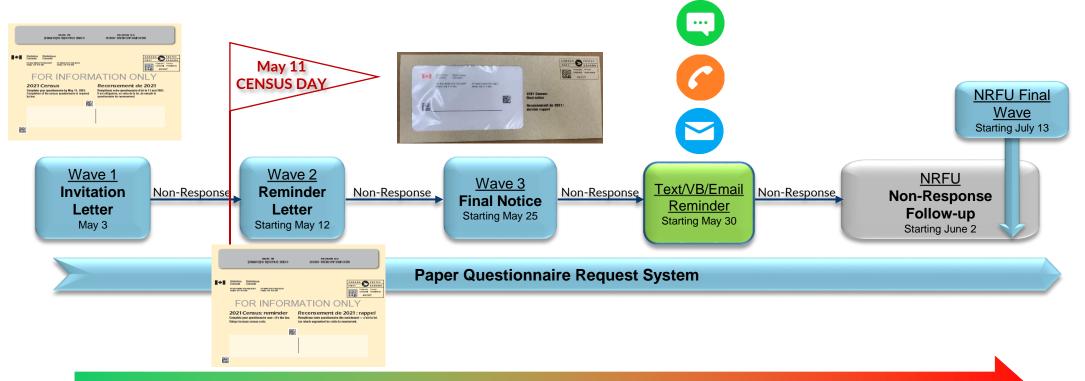


2021 Census Wave Methodology

Mail-out:

- 90% of Canadian dwellings
- Census materials mailed directly to dwellings using the postal system

- Consists of a series of well-timed contacts with non-responding households to prompt response



Increased focus on mandatory nature of the Census and consequences of not responding



Qualitative Tests

- one-on-one cognitive interviews with participants
 - > on wave methodology and questionnaire development
 - > to assess the effectiveness of the wave reminders, questionnaire content changes, and other possible improvements for future Censuses
 - > to narrow down the options to test for the quantitative phase
- The participants were selected intelligently to ensure that diverse sociodemographic profiles are represented
- Valuable feedback from participants helped in determining what should be tested quantitatively




Quantitative Tests

- Large scale probabilistic sample (sample size ~135K dwellings in 2019)
- Representative for mail-out in all provinces
- Experimental design with panels (control vs. treatment) to test
 - Wave methodology
 - Questionnaire development
- Weights and bootstrap weights for valid statistical inference
 - -To suggest final wave methodology and questionnaire for the Census



Quantitative Test in 2019 (Wave 3)



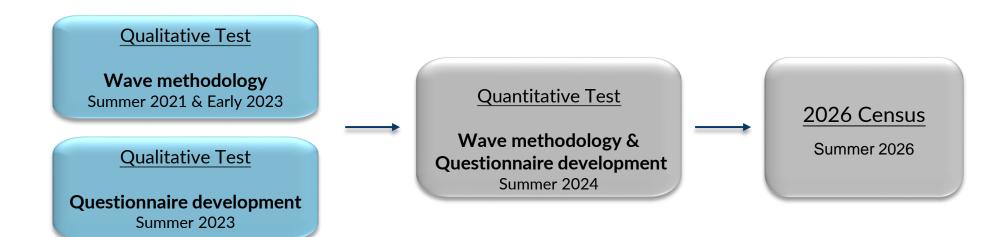
The 2021 Census

- Successful during pandemic
 - High response, self-response, EQ rates

| Census Year | Response Rates (Global) | Self-Response Rates | EQ Rates |
|-------------|----------------------------|------------------------|----------|
| 2021 | 98.0% | 88.1% | 84.1% |
| 2016 | 98.4% | 88.8% | 68.3% |



Strategy Preparing the 2026 Census



Conclusion

- Scientific approach
- Leverage respondents' feedbacks
 - Multiple phases
 - Multiple purpose
- Iterative process



Thank you! / Merci!

chiwai.yeung@canada.ca
ziwei.tang@canada.ca