

ad-hoc group on the revision of statistics on removals:

**Questionnaire on Wood Removals Statistics** 









44th session of the joint FAO/UNECE Working Party on Forest Statistics, Economics and Management

31. 05. - 02. 06. 2023, Geneva, Switzerland

**Questionnaire on Wood Removals Statistics** 

Aim

FOREST

- Questionnaire structure
- Main results





- To improve the quality and comparability of removals statistics internationally, including data collected through the JFSQ.
- Within that scope was created a questionnaire on removals, and the representatives of UNECE member States were requested to submit a reply.
- EUROSTAT also took an active role in circulating the removals questionnaire amongst JFSQ correspondents and contributors.



## Questionnaire structure:

Respondent (Q1-3)

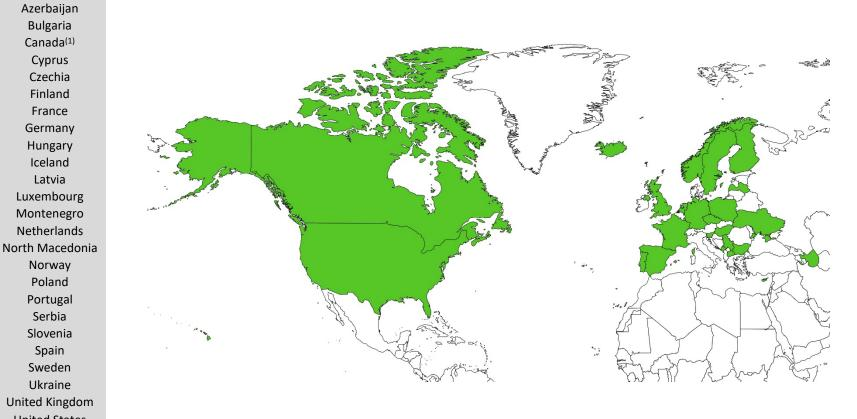
FORESTS

- Definitions (Q4-7).
- Removals x Fellings (Q8-10).
- Removals specification (Q11-19)
- Forest owner (Q20-25)
- NFI (Q26-28)
- Stakeholders (Q29-33)
- Final section (Q34)



Main results

Number of replies



United States Total: 25 (45% of UN ECE Member States

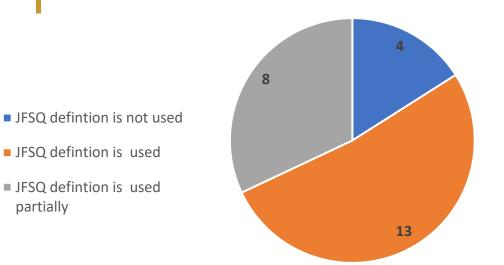
(1) "This survey was completed from a national perspective. Canada obtains its removals information from its provinces and territories who complete a more direct data collection process from industry, mills, and many other sources. To date, we have not collected this level of detail with the provinces and territories so we do not know if data is available or not at these levels."



5

#### Main results: DEFINITIONS (Q4-6)

What national definition do you use for reported removals? (Q4)



#### Removals in JFSQ:

partially

FORESTS

The volume of all trees, living or dead, that are felled and removed from the forest, other wooded land or other felling sites. It includes unsold roundwood stored at the forest roadside. It includes natural losses that are recovered (i.e. harvested), removals during the year of wood felled during an earlier period, removals of non-stem wood such as stumps and branches (where these are harvested) and removal of trees killed or damaged by natural causes (i.e. natural losses), e.g. fire, windblown, insects and diseases. Please note that this includes removals from all sources within the country including public, private, and informal sources. It excludes bark and other non-woody biomass and any wood that is not removed, e.g. stumps, branches and tree tops (where these are not harvested) and felling residues (harvesting waste). It is reported in cubic metres solid volume underbark (i.e. excluding bark).



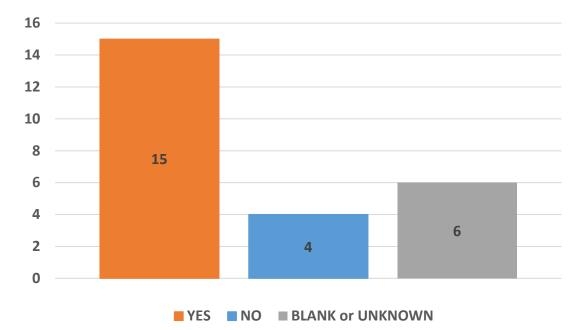
#### What national definition do you use for reported removals? (Q6)

Unity	Total
m <sup>3</sup>	9
m <sup>3</sup> o.b.	5
m <sup>3</sup> u.b.	5
m3 o.b.; tonnes	1
board feet (International 1/4inch and scribner), cubic feet, green tons, pieces (poles, posts)	1
m <sup>3</sup> - non-coniferous o.b., coniferous - u.b.	1
m³; tonnes	1
no information	2
Total	25

FOREST

Main results: DEFINITIONS (Q7)

Is wood from **other wooded land or other felling sites** included in the reported total wood removals?



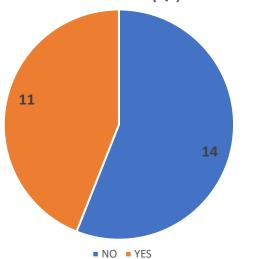
Wood outside forests included



#### FORESTS

#### Main results: REMOVALS x FELLINGS

### Do you distinguish wood removals and fellings on national level? (Q8)



#### What is the latest available removals/fellings ration in your country?

(Q10)

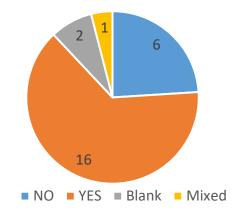
Bulgaria	83,9 % (2021)
Czechia	89 % (period 2011-2020)
Germany	93,2 % (2021)
Latvia	97,6 % (2021)
Portugal	Fellings corresponds to removals plus 17 % in coniferous and 4 % in broadleaves
Novenia	91,2 % (2021 - JFSQ removals under bark) 93,6 % (2021 - national "slovenian net" reporting)
Sweden	95,50%



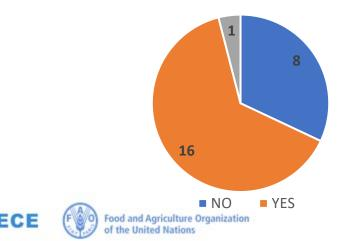
#### FORESTS

#### Main results: REMOVALS SPECIFICATION

Do you assess removals by ownership categories? (Q12)



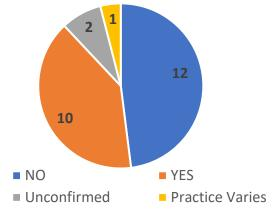
Do you assess removals by tree species? (Q14)



Do you assess removals by tree species group (coniferous x non-coniferous)? (Q13)

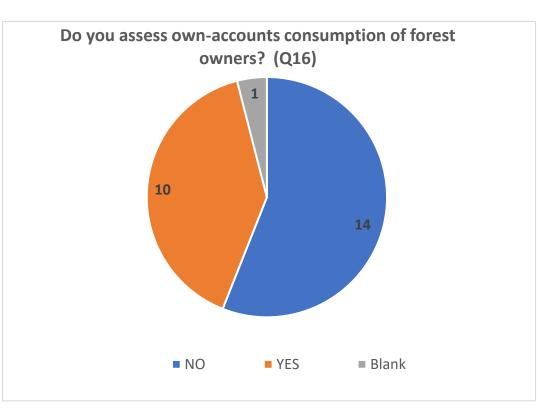


Do you use minimum diameter, minimum top diameter or minimum top-branch diameter? (Q15)





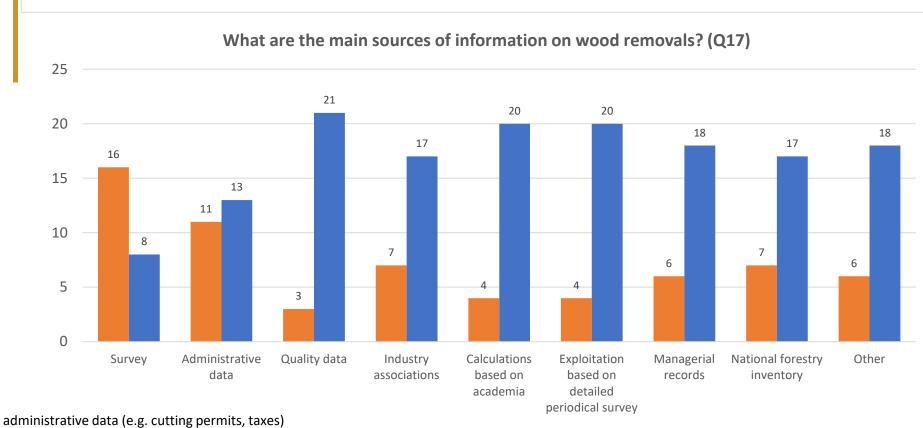
#### Main results: REMOVALS SPECIFICATION





## FORESTS

#### Main results: REMOVALS SPECIFICATION



YES NO

quality data (e.g. newspapers, newsletters)

**UNECE** Food and Agriculture Organization of the United Nations

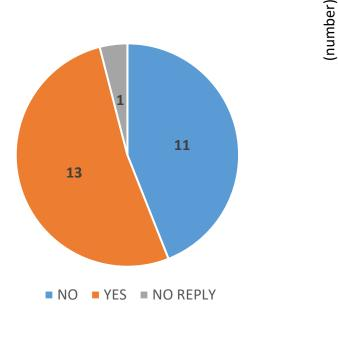
## **ECE/FAO Team of Specialists on Forest Products and Wood Energy Statistics** FOREST Main results: SOURCES OF INFORMATION Statistical survey among forest owners National Forest Inventory Do you use a National forest inventory (NFI) for Do you use a statistical survey among forest owners? wood removals reporting? (Q 26) (Q20) 5 4 21 20 ■ NO ■ YES ■ NO ■ YES



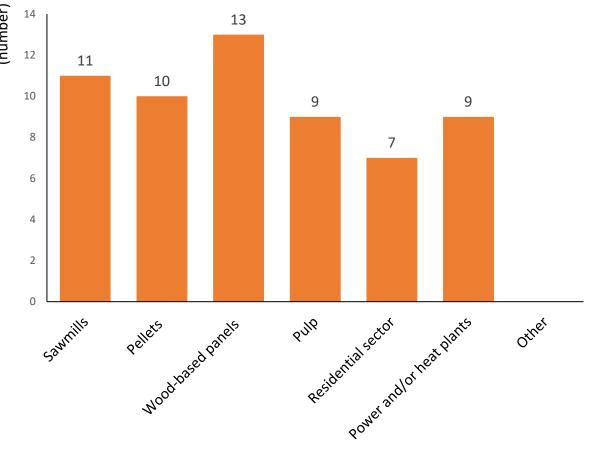
#### Main results: SOURCES OF INFORMATION

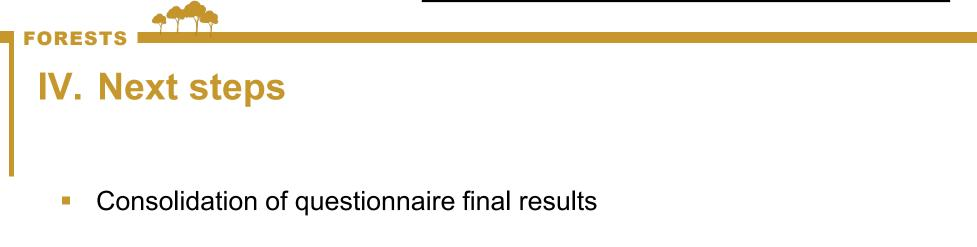
FORESTS

Do you use a survey among timber processing stakeholders or their associations? (Q29)



Food and Agriculture Organization of the United Nations











## Thank you!













#### Contacts

<u>Team of Specialists on Forest Products and Wood Energy Statistics:</u> Team Leader: Francisco Alguilar (<u>francisco.aguilar@slu.se</u>) Secretary: Daniel Griswold (<u>daniel.griswold@un.org</u>)

<u>ad-hoc group on the revision of statistics on removals:</u> Michal Synek (<u>Synek.Michal@uhul.cz</u>) Graça Louro (<u>graca.louro@icnf.pt</u>)



