Enhancing the Canadian Consumer Price Index



Challenges and lessons learned developing production processes for alternative data sources

Serge Goussev serge.goussev@statcan.gc.ca

Presented at the Meeting of the Group of Experts on Consumer Price Indices, 2023-06-08







Delivering insight through data for a better Canada

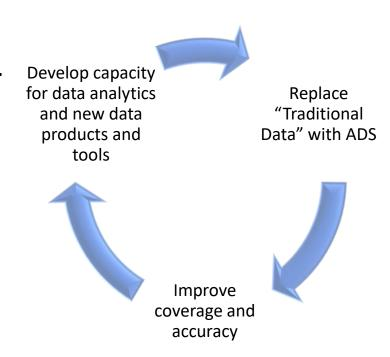


- ✓ Provide an update on Statistics Canada's enhancements of the CPI
- ✓ Share some challenges faced, and lessons learned from Statistics Canada's journey of adopting alternative data for the CPI
- ✓ Through the lens of business capabilities, discuss the data and application architecture we are in the process of developing to create a modern, modular, and scalable production processing platform





- Increasingly adopting alternative data sources (ADS) for a more accurate and relevant Canadian Consumer Price Index.
- Utilize Machine Learning (ML) and advanced price index methods to process near universe set of products consumed in Canada.
- Develop dynamic processing systems to be more adaptable, scalable and easier to use.
- Produce experimental series and alternative data products to support insight on price trends in Canada.





Enhancement steps



2018-2020

- Target impactful components to improve the accuracy and relevance of the CPI
- Focus on structured data, simpler methods
- •Trial complex methods and develop new skillsets

2020-21

- Focus on supporting Canadians during COVID through novel outputs, e.g.:
- Move to annual basket updates
- Average Prices Table
- Adjusted Price Index
- Continue development of systems and advanced methods
- •Begin planning for cloud

2021-2022

- Major investments into foundational data architecture on the cloud
- •Transition key production processes to new environment
- •Investment into Machine Learning Operations (MLOps) for efficiency and support future scale and build robustness and flexibility in ML adoption

2023+

- •Expand investments into data infrastructure, build application infrastructure to support scale and flexibility
- As Statistics Canada's Enterprise Architecture maturity expands, adopt processes and tools to support program and cloud maturity
- Gradually expand proportion of ADS in the CPI and develop advanced methods such as multilaterals



Canadä





Limitations and challenges faced during initial phases

Technical

- Scale of the data considerable (billions of rows, millions of unique products, dozens of terabytes). Acquisition leads to exponential increase of data volume
 - High processing capacity key
- Infrastructure and powerful compute resources needed to support production
- Infrastructure and software for R&D even more pronounced
 - Maintain experiment and provenance
 - Horizontal access to data stores
 - Minimization of copies for iterative processes
- Access to software and hardware for robust Data Science & Machine Learning stack
- Automation and orchestration tools

Organizational

- Investing and upskilling staff, increasing technical skills
- Change management as data scale and approaches require adoption of new processes and tools
- Coordination within the program and agency for effective use of data
- Data governance framework to ensure accessibility control





Principles of planned CPI architecture & how to mitigate these issues



Transparency in production and R&D processes

Focus on enabling the development of reproducible pipelines for production or R&D

Ability to register models and datasets (including appropriate use of metadata for discovery and interoperability)

Version control of code and orchestration pipelines



Horizontal access to the data for research, development, and analytics

'Break down the data silos' Provide analytical insight from all data sources



High processing capacity

Ability to process large data at scale, and scale down upon run completion



Adoption of appropriate tools, open standards, solutions

Access modern tools for R&D or production, especially critical for Data Science work



Security

Maintain access control for datasets throughout all environments and their entire lifecycle, not just at source

Auditability of access



Cost-effectiveness

Elastic processing capacity

Cost transparency



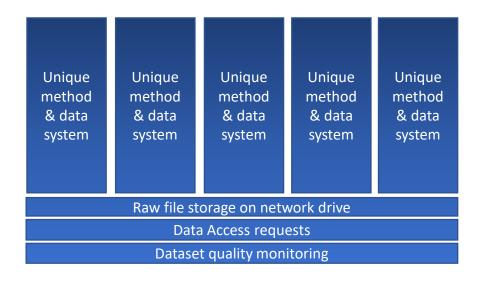






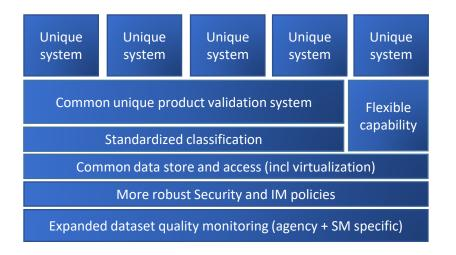
6

Paradigm shift: from on-premises to cloud processing



- Siloed monolithic systems (data + method specific)
- Duplicated processes
- Added complication slows down adoption and lowers transparency
- Need to reproduce what others have done





- Standardization where it makes sense
 - Standardization of common tasks for greater efficiency
- Flexible capabilities following a standard framework to support multiple outputs
- Enable adaptability to change through modularity
- Enable lighter and faster R&D

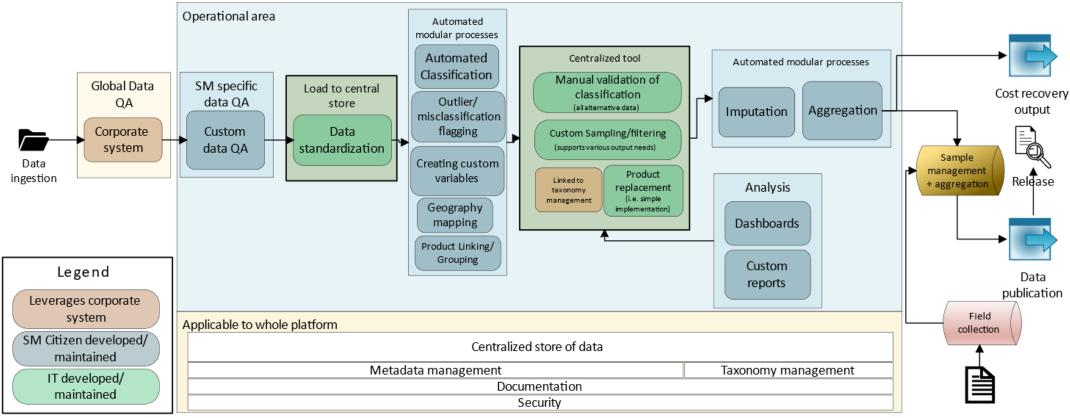


Standardized capabilities for price indices

Capability	Short summary
Dataset Quality Assurance prior to use	Each dataset received must be validated to make sure it can be used in production
Data standardization	Standardize diverse product information into standard prices and weights
Product Linking/Grouping	Related products need to be linked to align with product relaunch, or grouped when the granularity of data is lower than the homogeneity of a product
Creating new variables	To support imputation and quality adjustment methods, detect product attributes/variables
Imputation	Impute missing data, or perform more complex quality adjustment
Geography mapping	Location of each banner needs to be mapped to geography class
Automated Classification (and MLOps processes)	Assignment of category code that is utilized within the aggregation taxonomy of the CPI. For Machine Learning (ML) methods, MLOps processes need to be developed to support robust ML use in production
Outlier/misclassification flagging	Flag impactful and outlier records for manual validation (subsequent step)
Manual validation of classification	Validation that impactful records for quality control of price indices
Custom sampling/filtering	During production, only strata necessary for aggregation needs to be selected
Aggregation	Aggregate and calculate price statistics as per the taxonomy structure of the NSO
Analysis	Conduct analysis to understand and explain reason for price movements seen



Designing agility through the lens of standard capabilities Capabilities for CPI production, focus on alternative data

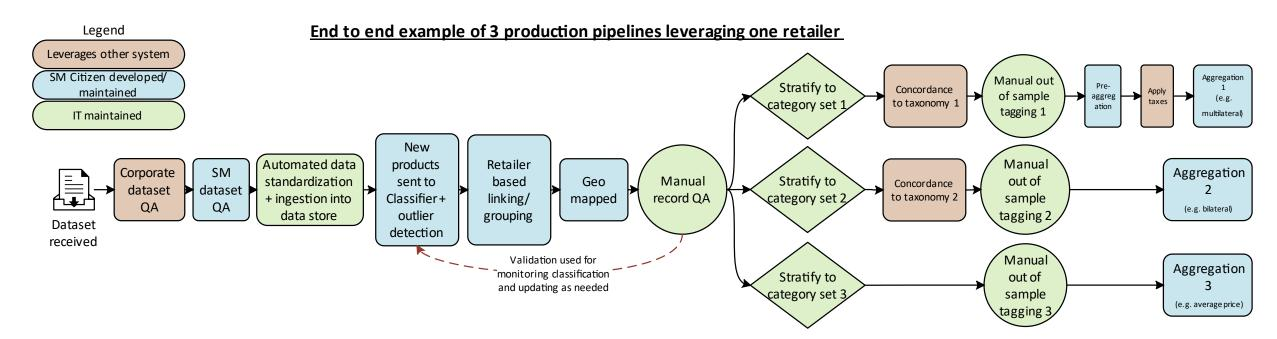


Key takeaways:

- Alternative data requires a separate pipeline from traditional field collection
- A balance can be struck between IT and citizen development the 'rate of change' concept important in determining which capabilities can be designed by citizen developers (programs that change frequently, from monthly to every several years). Stable long-term systems and the foundational architecture are appropriate to be built by IT (due to low likelihood of changing the whole system and considerable complexity)



Example pipeline

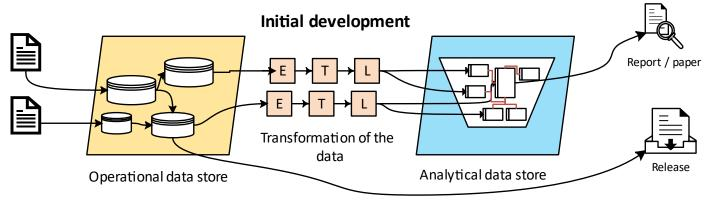


Key takeaways:

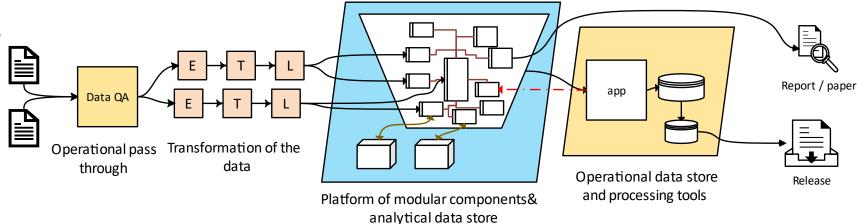
- Not all capabilities needed all at once each retailer will need a different set of production pipelines to produce several outputs.
- Development of capabilities in a modular way allows interchangeability as methods need to evolve or to incorporate improvement in technology or tools
- Transparent development enables trust and partnership between statistical programs in the agency, allowing robust integration of one data source for multiple statistical outputs

Connecting capabilities to data and application architecture

- Isolated analytical platform proved cumbersome and inefficient
- Planning foundational steps: build a platform with robust data layer, and enable modular development of citizen development. Platform should:
 - Enable reproducible production pipelines
 - Support iterative R&D through cloud SaaS tools (dataset registry, version control, orchestration, metadata standards, etc)
 - Enable development that follows blueprints or best practices (composed within the NSO or program) to enable robust development and maintain maturity and discipline



Current plans: Flexible platform to enable modular development







Key part of the Agency

Statistics Canada is continuing to rapidly develop the agency's IT maturity, with major investments aligned with a Target Enterprise Architecture and building on Data Mesh principles.

The CPI program, as a pivotal domain with the multi-domain agency ecosystem, both supporting other statistical programs and benefiting as others mature.



Get support to develop modular platform and data architecture to achieve program needs



Contribute back to make StatCan data discoverable



Partner to build enhanced security processes: greater collaboration while maintaining privacy



Partner to
develop bring in
virtualization various
to minimize analytical
data copies tools to
support staff
to do their
work
effectively



Build monitoring and risk management solutions



Maintain computing capacity without sacrificing cost





Lessons learned and continued development

Benefits from a paradigm of "a platform of modular components"

- Data architecture the foundation of a robust platform for multiple use
- Modularity of components enables reuse and interchangeability
- Facilitates coordination within the program and other programs (in alignment with agency architecture)

Standardize components with a holistic picture in mind

- Standardization and balance between low rate of change capabilities with IT, citizen development for high rate of change capabilities
- Compliance with a robust architecture direction builds maturity and accelerates enhancements to the program. Lower levels of coordination builds technical debt and decelerates innovation
- Centralization of common resources, such as for data validation or annotation, accelerates R&D
- Classification to low level, concordance to higher level taxonomies allows us to standardize better and enhance analytic capacity
- Management of the whole data lifecycle facilitated with a standardized approach

Enabling citizen development for R&D and production provenance

- Adoption of open standards and solutions builds robust and reproducible production processes and build provenance in the whole platform
- Code version control, experiment tracking, orchestration pipelines, deployment processes

Analytics approached holistically provides data driven insights to explain movements

Change management and production processes necessary alongside infrastructure development

Discoverability of datasets and methods

- Minimize copies and modification
- Adoption of proper metadata and dataset registry

13







Recent enhancements

- Statistics Canada has developed a rich set of tools and resources to help Canadians learn more about inflation and the CPI
 - CPI Portal, data visualization tools, personal inflation calculator
- Statistics Canada continues to enhance the CPI program through the ongoing introduction of alternative data sources which better reflect the prices Canadians are paying for the goods and services they consume and in systems, processes and tools to continually enhance the datasets used to calculate the CPI
 - Roughly 50% of the prices used to calculate the CPI come from alternative data sources, including retailer transaction data from the point of sale or scanner data, web scraping, application programming interface, and administrative data. The remaining 50% of prices are primarily collected online.
- Other recent CPI enhancements:
 - Annual CPI Basket Updates
 - Adjusted Price index to account for shifting consumer spending patterns
 - Expansion of the monthly average retailer prices (18-10-0245-01)
 - Measuring price change for used vehicles in the Canadian Consumer Price Index
 - Measuring the price of digital computing equipment and devices in the Consumer Price Index
 - And many more!






Thank You!

Questions, feedback, ideas?

serge.goussev@statcan.gc.ca





15