

Transactions of Ukrainian refugees in BOP of the Republic of Moldova

Angela Gherman –Cernei Head of Division Anastasia Sivoconi Head of Unit International Accounts Statistics Division National Bank of Moldova

Meeting of the United Nations Economic Commission for Europe (UNECE) Group of Experts on National Accounts, 25-27 of April 2023



I. Ukraine Refugee Crisis – worldwide overview

The escalation of the international armed conflict in Ukraine in late February 2022 forced people to leave their homes seeking protection and assistance, which caused the largest refugee crisis in Europe since the Second World War and its aftermath.

Over 8,2 million refugees from Ukraine have been recorded across Europe as of 04/04/2023, while a significant share of the population have been displaced within the country.

Over 5,0 million refugees have been registered for Temporary Protection* or similar national protection schemes in Europe as of 04/04/2023. (60%)ы

* May include multiple registrations of the same individual in two or more EU+ countries; incomplete registrations, including refugees who have move beyond Europe.

Source – UNHCR data portal





Refugees from Ukraine recorded





Czech Republic 0,50 mill.

Romania

0,11

Ξ

Countries featured in the Refugee Response Plan

Country	Data Date	Refugees from Ukraine registered for Temporary Protection or similar national protection schemes	Refugees from Ukraine recorded in country	Border crossings from Ukraine*	Border crossings to Ukraine**
Slovakia	02.04.2023	113.253	113.253	1.281.690	1.015.740
Romania	02.04.2023	125.316	107.706	2.185.338	1.791.599
Republic of Moldova	03.04.2023	Not applicable	106.634	798.223	427.178
Poland	03.04.2023	1.581.148	1.581.148	10.606.537	8.388.808
Lithuania	31.03.2023	76.309	76.309	Not applicable	Not applicable
Latvia	03.04.2023	46.976	32.488	Data not available	Data not available
Hungary	03.04.2023	34.248	34.248	2.448.937	Data not available
Estonia	03.04.2023	44.588	68.930	Data not available	Data not available
Czech Republic	02.04.2023	504.107	504.352	Not applicable	Not applicable
Bulgaria	04.04.2023	155.883	48.974	Not applicable	Not applicable
		2.681.828	2.674.042	17.320.725	



Source – UNHCR data portal


Refugees from Ukraine recorded by country

Other countries neighbouring Ukraine

Country	Data Date	Refugees from Ukraine registered for Temporary Protection or similar national protection schemes	Refugees from Ukraine recorded in country	Border crossings from Ukraine*	Border crossings to Ukraine**	
Belarus	28.03.2023	Not applicable	22.168	16.705	Data not available	
Russian Federation	03.10.2022	Not applicable	2.852.395	2.852.395	Data not available	
Total		Not applicable	2.874.563	2.869.100	Data not available	

"Statistics are compiled mainly from data provided by authorities. For statistical purposes, UNHCR uses the term refugees generically, referring to all refugees having left Ukraine due to the international armed conflict. While every effort has been made to ensure that all statistical information is verified, figures represent an estimate, and potential further movements cannot be factored for the time being for all countries"

Source – UNHCR data portal




Refugees recorded in other European countries

	Germany 1,06 mill.
	United Kingdom 0,20 mill.
	Italy 0,17 mill.
	Spain 0,17 mill.
	France 0,12 mill.
Source – UNHCR₄data	in portchi rea, sustragerea, alter

Other European countries

Country Data Date		Refugees from Ukraine registered for Temporary Protection or similar national protection schemes	Refugees from Ukraine recorded in country	
Albania	23.03.2023	28	2.758	
Armenia	28.03.2023	Not applicable	553	
Austria	20.03.2023	94.984	94.984	
Azerbaijan	13.03.2023	Not applicable	5.031	
Belgium	03.04.2023	69.557	70.307	
Bosnia and Herzegovina	26.03.2023	Not applicable	168	
Croatia	20.03.2023	21.352	21.352	
Cyprus	12.03.2023	21.842	16.281	
Denmark	02.04.2023	39.338	41.419	
Finland	27.03.2023	52.790	47.067	
France	31.10.2022	118.994	118.994	
Georgia	31.01.2023	Not applicable	24.658	
Germany	25.03.2023	922.657	1.056.628	
Greece	06.12.2022	20.955	20.955	
Iceland	28.02.2023	2.674	2.674	
Ireland	19.03.2023	78.025	78.462	
Italy	17.03.2023	173.213	173.213	
Liechtenstein	18.01.2023	536	410	
Luxembourg	25.10.2022	6.756	6.756	
Malta	19.02.2023	1.744	1.744	
Montenegro	03.04.2023	8.298	31.770	
Netherlands	10.02.2023	89.730	89.730	
North Macedonia	03.04.2023	Not applicable	6.562	
Norway	03.04.2023	44.798	44.798	
Portugal	26.02.2023	58.242	58.242	
Serbia and Kosovo: S/RES/1244 (1999)	03.04.2023	1.286	3.096	
Slovenia	02.04.2023	8.990	9.222	
Spain	03.04.2023	172.682	172.682	
Sweden	30.03.2023	53.755	53.755	
Switzerland	31.03.2023	83.428	65.818	
Türkiye	26.01.2023	Not applicable	95.874	
United Kingdom	28.03.2023	198.700	198.700	
Total		2.345.354	2.614.663	



Number of refugees recorded in selected countries per 100 residents

Country	Population as of 1 January 2022*	Refugees from Ukraine recorded in country**	Number of refugees per 100 residents
1Estonia	1,331,796	-	
2Czech Republic	10,516,707		
3Poland	37,654,247		
4Republic of Moldova	2,603,813		
5Lithuania	2,805,998	76,309	
6 <mark>Slovakia</mark>	5,434,712	113,253	2.1
7Russian Federation***	146,447,424	2,852,395	
8Latvia	1,875,757	32,488	1.7
9Ireland	5,060,005	78,462	1.6
10 <mark>Germany</mark>	83,237,124	1,056,628	1.3
11Austria	8,978,929	94,984	1.1
12Switzerland	8,736,510	65,818	0.8
13 <mark>Bulgaria</mark>	6,838,937	48,974	0.7
14Romania	19,038,098	107,706	0.6
15 Netherlands	17,590,672	89,730	0.5
16Spain	47,432,805	172,682	0.4
17Hungary	9,689,010	34,248	0.4
18United Kingdom	67,026,292	198,700	
19Italy	59,983,122		
20Belarus	9,255,524		
21France	67,842,582		
22Turkiye	84,680,273	95,874	0.1

*Data sources: EUROSTAT, National Bureau of Statistics of the Republic of Moldova, Office for National Statistics of the UK, Federal State Statistics Service of the Russian Federation, National Statistical Committee of the *Republic of Belarus* **In accordance with the most recent data published by the UNHCR ***As of January 2023

Atenție! Se interzice deținerea, sustragerea, alterarea, multiplicarea, distrugerea sau folosirea acestui document fără a dispune de drept de acces autorizat.







II Overview of the Ukraine Refugee Situation in the Republic of Moldova



The Government of Moldova (Ministry of Finance, Ministry of Internal Affairs, Ministry of Labor and Social Protection, Ministry of Health, Ministry of Education and Research, Moldovan Border Police) as well as local authorities, UN agencies and INGO/NGOs partners consolidated efforts for the protection of refugees



Households and corporations from the private sector of the Republic of Moldova asume, at the first stage, initiative and a key role in responding to the refugee crisis and have provided substantial assistance in cash and in kind to Ukrainian families crossing the border




Refugees from Ukraine recorded in the Republic of Moldova as of 04/02/2023 accounted to 106.634 peoples



Border crossings to Moldova from Ukraine (since 24 February 2022) as of 04/03/2023 – 798.223



Border crossings to Ukraine (since 28 February 2022) as of 03/19/2023 – 427.178





Report Date 2023-04-10

Daily Trends

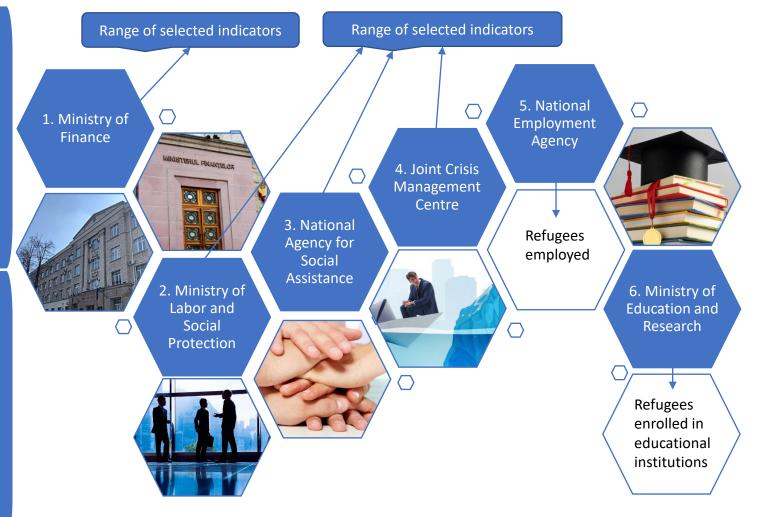


III Addressing the refugee crisis compilation challenges for BOP needs

The National Bank of Moldova has launched the first data collection and drafting reports procedures for refugees' expenditure compilation since the beginning of April 2022. The International Accounts Statistics Division (IASD) has elaborated properly designed refugee data collection forms and directly requested information from the following reporters:

National Bank of Moldova

> However, the direct data reporting from this administrative sources wasn't sustainable. For that reason has developed an estimation model of refugees' expenditure in Moldova, based on data collected from domestic and external publicly available data sources, indirect sources and on cautious compiler's judgment.



Data collection forms are available in attachments

Main data sources and information

The estimation model has been designed to collect data from various sources and is based on a number of assumptions.

Number of Ukrainian refugees arriving, departing and remaining in Moldova 2. General 1. United Inspectorate of **Nations High** UNHCR's cash assistance the Border Police Commissioner to refugees and Monthly budget execution of the Ministry for Refugees Moldovan families in the of Internal report on **crisis intervention** (UNHCR) data hosting country Affairs fund disbursement for refugee 3. Ministry of portal needs in the hosting country Monthly needs monitoring / Finance 5. Bureau of key figures factsheet: 4. National Monthly budget execution **Migration and** Average length of stay in the Agency for report on government reserve refugee accommodation Social Asylum of the 6. Commission fund disbursement for refugee Assistance Ministry of centters (RACs) for Emergency needs in the hosting country **Internal Affairs** Situations Reported RAC capacity Decisions on government reserve fund Number of applications for asylum 7. National disbursement in cash or in kind* to **Bureau of** Report on the activity of travel agencies and **Statistics** Ukraine for refugee assistance abroad tour-operators - Inbound tourism receipts Secondary income, DR. Number of refugee recorded within the *Humanitarian aid provided abroad to collective tourist reception establishments Ukraine primarily derives from customs with accommodation facilities declarations database. Average length of stay of non-residents within the collective tourist reception establishments Primary data sources on refugee key figures in the Republic of Moldova with accommodation facilities

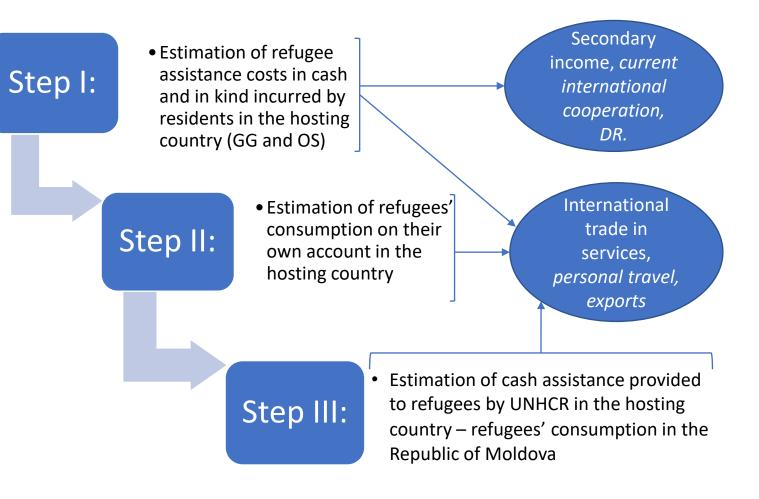
retrieved by the IASD for compilation of estimates

Overview of refugees related transactions

The model is based on a **combined** approach

1. 3 sources - to cover the refugees' expenditure:

- Resources granted by residents -Step I
- Own resources of refugees –Step II
- External donors Step III
- 2. for 3 categories of refugees:
- placed in the refugee accommodation centers (RACs) (3%)
- hosted by individuals (75%)
- placed in collective tourist reception establishments (22%)
- 3. 2 type of expenses :
- A initial support
- B daily average



Model assumptions – types of expenditures

Main *expenditures covered by residents* in dependence of the length of stay:

A - The average one-time emergency support within the first 24 hours after crossing the border from Ukraine to Moldova (first aid supplies, clothing items, food, local transport, mobile phone cards, etc.). Estimations are applied to the total number of refugees arriving (NRA) in Moldova within the reporting period (e.g., quarterly).

B - The average daily expenditure within the remaining length of stay (accommodation services, housing, electricity, gas, water, food, clothing, hygiene items, medicines, etc.). Estimations are applied to the number of refugees hosted by individuals at the end of reporting period.

The estimates depend on the current macroeconomic developments (level of inflation, average consumption of goods and services, labor force indicators and data from press releases on types of assistance costs published by the government).



Model assumptions - General Government costs

Administrative data from the Ministry of Finance (monthly basis):

- Crisis intervention fund disbursement for refugee needs,
- Government reserve fund disbursement for refugee needs.

Government expenses are redistributed for previous periods on a quarterly basis to adjust timing delays in the monthly budget execution, based on:

- number of applications for asylum, total number of placed people
- average length of stay in the refugee accommodation centers (RACs).

Administrative data records on budget execution for refugee crisis management are used since the 2nd quarter of 2022.

Estimation procedure

GG

OS

Step I Costs incurred by residents +

Step II Costs incurred by refugees on their own account

Step III refugees' consumption based on UNHCR cash assistance Redistribution of government disbursements for refugee needs according to the number of
applications for asylum, and the average length of stay in RACs => Group IE1

24 h * A estimates * NRA + remaining length of stay * B estimates * NRR, other than the number of Ukrainians recorded within the collective tourist reception establishments with accommodation facilities (hotels/motels/hostels), and the number of applications for asylum in RACs => Group II

DR.

Secondary income.

nternational Trade in Services,

E4

E5

exports


personal travel,

Accommodation services within the collective tourist reception establishments (CTRE) with accommodation facilities (hotels/motels/hostels). Estimates are based on the following items: number of Ukrainians recorded within CTRE * average length of stay within CTRE * average cost of stay within CTRE derived from the inbound tourism receipts (sales of package tours). => Group III

Other expenses estimates (food-serving services, local transport services, first need products): 24 h * A estimates * NRA + remaining length of stay * B estimates * NRR, other than the number of Ukrainians recorded within the collective tourist reception establishments with accommodation facilities (hotels/motels/hostels), and the number of applications for asylum in RACs => Group II

A and B estimates have different approaches compared to those in step I.

UNHCR's cash assistance provided to refugees in the hosting country.



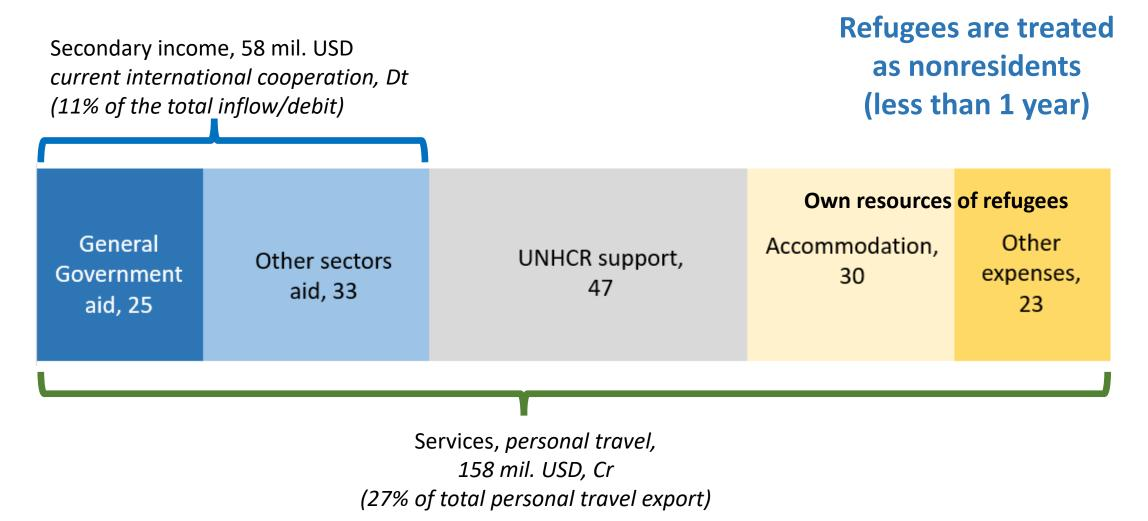
Estimated flows in BOP, US\$ mill.

	2022			
	Q1	Q2	Q3	Q4
Secondary income, DR.	18.09	12.57	13.66	13.60
E1General Government	5.45	5.41	6.86	6.85
E2 Financial corporations, nonfinancial corporations, households, and NPISHs (other sectors)	12.63	7.16	6.80	6.75
Personal travel services, exports	30.92	24.40	26.55	29.49
E1+E2Secondary income corresponding entry	18.09	12.57	13.66	13.60
E5Cash assistance provided by UNHCR – refugees' consumption	-	17.38	18.62	10.82
Consumption on refugees' own account	12.83	11.83	12.90	15.89
E3Accommodation services within CTRE	5.77	7.98	8.70	7.99
E4Other expenses (food-serving services, local transport services, first need products)	7.07	3.85	4.20	7.90

Source – NBM



Estimated flows in BOP, 2022, US\$ mill.



Challenges

National Bank of Moldova


- 1. Data on humanitarian aid provided to refugees by residents at the border crossing points were not recorded, although the crisis response of residents was very high.
- 2. Data collection on refugee was difficult, especially on early stage. Implementation of new reports has failed.
- 3. A comprehensive refugee expenditure assessment is need for periodical revisions of average costs/spending .
- 4. Several complex estimation techniques were developed and are continuously revised based on the available data sources (e.g. multiple combinations of expenditures, cross-border data flows, budget disbursements, length of stay etc.), it should be revised, after 1 year.
- 5. New sources should be developed, covered health and education related services, compensation of employees, personal transfers of refugees
- 6. The change in refugee residency after 1 year of stay and possible new flows of refugee, need to be considering.

Source – NBM



Links

- <u>https://app.powerbi.com/view?r=eyJrIjoiZTc3ZGM0YmMtMmY1OC00NmYwLTImYjctNjFhNTFkNGFIYTYyliwidCl6ImU1YzM3OTgxLTY</u> <u>2NjQtNDEzNC04YTBjLTY1NDNkMmFmODBiZSIsImMiOjh9</u> Refugee response in Moldova in 2022
- <u>https://data.unhcr.org/en/documents/details/97714</u> Ukraine situation: Moldova: Refugee Coordination Forum Structure
- <u>https://data.unhcr.org/en/dataviz/247?sv=0&geo=680</u> Moldova assessment
- <u>https://data.unhcr.org/en/situations/ukraine/location/10784</u> Moldova general overview
- <u>https://app.powerbi.com/view?r=eyJrIjoiZDYzZDhINzltMzg2MS00ZmYwLTkyODMtNzM5YTA3YjlhYWI1IiwidCl6ImU1YzM3OTgxLTY2</u> <u>NjQtNDEzNC04YTBjLTY1NDNkMmFmODBiZSIsImMiOjh9&fbclid=IwAR2uVSmBkxRxVjUOCQaegT9UZM7TTyvJWXrERYSyycUBYhIsjc-</u> jtePHG8I Joint Management Crisis, online data portal
- <u>https://mf.gov.md/ro/content/utilizarea-dona%C8%9Biilor-b%C4%83ne%C8%99ti-pentru-gestionarea-crizei-refugia%C8%9Bilor</u> Entries on the Ministry of Finance accounts
- <u>https://data.unhcr.org/en/documents/details/93279</u>
- <u>https://mf.gov.md/ro/trezorerie/rapoarte-privind-executarea-bugetului/rapoarte-lunare</u> Monthly reports on budget execution
- <u>https://data.unhcr.org/en/dataviz/276?sv=0&geo=680</u> Refugee response plan in Moldova in 2023



Thank you for attention!

For more details contact us

Angela.Gherman@bnm.md

Anastasia.Sivoconi@bnm.md

Dbp_stc@bnm.md