

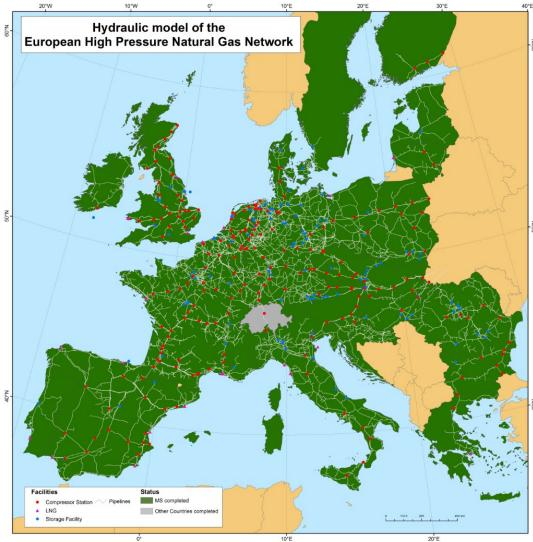
## Building and monitoring security of gas supply in the EU

JRC. C.3 – Energy Security Distribution and Markets UNECE 10<sup>th</sup> session of experts on gas

Geneva, 23 March 2023

## Contents

- Building Security of Gas Supply (SoGS) in the EU
  - Regulation 994/2010 on SoGS
  - New Regulation 2017/1938 on SoGS
  - Initiatives developed in the period
    2022 2023
- Monitoring key flows and volumes concerning SoGS





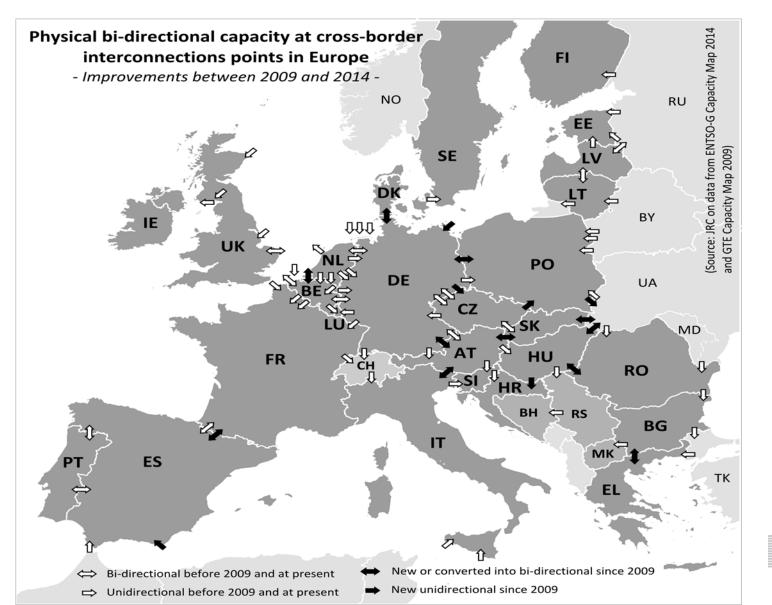
## Regulation (EU) 994/2010 & 2017/1938

### • Key elements

- National Risk Assessments + Preventive Action Plan and Emergency Plan
- Standards (infrastructure and Supply)
- Protected Customers and solidarity
- Obligation of reverse flows at all cross-border points
- Monitoring role of the European Commission
- Regulation (EU) 2017/1938
  - Further development of regional aspects → mandatory Common (Regional) Risk Assessments
  - Further development of the concept of solidarity; development of bilateral solidarity agreements

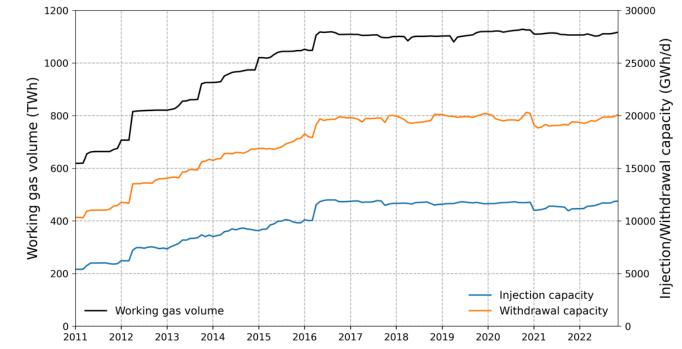
European

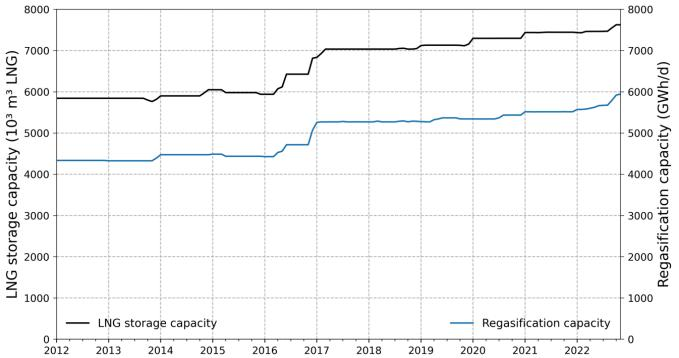
## Improvements / extensions in the EU network



European Commission

## Improvements / extensions in the EU network





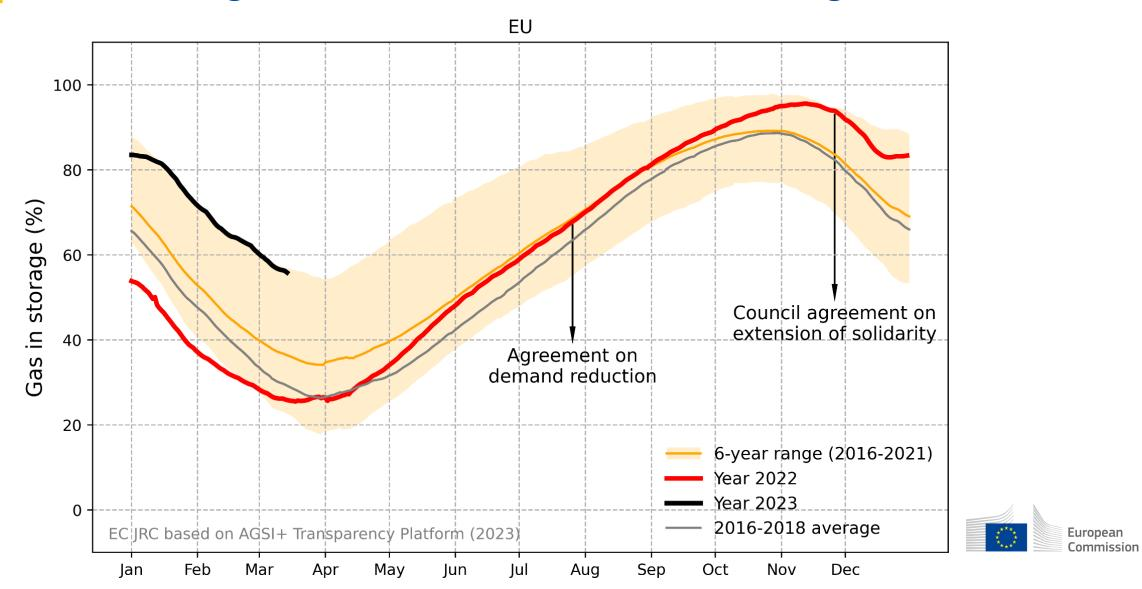


## Building Security of Gas Supply the EU

- Regulation (EU) 2022/1032 with regard to gas storage
- Regulation (EU) 2022/1369 on coordinated gas demand reduction
- Regulation (EU) 2022/2576 enhancing solidarity
  - First dedicated Dry-run exercise on EU gas emergency
- Proposal to extend coordinated gas demand reduction until 31-03-2024 (just published; 20-03-2023)

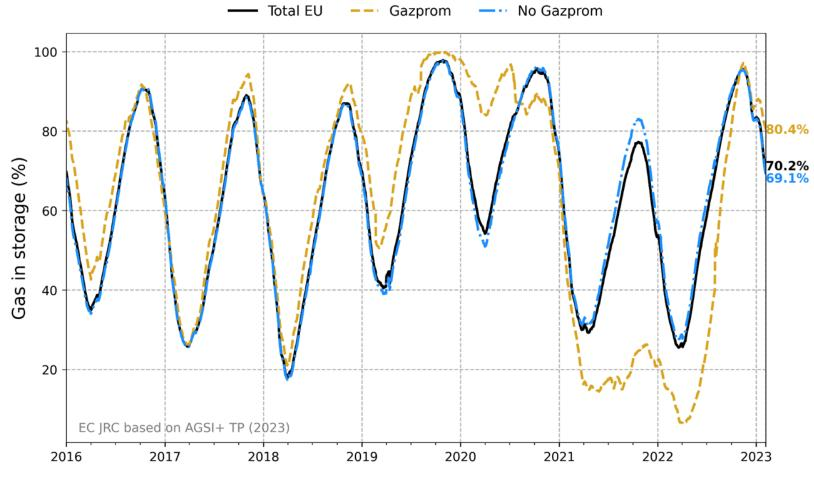


### Monitoring the SoGS in the EU: Storages



#### Monitoring EU SoGS

### Monitoring the SoGS in the EU: Gazprom storages



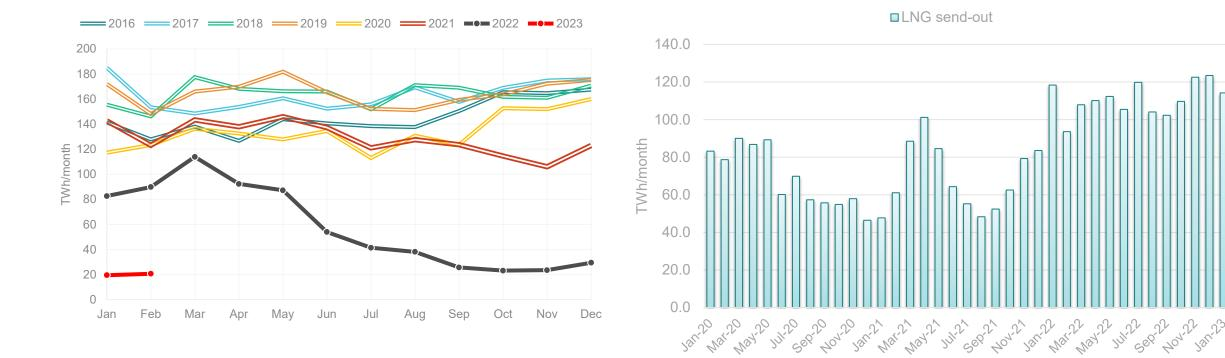


#### Monitoring EU SoGS

## Monitoring the gas SoS in the EU: LNG

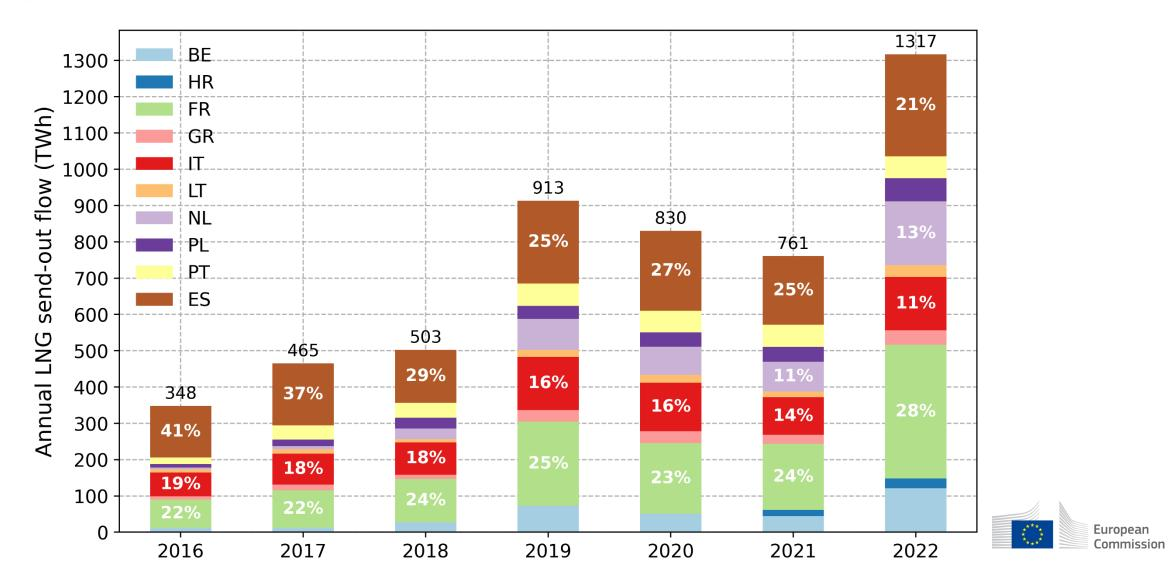
#### Gas flows from Russia (TWh/month)

#### LNG send-out (TWh/month)



European Commission

## Monitoring the gas SoS in the EU: LNG



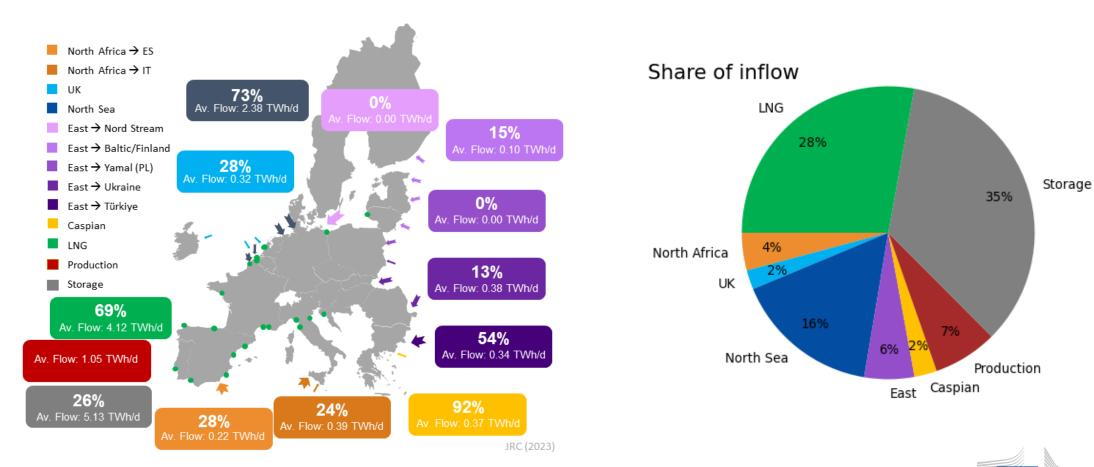
Monitoring EU SoGS

\*\*\*\* \* \*\* European

Commission

## Monitoring the gas SoS in the EU: gas flows

Week 1-7 March 2023

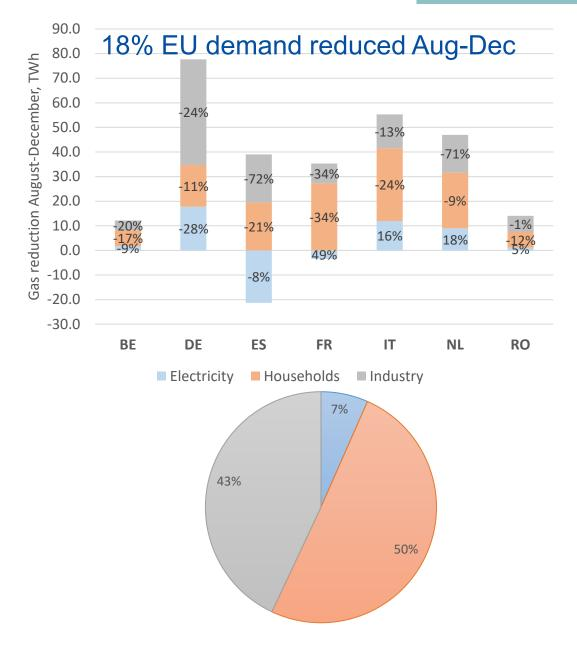


Utilization capacity (%) and average daily flows (TWh/d)

Save gas for a safe winter

# EU Demand reduction by sector

- 15% voluntary gas demand reduction from August 2022-March 2023 in comparison with same period of previous 5 years.
- Mandatory reduction if EU enters in alert level (significant deterioration of the gas supply situation occurs but the market is still able to manage)
- Demand reduction August -December ~ 18 %



## Dry run exercise

- Participants were: National authorities of the MS, transmission system operators (gas and electricity), European Commission and ENTSO
- MSs were put in an extreme situation where some MS were in need of solidatity.
  - Objective
  - To test and improve the capacity of the EU for reacting to gas emergencies and solidarities requests.





## Conclusions

- Over more than a decade the EU has developed legislation and taken steps to increase significantly SoGS
- The EU gas system has shown its resilience over the last 1 <sup>1</sup>/<sub>2</sub> year
- Usefulness of public data available in Transparency Platforms (ENTSOG, GIE) and webpages of operators



## Thank you

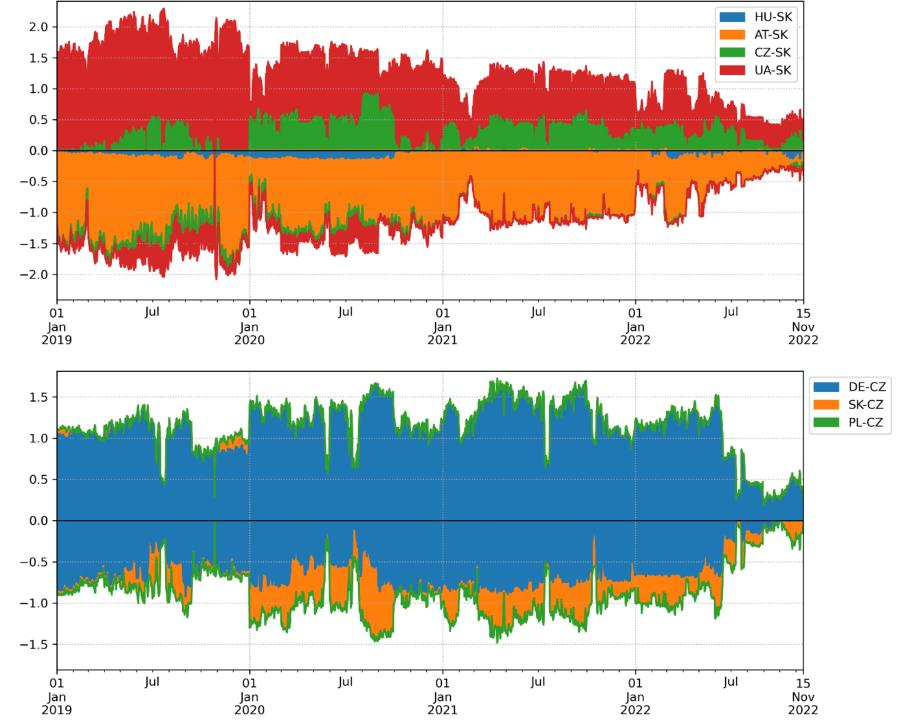


Unless otherwise noted the reuse of this presentation is authorised under the <u>CC BY 4.0</u> license. For any use or reproduction of elements that are not owned by the EU, permission may need to be sought directly from the respective right holders.

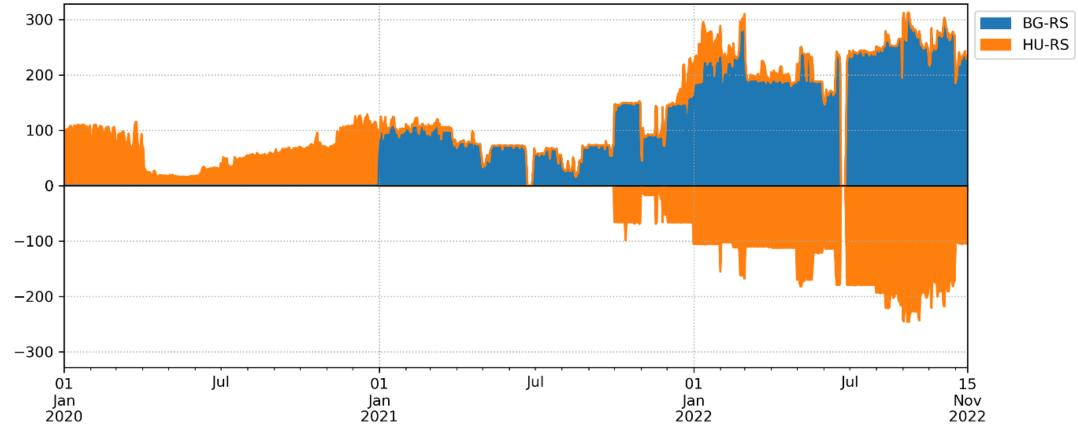
Slide 2: © Jukan Tateisi – unsplash.com



## Additional slides



## Additional slides





# Additional slides

