

ENERGY SYSTEM RESILIENCE: THE FUTURE OF GAS SUPPLY IN EUROPE

Panel 1: Rebalancing Europe's gas supplies, a political challenge for European security

14 October 2022 Nuno Eça Energy Platform Task Force

NEW GEOPOLITICAL AND MARKET REALITIES

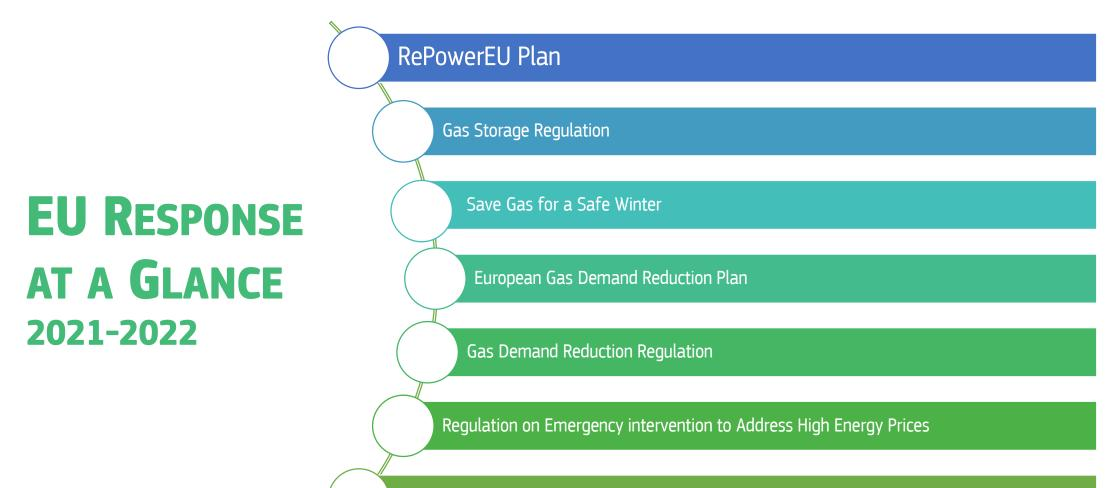
Russia's unprovoked and unjustified military aggression

against Ukraine has upended energy markets, triggering **price volatility** and **energy insecurity** across the world with impacts and repercussions for the EU's energy system.

Urgency to transform Europe's energy system:

- end the EU's **dependence on Russian fossil fuels**, used as an economic and political weapon
- accelerate our clean energy transition
- tackle the climate crisis





EU Energy Platform and Energy Emergency preparing, purchasing and preparing the EU together

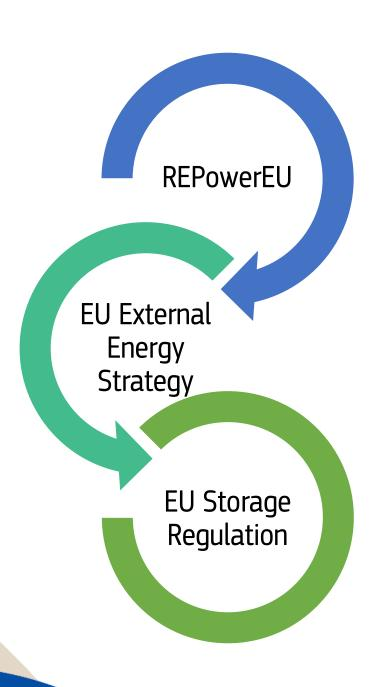


ENERGY SUPPLY Key findings

- Russian share in pipeline imports reduced from 41% in 2021 to 9% in September 2022.
- Nuclear power fleet ageing and set to decline until new investments come online.
- Drop in electricity supply from hydropower (from 14% to 11%) due to low water levels.
- Tightness of key petroleum products due to increasing demand and draughts since March 2022.
- Fossil fuel subsidies remained fairly stable, while subsidies for renewable energy rose.





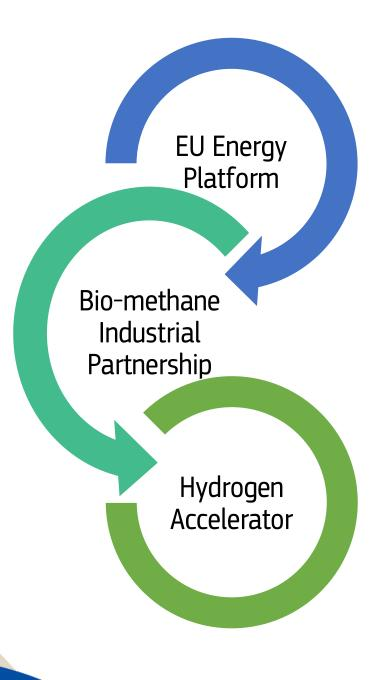


ENERGY SUPPLY

Key developments

- Increased gas supply from trusted partners compensated Russian supply drop.
- LNG is now a key source of supply (32% of total net gas imports).
- EU gas storage filling level already above 91%.





Diversification of energy supply

- Diversification of gas supply through new gas routes such as Baltic Pipe.
- EU Energy Platform fast-tracked agreements with trusted energy partners and will continue supporting joint purchase of gas, LNG and hydrogen. (Energy Emergency Package 18 Oct)
- ✓ BIP to facilitate achieving 35 bcm, sustainable bio-methane production my 2030.
- ✓ Hydrogen Accelerator to boost EU hydrogen market to replace natural gas use.
- Increased renewable energy use substituted around 155.6 & 164.6 Mtoe of fossil fuels.



Thank you



© European Union 2020

Unless otherwise noted the reuse of this presentation is authorised under the <u>CC BY 4.0</u> license. For any use or reproduction of elements that are not owned by the EU, permission may need to be sought directly from the respective right holders.



