



The world road transport organisation

IRU is the global voice of companies, including operators, shippers and service providers, involved in commercial road transport, mobility and logistics.

global | Freight

3

Driver shortage

Over 2.6 million truck driver jobs were unfilled in 2021.

Scope of countries included: United Sates, Mexico, Argentina, Europe (Spain, Italy, France, UK, Germany, Poland, Romania, Lithuania, Belgium, Netherlands), Russia, Turkey, Iran, China. Unfilled truck driver jobs calculated based on the total number of truck drivers in each country, and the share of unfilled positions reported by road freight transport companies' answers (more details in methodology).

% of unfilled truck driver positions 2021 | number of truck driver jobs unfilled 2021¹ EURASIA **18% | 160k**³ EUROPE 9.7% | > 38ok USA - | 80k² TURKEY CHINA 15.4% | 82k 10.5% | 1.8M IRAN MEXICO 9% | 44k 8.6% | 54k % Unfilled truck driver positions 2021 > 15% 10% - 15% 5% - 10% 2% - 5% ARGENTINA < 2% No info 8.6% 45k

Increased TRUCK driver shortage in 2021 across all regions

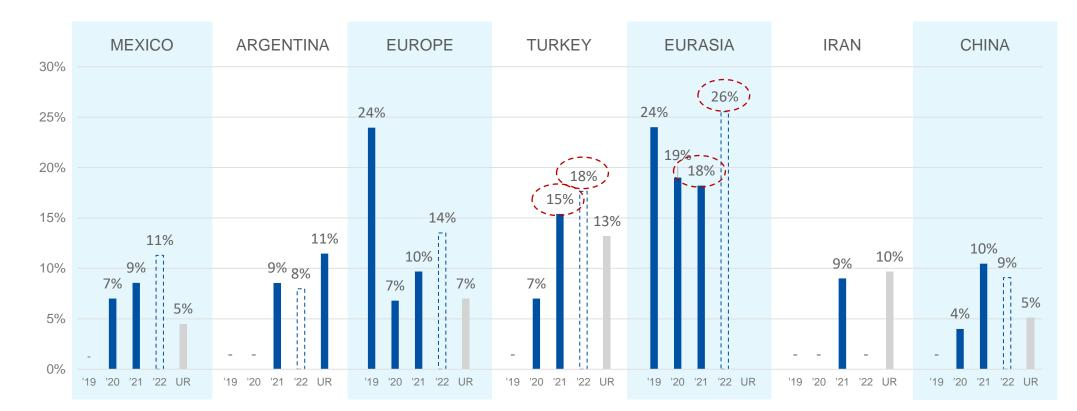
IRU Intelligence Briefing

Source: IRU survey 2021 and National Road transport associations; 1. Unfilled truck driver jobs calculated based on the total number of truck drivers in each country, and the share of unfilled positions reported by road freight transport companies' answers (more details in methodology); 2. For USA, showing number of truck drivers missing instead of number of truck driver jobs unfilled (source: American Trucking association study 2021); 3. Estimation based on number of trucks and share of trucks reported to be stopped due to a lack of drivers (RG.RU)

RJ

Truck driver shortage getting closer to pre-pandemic levels

% of unfilled truck driver positions 2019-2022 (FC)¹, unemployment rate (UR) 2020²



1. IRU survey 2021; 2. Eurostat (for Europe, EU-27 unemployment) & ILO 2020 (except China – urban unemployment rate 2021, China's National Bureau of Statistics)

GLOBAL | FREIGHT

Very few female truck drivers accross all regions

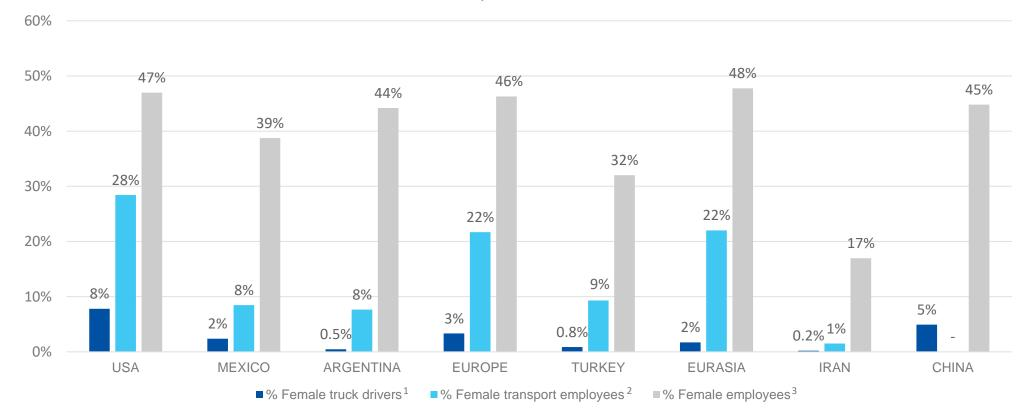
% Female truck drivers 2021



IRU Intelligence Briefing

Source: IRU survey 2021; 1. American Trucking Association - Bureau of labor statistics, US department of Labor 2020

Female truck driver representation 2021 far from transport industry benchmark



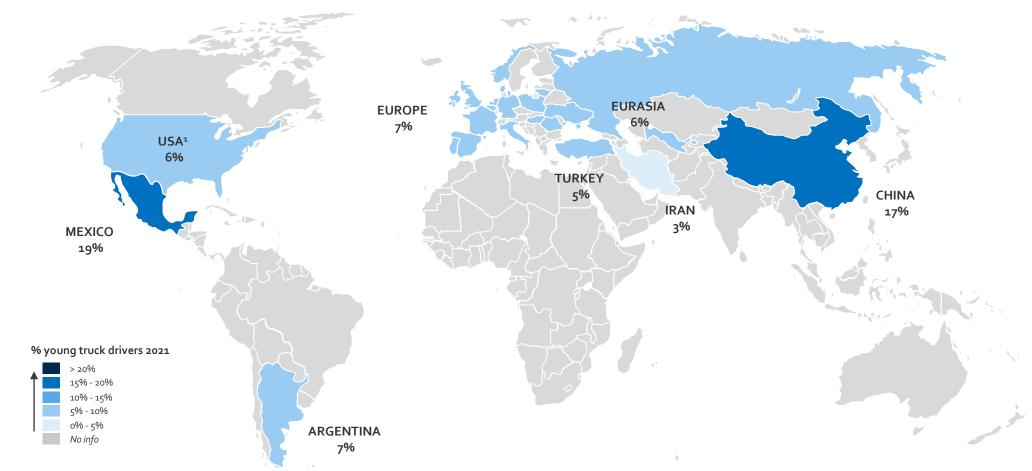
Gender representation 2021

IRU Intelligence Briefing

1. IRU survey 2021 (except for USA, American Trucking Association - Bureau of labor statistics, US department of Labor 2020) ; 2. ILO & Eurostat 2020 (Transportation and storage); 3. ILO & Eurostat 2020 (except China ILO 2010)

Attracting more young people remains a challenge despite high levels of youth unemployment

% Young truck drivers (< 25 years old) 2021

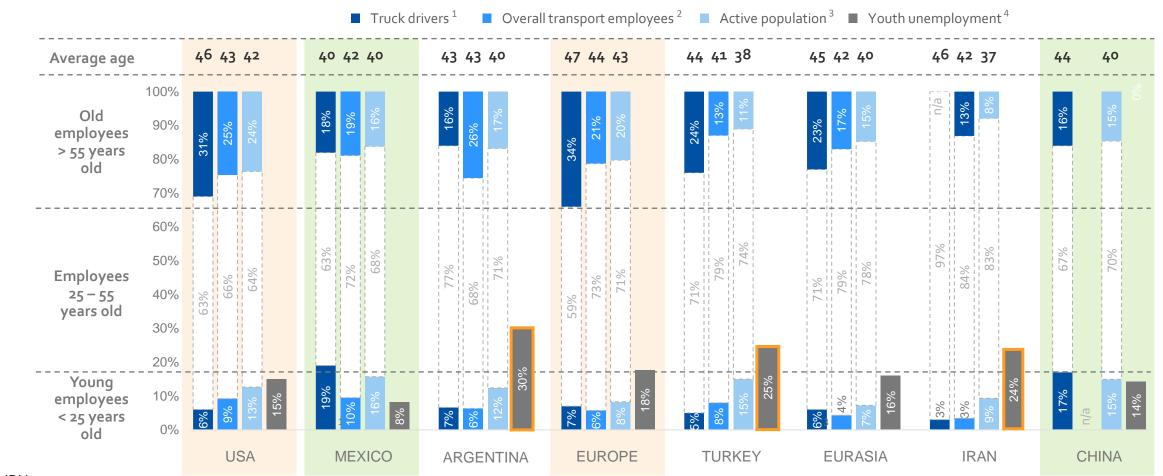


IRU Intelligence Briefing

Source: IRU survey 2021 except USA (Bureau of labor statistics (BLS), US department of Labor 2021, NAICS 484 Truck transportation; this category includes, additionally to "Truck drivers, heavy and tractor-trailer" occupation category, light truck or delivery services drivers, mechanics, labourers and office employees, but according to Occupational Employment Statistics, "Truck drivers, heavy and tractor-trailer" truck drivers, heavy and truck transportation category.

2022

Attracting young people remains a challenge despite high levels of youth unemployment



IRU Intelligence

Briefing

1. IRU Survey 2021 except USA (Bureau of labor statistics (BLS), US department of Labor 2021, NAICS 484 Truck transportation; 2. Eurostat & ILO 2020 (Transportation and storage); for Eurasia, Russia's; 3. Eurostat & ILO 2020 (except ILO 2010 for China, ILO 2017 for Ukraine); 4. Eurostat & ILO 2020, (except China – urban unemployment rate 2021, China's National Bureau of Statistics)

9

Thank you

R

Marie-Anne Cervoni Senior Manager – Strategy and Market Intelligence marie-anne.cervoni@iru.org

For a world in motion

iru.org