Halfway to 2030: How Many Targets Will Be Achieved in the UNECE Region?

Snapshot and Insights in 2022

Kristen Jeffers UNECE Statistical Division

Working Party on Transport Statistics, Geneva, 15-17 June 2022



UNECE SDG Activities



- Regional forums for sustainable development: 6th in the UNECE region on 6 and 7 April 2022
- Road map on statistics for SDGs: 2nd edition in February 2022
- National reporting platforms
- Knowledge Hub
- Dashboard and Database
- Annual reports since 2020



Knowledge Hub on SDGs

	Signature BUIDELINES & TOOLS	
THE SOURCES	TEAMS OF EXPERTS	HEETINGS

© United Nations Economic Commission for Europe | Statistical Division

C

UNECE SDG Activities

- Regional forums for sustainable development:
 6th in the UNECE region on 6 and 7 April 2022
- Road map on statistics for SDGs
- National reporting platforms
- Knowledge Hub

UNFCF

- Dashboard and Database
- Annual reports since 2020



Browse data on global SDG indicators for UNECE countries. Click on one of the goals to begin.

Switch to Russian



All indicators More data in the UNECE statistical database UNECE Knowledge Hub on SDGs About SDGs - Sustainable Development Goals





Indicator 9.1.2 (e	Passenger t by rail: Unit	transport on nat t of measure of	tional territory b	y rail, regardles port which rep	resents the transport o	DNS) the rail vehicle. Passenger-l f one passenger by rail ove		Back to g	Dals
Chart Definition F	ootnotes					More data	Table	Download	Print
Latest available year									
	10	100	1000	10K	1004				
Russian Federation									
France									
Germany									
United Kingdom									
Italy									
United States									
Spain									
Ukraine									
Poland									
Switzerland									
Netherlands									
Kazakhstan									
Sweden									
Turkey									
Austria									
Czechia									
Hungary									
Belarus									
Denmark									

UNECE SDG Activities

- Regional forums for sustainable development:
 6th in the UNECE region on 6 and 7 April 2022
- Road map on statistics for SDGs
- National reporting platforms
- Knowledge Hub

UNECE

- Dashboard and Database
- Annual reports since 2020

Halfway to 2030: How Many Targets Will Be Achieved in the UNECE Region?

=

Snapshot and insights in 2022



Foreword

In 2022, close to the mid-point of the time foreseen for enacting the 2030 Agenda for Sustainable Development, we find ourselves in a world that is very different from when the Agenda was launched. The Covid-19 pandemic, while threatening health and economies and deepening existing inequalities, is unleashing forces of change. Against this backdrop, the commitment to the 2030 Agenda requires intensified efforts and policy solutions to steer these forces of change in such a way that they accelerate progress towards sustainable development.



Introduction

The 2030 Agenda for Sustainable Development recognizes the pivotal role of the regional dimension in implementation, follow-up and review. Actions at the regional level bridge the global and national levels, and provide the necessary

2022 SDG Report

- Launched on 25 March
- Based on the UN Global SDG Indicators Database
- Progress assessment for each target

On track **Accelerate Reverse course** No data

Stories of progress from the region

w3.unece.org/sdg2022




Progress Assessment

Anticipated Progress Index

UNECE

- Indicator values for 2030 estimated based on rate of change between 2000 and 2021
- Anticipated gap between target value and estimated value for 2030
- Median indicator values for region
- Target values: explicitly defined (30%) or set according to top performers in region
- Indicator inclusion criteria
 - 2+ data points available for 15+ countries
 - Ability to set transparent target value

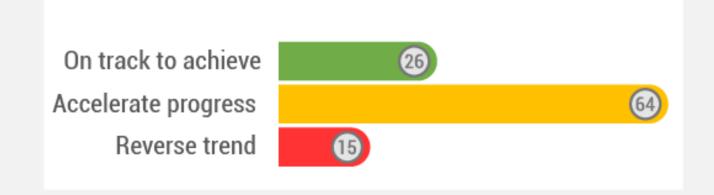


Progress Assessment



INFCF

- 105 targets can be measured in 2022 compared to 89 in 2021
- 40% of targets cannot be measured
- How many targets are on track for 2030?



Which targets are on track for 2030?

UNECE

NO POVERTY

- Extreme poverty 1.1
- 1.4 Access to basic services
- 1.2 National poverty
- 1.3 Social protection
- 1.5 **Besilience to disasters**
- Resources for poverty programmes 1.a
- 1.b Poverty eradication policies

GOAL 2		
	2.1	
	2.2	
	2.5	
	2.a	
	2.3	
	2.4	
	2.b	
	2.c	

ZERO HUNGER

- Undernourishment and food security
- Malnutrition
 - Genetic resources for agriculture
- Investment in agriculture
- Small-scale food producers
- Sustainable agriculture
- Agricultural export subsidies
- Food price anomalies

GOOD HEALTH AND WELL-BEING

- 3.1 Maternal mortality
- 3.2 Child mortality

GOAL 3

GOAL 6

- **Boad traffic accidents** 3.6
- 3.3 Communicable diseases
- 3.4 NCD & mental health
- 3.5 Substance abuse
- 3.7 Sexual & reproductive health
- Universal health coverage 3.8
- Health impact of pollution 3.9
- 3.a Tobacco control
- 3.b R&D for health
- Health financing & workforce 3.c
- 3.d Management of health risks

CLEAN WATER AND SANITATION

- 6.1 Safe drinking water
- 6.2 Access to sanitation & hygiene
- 6.3 Water quality
- 6.4 Water-use efficiency
- 6.5 Transboundary water cooperation
- Water-related ecosystems 6.6
- Int. cooperation on water & sanitation 6.a
- 6.b Participatory water & sanitation mgmt.

QUALITY EDUCATION

- Early childhood development
- Education facilities
- 4.c Qualified teachers
 - Effective learning outcomes
- 4.3
- 4.4
- 4.5
- 4.6
- 4.7 Sustainable development education
- 4.b Scholarships

- GOAL 5 GENDER EQUALITY
 - Technology for women empowerment 5.b
 - Discrimination against women & girls 5.1
 - Unpaid care and domestic work 5.4
 - 5.5 Women in leadership
 - 5.2 Violence against women & girls
 - 5.3 Early marriage
 - Reproductive health access & rights 5.6
 - 5.a Equal economic rights
 - 5.c Gender equality policies

4.2 4.1

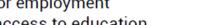
GOAL 4

GOAL 1

4.a

- **TVET & tertiary education**
- - Skills for employment
- Equal access to education

Adult literacy & numeracy



Which targets are on track for 2030?

GOAL 9

GOAL 12

UNECE

GOAL 7 7.17.2

AFFORDABLE AND CLEAN ENERGY

- Access to energy services Share of renewable energy
- 7.3 Energy efficiency
- 7.a Int. cooperation on energy
- 7.b Investing in energy infrastructure

GOAL 8		DE
	8.b	Str
	8.2	Eco
	8.4	Ma
	8.5	Ful
	8.6	Yo
	8.8	La
	8.9	Su
	8.10	Ac
	8.1	Pe
	8.3	Fo
	8.7	Ch
	8.a	Aic

CENT WORK AND ECONOMIC GROWTH

- rategy for youth employment
- onomic productivity & innovation
- aterial resource efficiency
- II employment & decent work
- outh NEET
- bour rights & safe working env.
- stainable tourism
- cess to financial services
- er capita economic growth
- rmalization of SMEs
- hild & forced labour
- d for Trade

GOAL 11 SUSTAINABLE CITIES AND COMMUNITIES

- 11.1 Housing & basic services
- Urban air quality & waste mgmt. 11.6
- **Resilience to disasters** 11.5
- 11.b Disaster risk management policies
- 11.2 Public transport systems
- 11.3
- 11.4 Cultural & natural heritage
- 11.7Urban green & public spaces
- 11.a
- Sustainable & resilient buildings 11.c

INDUSTRY, INNOVATION & INFRASTRUCTURE

- Sustainable/inclusive industrialization 9.2
- 9.4 Sustainable & clean industries
- 9.c Access to ICT & the Internet
- 9.3 Small-scale industries access to finance
- 9.5 Research and development
- 9.b Domestic technology development
- Infrastructure development 9.1
- 9.a **Besilient infrastructure**

RESPONSIBLE CONSUMPTION & PRODUCTION

- Sustainable use of natural resources 12.2
- Managing chemicals & wastes 12.4
- Fossil-fuel subsidies 12.c
- 12.b Sustainable tourism monitoring
- 12.1 Programmes on SCP
- Food waste & losses 12.3
- 12.5 Reduction in waste generation
- 12.6 Corporate sustainable practices
- 12.7 Public procurement practices
- 12.8 Sustainable development awareness
- 12.a Support for R&D capacity for SD

GOAL 10 REDUCED INEQUALITIES

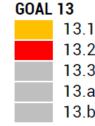
- Safe migration & mobility 10.7
- Remittance costs 10.c
- Fiscal & social protection policies 10.4
- **Regulation of financial markets** 10.5
- Special & differential treatment (WTO) 10.a
- Resource flows for development 10.b
- Inclusion (social, economic & political) 10.2
- Income growth (bottom 40%) 10.1
- 10.3 Eliminate discrimination
- 10.6 Inclusive global governance

- Sustainable urbanization

- Urban planning

Which targets are on track for 2030?

UNECE



CLIMATE ACTION

- Resilience & adaptive capacity
- Climate change policies 13.2
- Climate change awareness 13.3
- 13.a UNFCCC commitments
- 13.b Climate change planning & mgmt.

GOAL	14	LI
	14.1	Μ
	14.5	С
	14.6	Fi
	14.b	S
	14.7	Μ
	14.a	R
	14.2	Μ
	14.3	0
	14.4	S
	14.c	In

IFE BELOW WATER

- farine pollution conservation of coastal areas
- isheries subsidies
- Small-scale artisanal fishing
- Marine resources for SIDS & LDCs
- esearch capacity & marine technology
- larine & coastal ecosystems
- cean acidification
- Sustainable fishing
- mplementing UNCLOS

GOAL 16

- PEACE AND JUSTICE Corruption and bribery 16.5
- Reduction of violence & related deaths 16.1
- 16.3 Justice for all
- 16.10 Public access to information
- Capacity to prevent violence 16.a
- Human trafficking 16.2
- 16.6 Effective institutions
- Illicit financial & arms flows 16.4
- Inclusive decision-making 16.7
- 16.8 Inclusive global governance
- Legal identity 16.9
- Non-discriminatory laws 16.b

GOAL 17 PARTNERSHIPS FOR THE GOALS 17.6 Science and tech int. cooperation Capacity building for ICT 17.8 Tax & other revenue collection 17.1

- 17.4Debt sustainability
- Multilateral trading system (WTO)
- Duty-free market access for LDCs
- 17.18 National statistics availability
- Statistical capacity
- ODA commitment by dev. countries
- Global macroeconomic stability
- 17.3 Additional financial resources
- 17.5 Investment promotion for LDCs

- **GOAL 15** LIFE ON LAND 15.1 Terrestrial & freshwater ecosystems Conservation of mountain ecosystems 15.4 15.6 Utilization of genetic resource 15.8 Invasive alien species 15.a Resources for biodiversity & ecosystems 15.2 Sustainable forests management 15.5 Loss of biodiversity 15.3 Desertification and land degradation 15.7 Protected species trafficking Biodiversity in national & local planning 15.9
 - Resources for forest management 15.b
 - 15.c Protected species trafficking (global)
 - Transfer of technologies 17.7
 - 17.9 Capacity building for SDGs
 - Exports of developing countries 17.11
 - Policy coherence for SD 17.14
 - 17.15 Respect country's policy space
 - 17.16 Global partnership for SD
 - Partnerships (public, private, CSO) 17.17



17.10 17.12 17.19 17.217.13



IN FOCUS

EXPLORE

Advancing gender equality and women's empowerment

Provided by UN Women



EXPLORE

Re-imagining education for marginalized girls and boys during and post Covid-19 in Bosnia and Herzegovina

Provided by UN Bosnia and Herzegovin



EXPLORE

UNESCO monitors **Covid-19 impact on education**: a comparative perspective for the UNECE region

Provided by UNESCO



EXPLORE

Every child has the **right to develop to their fullest potential** – a new measure to monitor SDG indicator 4.2.1

Provided by UNICE

Stories from the region

UNECE

- Focus on SDGs 4 (education), 5 (gender equality), 17 (partnerships)
- How people's lives are affected—insights with data and analyses
- Impacts and responses to the pandemic
- 11 stories provided by members of Regional Coordination Group on Data and Statistics for Europe and Central Asia
 - IOM, ITU, PARIS21, UNCTAD, UNESCO, UNICEF, UN Women, EFTA, UNECE;
 - United Nations country teams of Bosnia and Herzegovina and the Republic of Moldova

Thank you for your attention

Kristen Jeffers UNECE Statistical Division <u>unece.org/statistics</u> <u>w3.unece.org/sdg2022</u>



