

Adjusting Canada's estimates of returning emigration in the context of COVID-19 by integrating flight and Registration of Canadians Abroad (ROCA) data

Julien Bérard-Chagnon

Statistics Canada







Delivering insight through data for a better Canada

The issue: measuring Canadian returning emigration in the context of COVID-19

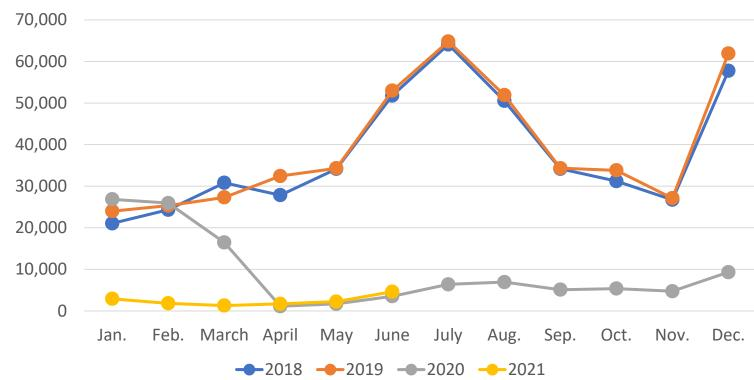
- StatCan releases quarterly <u>preliminary</u> estimates <u>3 months after the end of the reference period</u>
- Returning emigrants: <u>Canadian citizens</u> or <u>immigrants</u> having previously emigrated who subsequently returned to establish a permanent residence in Canada (subset of emigration)
- Usual method: Canada Child Benefit (CCB) data (tax data) + demographic models
- Data lag 2 years
 - Assumption: past trends are continuing
- Assumption less realistic in the context of COVID-19
- StatCan adjusted its models to take into account the current context



The solution: using flight and Registration of Canadians Abroad (ROCA) data to adjust our methodology (1)

- Primary Inspection Kiosks (PIKs): electronic means to collect declaration information in most major Canadian airports
 - Canada Border Services Agency (CBSA)
- Very current microdata available
- Very recent (early 2018, no time series), not all border crossings (only air), intention of residence in Canada and duration abroad unknown
- Potential returning emigrants:
 <u>Canadian citizens</u> who reported residing abroad





Note: PIKs were gradually introduced at major Canadian airports. In order to obtain a consistent time series, the entries included in the graph are only from airports with these kiosks as of January 2018.

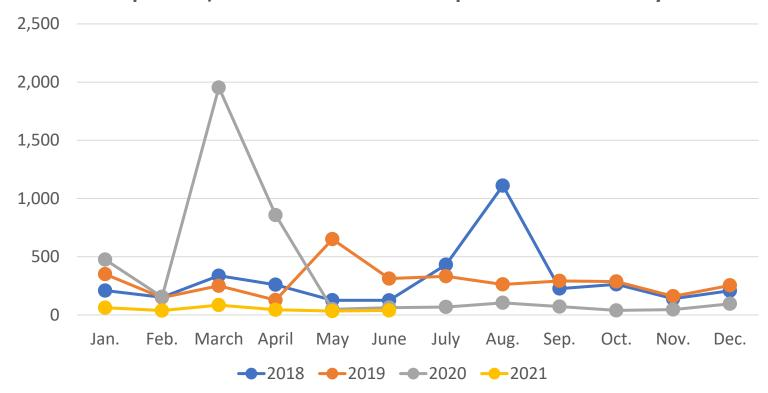






- Registration of Canadians Abroad (ROCA): free service for citizens through which the government notifies its nationals in case of emergencies
 - Global Affairs Canada (GAC): https://travel.gc.ca/travelling/registration
 - Dates of registration, departure and return, country of destination, etc
- Very timely, info on country of destination, dates of registration, departure and return
- Small numbers, coverage very low and that changed with COVID
- Returning emigration = 1) returning after
 365+ days abroad 2) if registered
 before departure
 - Assumption: Date of return to the country is a migration
 - Allows us to divide between travelers and migrants
 - Allows us to consider the increase in coverage.

Individuals registered in ROCA (registration before departure) who returned after a trip abroad of 365+ days





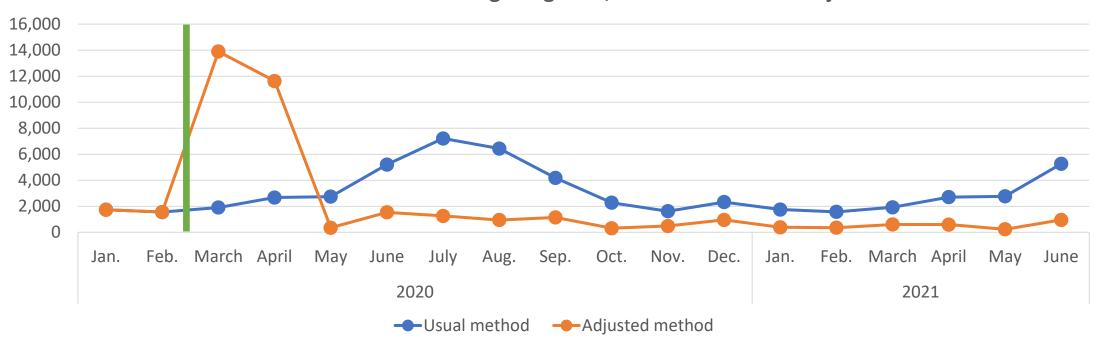


- Integrating 3 sources
- Usual method
 - Baseline
 - Proven method that is documented and accepted by users
- Flight data (PIKs)
 - Very timely
 - Decent coverage
 - Conceptually limited
 - Canadian citizens residing abroad landing in Canada (migrants or visitors???)
- Registration of Canadians Abroad (ROCA)
 - Very timely
 - Low coverage
 - Conceptually appropriate
 - Returning after 365+ days abroad





Estimates of the number of returning emigrants, usual method and adjusted method



5



The results: publication of special technical documents

- Highlight our decision to adjust or not our models for each component of demographic growth (births, deaths, immigration, etc).
- Published two versions in 2020

Demographic Documents

Technical Supplement: Production of Demographic Estimates for the First Quarter of 2020 in the Context of COVID-19

Release date: June 18, 2020

https://www150.statcan.gc.ca/n1/pub/91f0015m/91f0015m2020001-eng.htm

Demographic Documents

Technical Supplement: Production of Demographic Estimates for the Second Quarter of 2020 in the Context of COVID-19

Release date: September 29, 2020

COVID-19: A data perspective More information

https://www150.statcan.gc.ca/n1/pub/91f0015m/91f0015m2020002-eng.htm





- Data integration: maximizing the strengths of each source. Internal consistency could be an issue. Need to understand both the data and the subject-matter. Press review.
- Interpretability: simpler models are easier to understand given the uncertainty of the estimates
- Timeliness: increasingly relevant to users (internal and external)
- National partnerships: good relationships with partners were useful to get data and answers in a timely fashion
- Transparency: technical documents and presentations were very well received by users
- Methods: created a momentum to acquire new data and develop new models. Need to keep this momentum going



7



Thank you for your virtual attention! Merci beaucoup pour votre attention virtuelle! ©

- Julien Bérard-Chagnon
- Senior Demographer
- Centre for Demography
- Statistics Canada
- Julien.berard-chagnon@statcan.gc.ca

