

# SDGs to Improve Quality of Life in Informal Settlements

Bishkek Program for Ak-Bosogo, Archa-Beshik, Bakai-Ata, Kalis Ordo and Rukhiy Muras

UNECE webinar to start-up Bishkek Program \_ 15 May 2020

## Pedro Neves

UNECE Consultant
Global Solutions Founder and Managing Partner

E-mail: <a href="mailto:pedroneves@globalsolutions4u.com">pedroneves@globalsolutions4u.com</a>

Mobile: +351 962 980 725







# Index

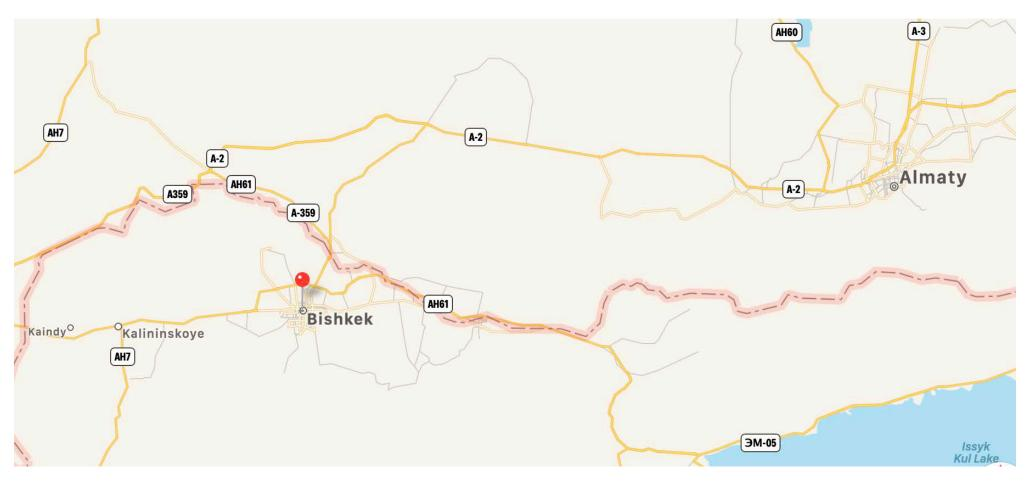
- 1. Presentation of teams with areas of speciality
- 2. Descrition of current challenges in Bakai-Ata; Ak-Bosogo; Kalis Ordo (Program Manager)
- 3. Presentation of tool box
- 4. Presentation of case study
- 5. Presentation and discussion of draft organization chart
- 6. Next steps, Pipeline of Projects, Deliveries and Timings





#### **Information on Bishkek**

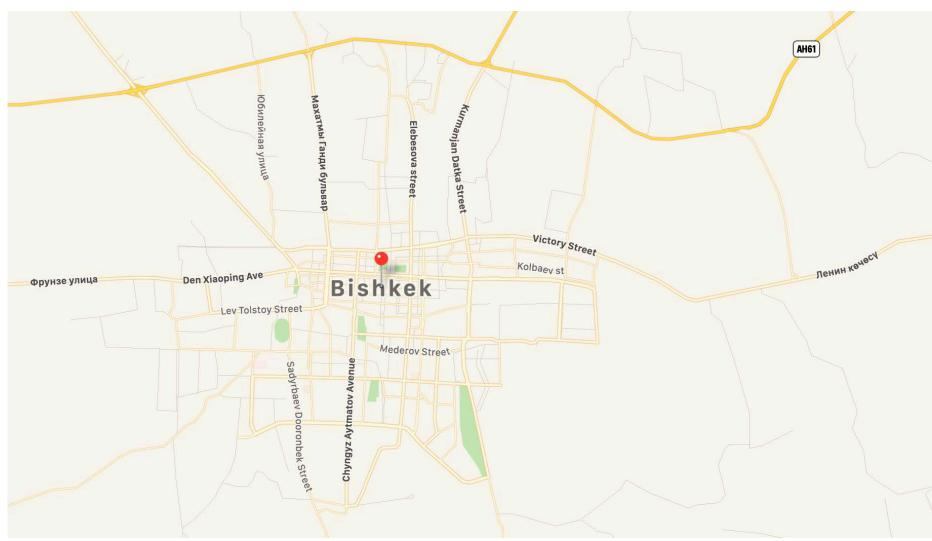
please provide economic activities locations in the Bishkek Metropolitan Area – eventually logistic parks involving the Silk Road







#### **Information on Bishkek**

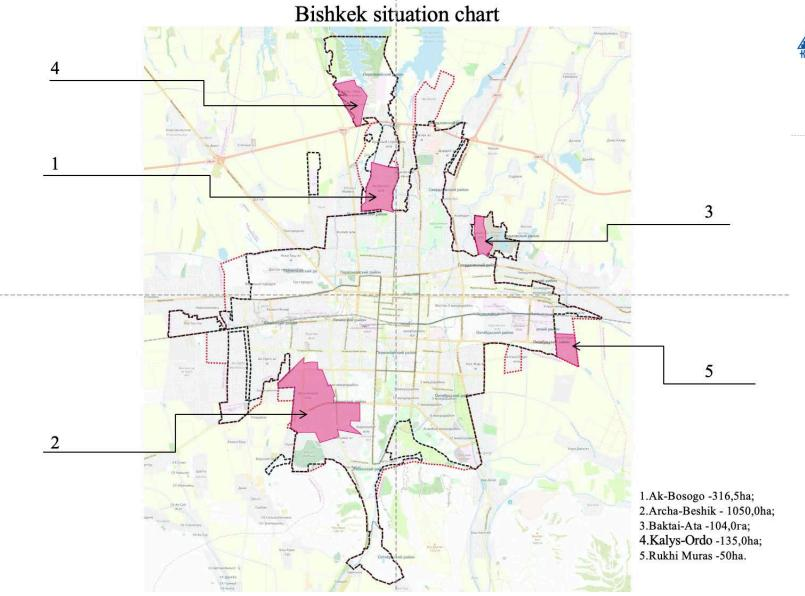








#### **Information on Bishkek**







Residential areas in the informal settlements in Bishkek



Kyrgyz State University of Construction, Transport and Architectur Department of Urban Planning 2020



### Information on the residential areas Key Figures "Bakai-Ata \_ Ak-Bosogo \_ Kalis Ordo \_ Archa-Beshik" in Bishkek

New Settlements (New Towns)	Bakai-Ata	Ak-Bosogo	Kalis Ordo	Archa-Beshik	Rukhiy-Muras tota (not available)
Foundation	1989	1990	2005	1992	
Area (Ha)	104,0	316,5	135,0	1 050,0	1 605,5
Population	6 564	22 819	12 597	43 438	85 418
adults	5 228	17 089	9 513	36 214	68 044
children 0-7	587	2 230	1 384	3 015	7 216
children 7-17	749	3 500	1 700	4 209	10 158
Mobility					
Roads (m)	21 015	53 424	23 048	85 078	182 565
Asphalted roads (m)	3 480	4 080	5 400	15 898	28 858
Non asphalted roads (m)	17 535	49 344	17 648	69 180	153 707
Number of steet lights	420	280	225	238	1 163
Number of streets and alleyways	47	74	43	112	276
Paid and free parking		1			1
Utilities					
Water network (m)	21 015	21 279	16 500	8 850	67 644
Sewage network	-	8 441	-	-	8 441
Water extraction facilities	1	2	1	1	5
Substation transformers	22	23	8	131	184
Coal (%) power stations ?	100	100	100	100	400
Irrigation networks (m)	1113	4400	0	38283	43 796





#### Information on the residential areas Key Figures "Bakai-Ata \_ Ak-Bosogo \_ Kalis Ordo \_ Archa-Beshik" in Bishkek

Social Infrastructure & Public Space					
Pre School (public and private)	1	1	2	13	17
Comprehensive Schools		1	1	4	6
Family medecine centres and clinics	1	1	1	2	5
Dentists (private)				5	5
Pharmacies	1	3	2	4	10
Post Office	1				1
Police Stations	1	1	1	1	4
Social Prevention Centre				1	1
CCTV cameras				7	7
Libraries	1				1
Religious facilities (Mosques-Namazkana-Madrasas))	1	7	2	13	23
Parks and Squares		2	1	1	4
Trees	305	0	0	3000	3 305
Playgrounds	5	9	5	16	35
Football fields	1	2			3
Sports grounds		1	1	1	3
Gyms				3	3



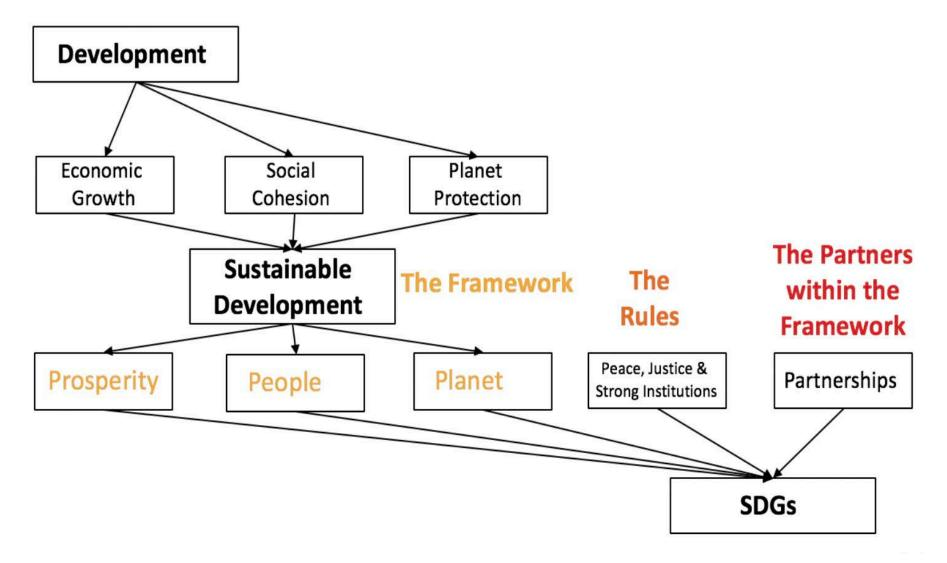


#### Information on the residential areas Key Figures "Bakai-Ata \_ Ak-Bosogo \_ Kalis Ordo \_ Archa-Beshik" in Bishkek

Real Estate					
Individual residential buildings	1148	3513	1945	8701	15 307
Multi apartment buildings	3	11	7		21
Outlets and shops	29	103	54	239	425
Bathhouses	11	6	6	13	36
Workshops confectionary, furniture, sewing	1	43	2		46
Hairdresser and beauty saloons	4		2	18	24
Canteens	1			21	22
Aksakai courts (?)	1	1			2
Stails and kiosks			37		37
Service Station		11	2	10	23
Kebab shops and bakeries		5	1	9	15
Car washes		2		10	12
Computer clubs and internet services				3	3
Repair shops for household objects and shoes		1		4	5
Shopping Centre				1	1
Hotels				1	1
Billiard Clubs				1	1
Petrol Stations				2	2
Markets and mini markets				1	1
Studios for clothing repairs				7	7
Cafes				15	15
Recreation centres				1	1











Needs Ideas Projects Equity
Debt
Business

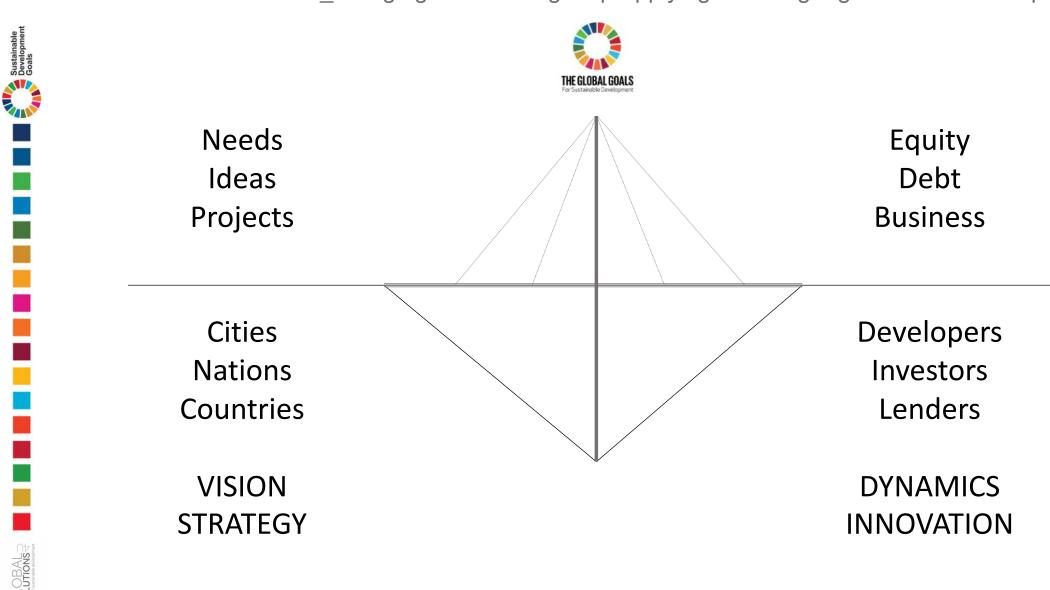
Cities
Nations
Countries

Developers Investors Lenders

VISION STRATEGY DYNAMICS INNOVATION

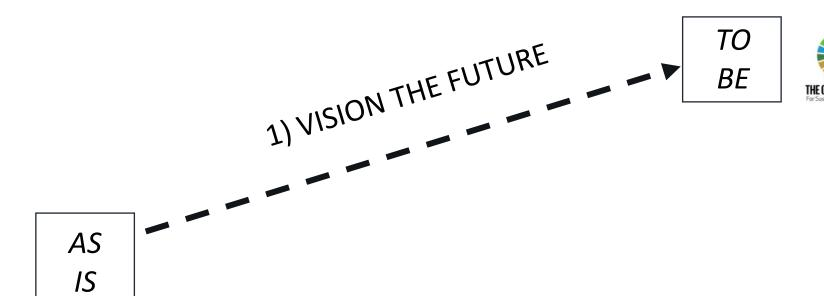




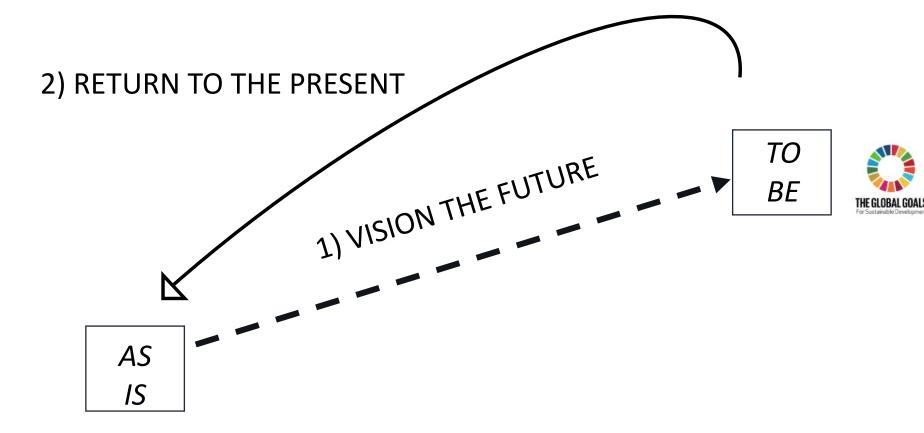




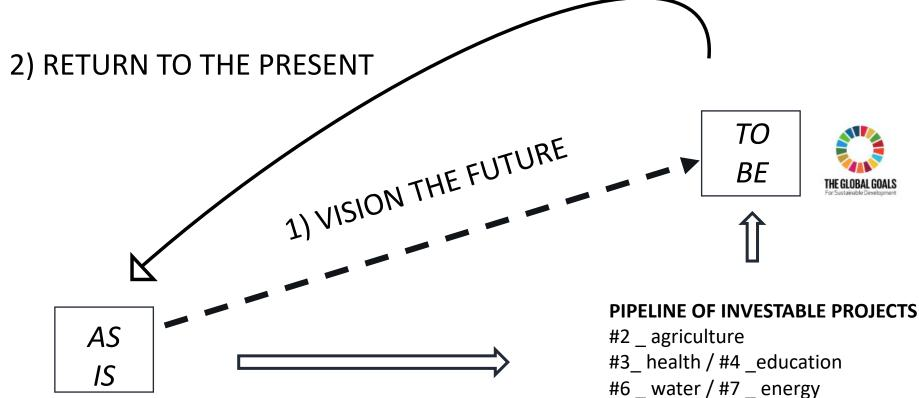












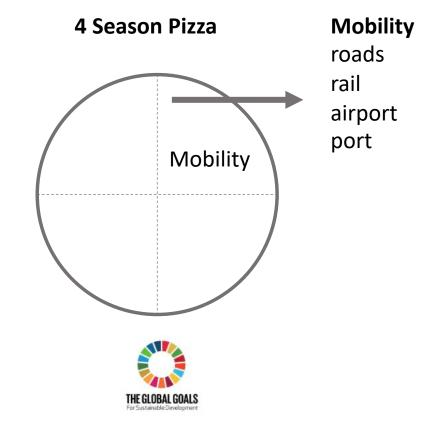
3) DEFINE PRIORITIES Implement strategies to achieve the SDGs

#9 \_ mobility #11\_ cities \_ real estate #12 \_ industry

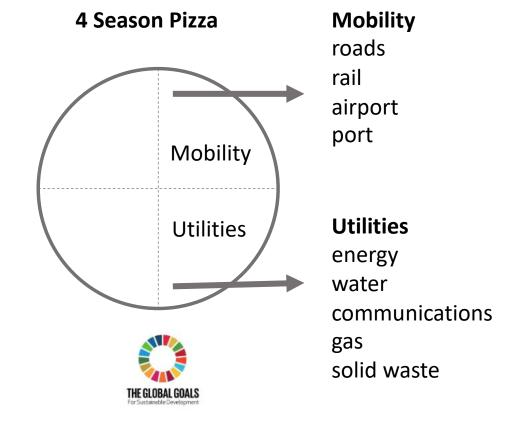




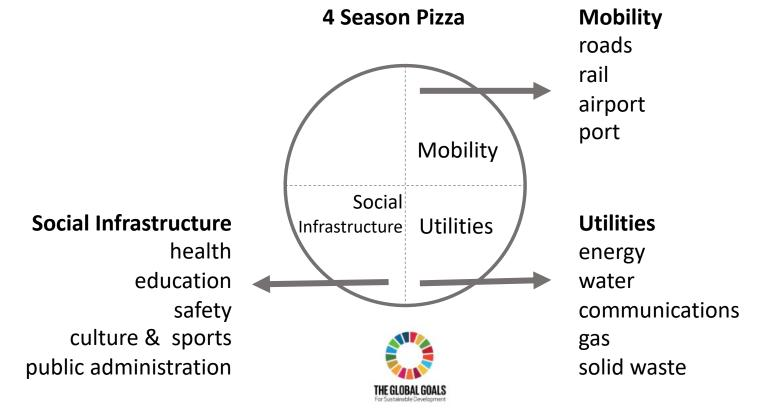












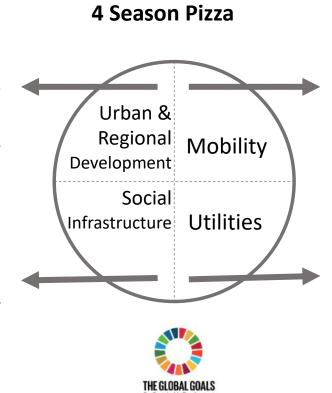






Real Estate
Housing, Services & Retail
Industry & Logistics
Agriculture,
Mining, Oil and Gas

health
education
safety
culture & sports
public administration



**Mobility** 

roads rail airport port

**Utilities** 

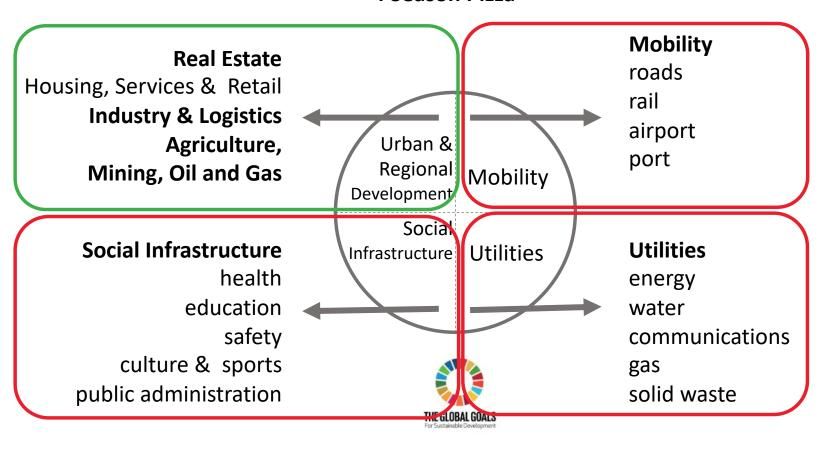
energy water communications gas

solid waste






#### **4 Season Pizza**



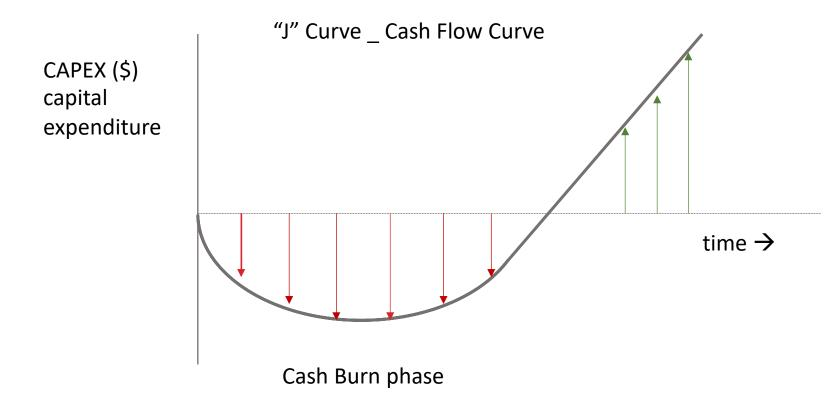
Potential Cash Positive Projects
Potential Cash Negative Projects







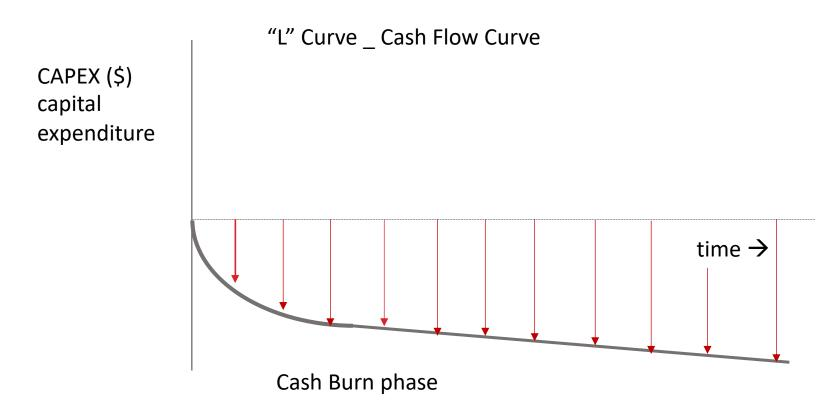




#### **Cash Positive Projects**

After Cash Burn produce Positive Cash Flow

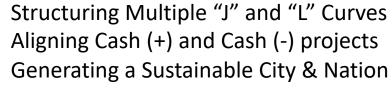






After Cash Burn do not produce Positive Cash Flow



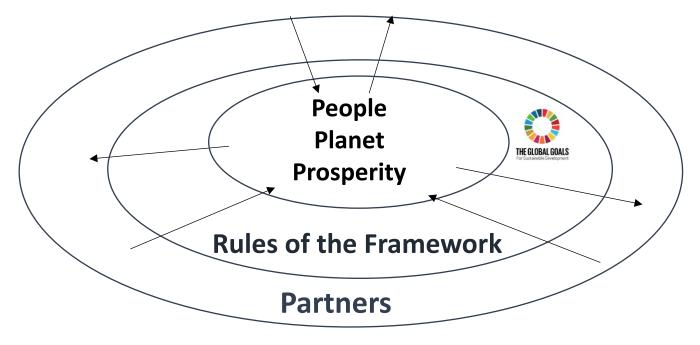












Clear operational framework with transparent rules attracts reliable partners

Reliable partners, operating under transparent rules, contribute to the clear operational framework

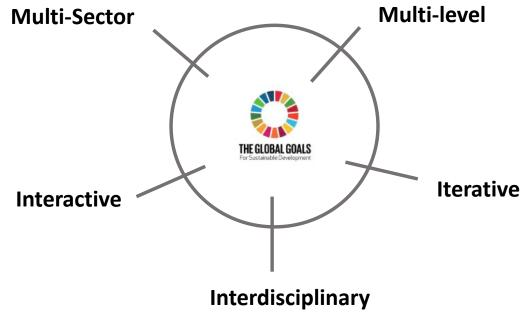






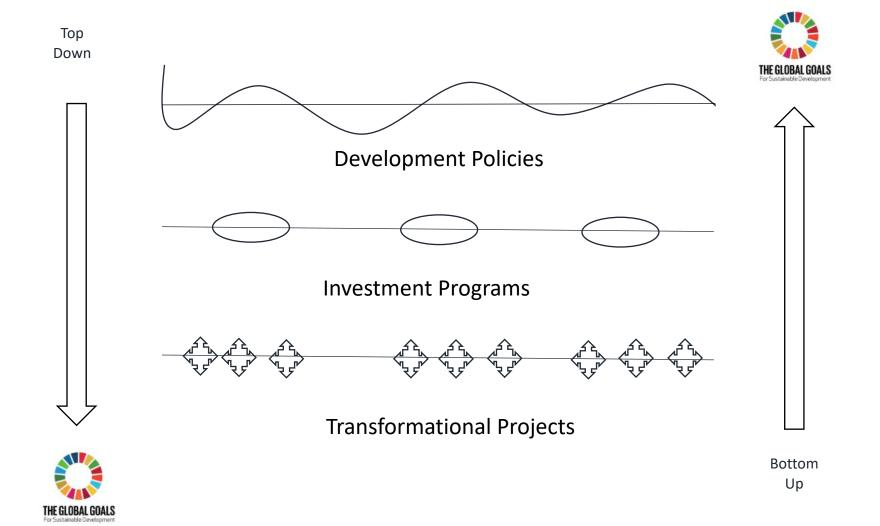


# **Round Table Approach**

















#### Asset Life Cycle Gate 1 Gate 2 Gate 3 Gate 4 Gate 5 CONCEPT **VIABILITY NEGOTIATION CONSTRUCTION EXPLORATION** • Definition of the need **Detailed Studies:** Feasibility (technical, Construction Project Provision of Public and the ambition social and Financial, Legal, Management Services • How the idea can be environmental Social, Environmental Financial Management Operation & possible) and Viability **Closing of Contracts** transformed into a Social Management Maintenance sustainable and (economic and Environmental Asset Management financially possible) investable project Management studies Due diligence Go/No Go? Go/No Go

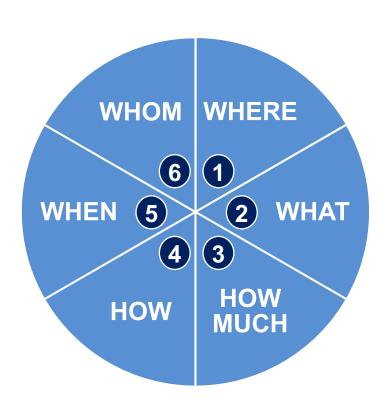




#### **Project Book builds up information in 6 dimensions**

- WHERE/Context
  Country, Nation, City, Population, Government, SOEs, pathologies, ambitions, vision 2030, GDP, GINI, HDI
- WHAT/Product
  Description of the infrastructure, purpose, public service to be provided by the asset in the system
- HOW MUCH/Budget
  Global Investment Values, CAPEX, OPEX, Payback Period, Financing and Funding, IRR, NPV, Equity/Debt Ratio, Value for Money, Value for People, Value for Planet
- HOW/ Transformation & Impact
  Transformation & Value Creation Process, People & Planet Impact
- WHEN/Milestones

  Key delivery dates, historic of projects, future dates influencing the project (elections), International commitments SDGs
- Main stakeholders on the decision, influence, implementation making process



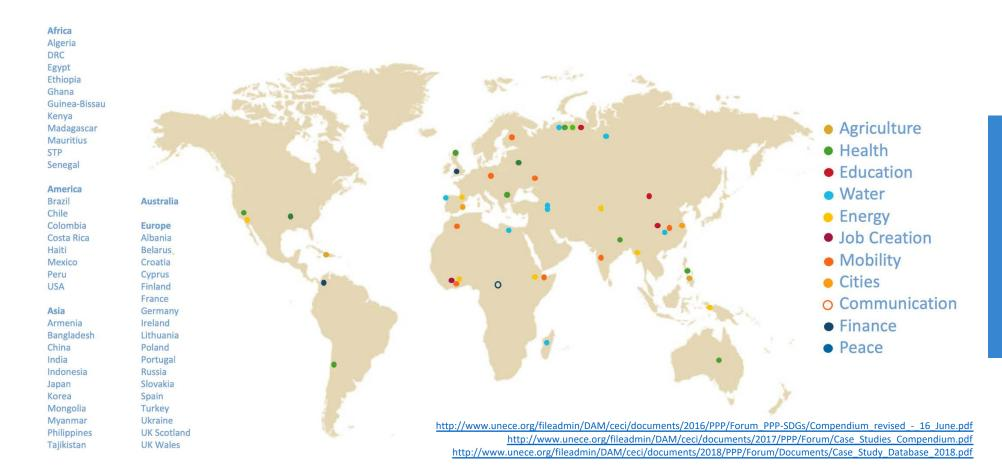









# **People-first PPP Case Studies**



Compendium
of People-first
PPP
120 Case
Studies
from
57 countries
covering the
17 SDGs







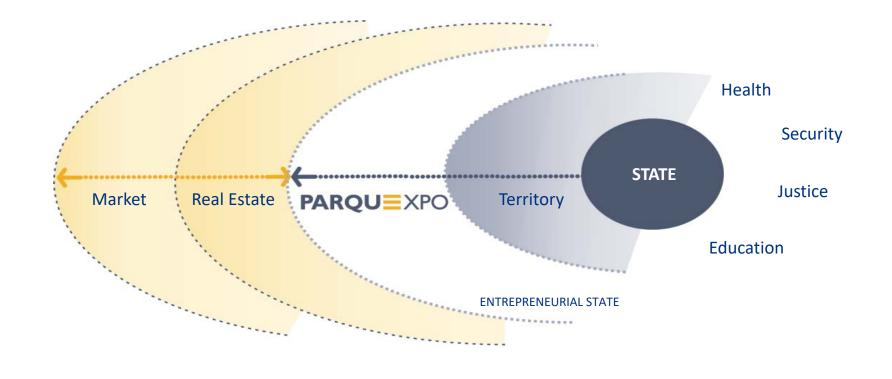


# **People-first PPP Case Studies**

Public Strategy | Private Dynamics

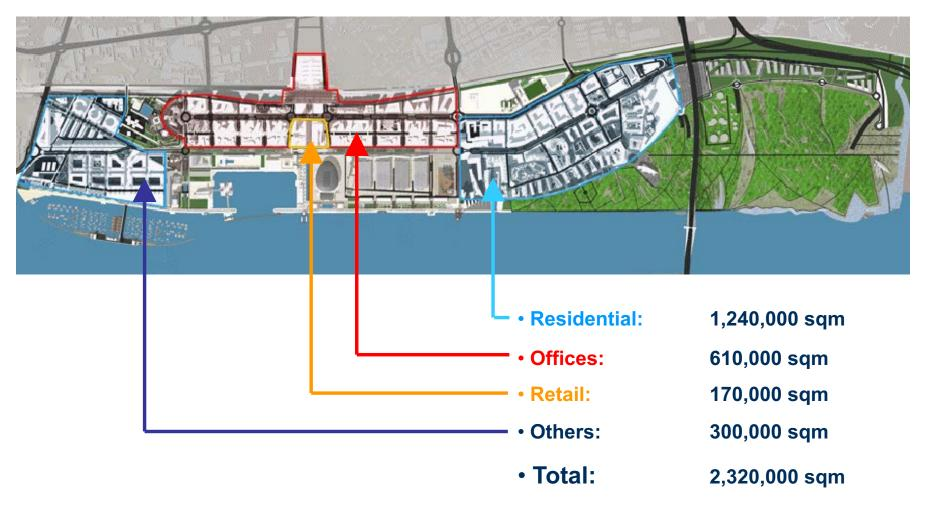
•••••• State economic range of intervention

Private economic range of intervention



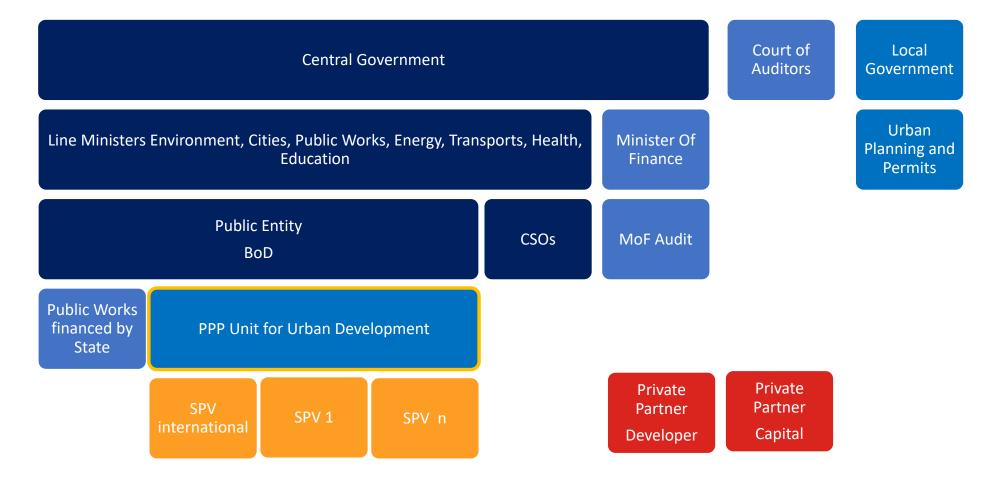






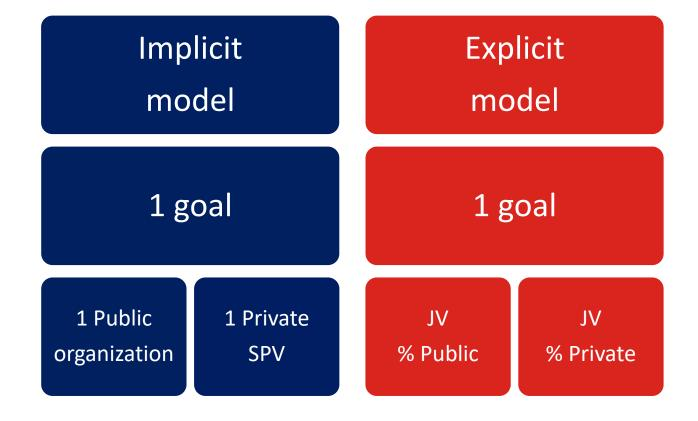






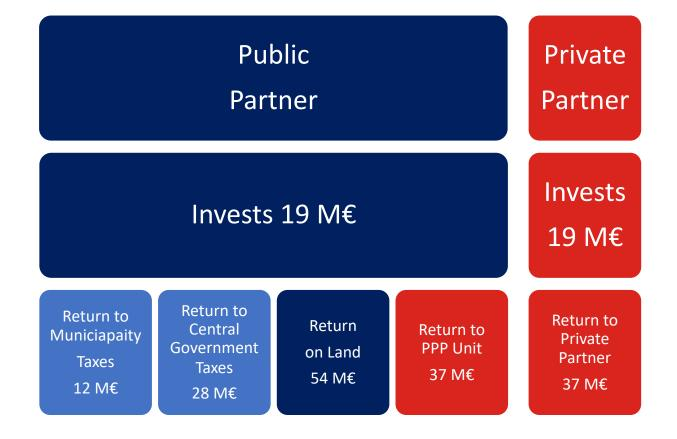










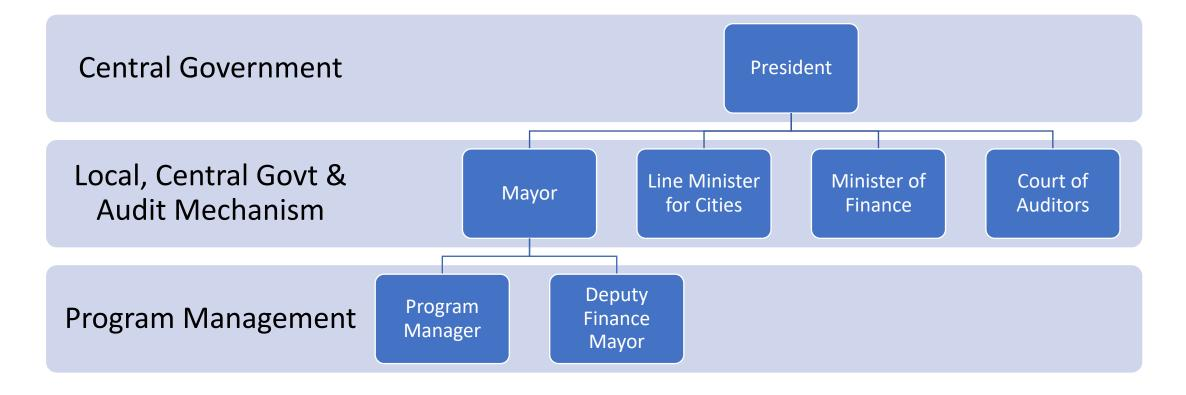






#### **Draft Program Organization Chart**



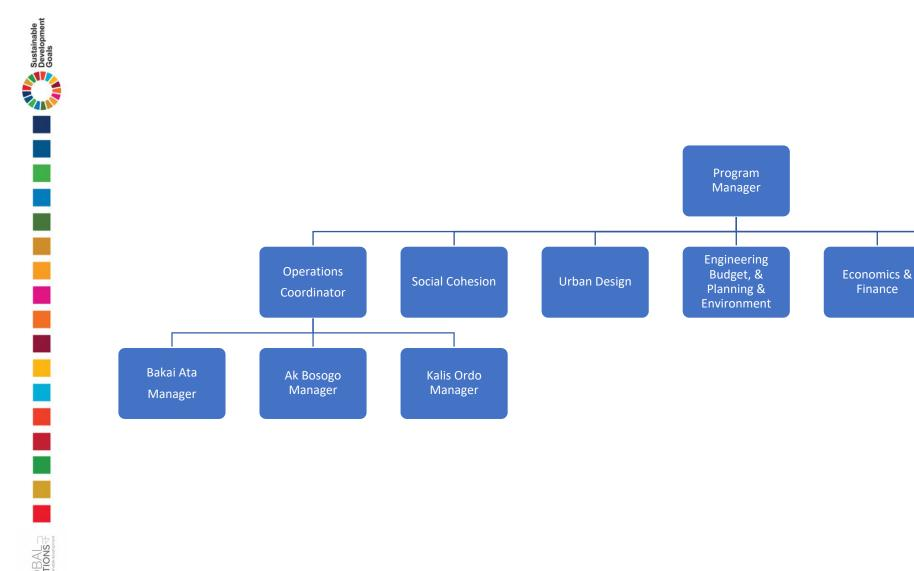






#### **Draft Program Organization Chart**

Legal & Permit





Marketing &

Communication



#### **Program Management Team**



**Social Cohesion** 

Poverty, Jobs, Education, Health & Quality of Life **Urban Design** 

Land
Management,
Zoning &
Building Capacity

**Engineering** 

Budgeting & Planning

Construction & Operation

**Eco-footprint** 

Economics & Finance

Grants, Equity, Debt & Guaranties **Legal & Permits** 

Legal Framework

Design &
Management of
Delegated
Powers

Marketing & Communication

Stakeholders Support





Next steps for discussion and definition of timings:

- Develop the AS IS (build up on top of information presented) (Program Manager)
- Develop Database of Residents, Employement needs, abilities, opportunities (Sociology)
- Develop the TO BE (vision and objectives) (President, Mayor, Program Manager)
- Develop Pipeline of Projects (Urban Design and Engineering)
- Define Priorities (Program Manager)
- Balance Cash Positive with Cash Negative (Engineering & Marketing)
- vii. Develop Database for Budget and Planning (costs and delays) (Engineering)
- viii. Develop Database of needs and local entrepreneurs able to provide solutions (Engineering)
- Develop Database for Asset Investment on Urban Development (Legal)
- Develop Database of Investors and Lenders Equity, Debt & Guaranties (Finance)





### **Pipeline of Projects cash positive and negative**

Sustainable	Goals







Pipeline of Projects	Capital Expenditure	Operational Expenditure	Revenue Stream
Mobility Transport projects including roads, bikelanes, parking plots, bus stops and terminals, rail and railway stations			
<b>Utilities</b> Stations, Plants and Networks including power, district heating, wifi, water, wastewater, solidwaste			
Social Infrastructure Education, health, police, firestations, and social housing			
Real Estate Housing, retail, services, logistics and industry			



Global Solutions (Cascais)
Founder and Managing Partner;
United Nations Economic Commission for Europe (Geneva)
Business Advisory Board;
SDGs Task Force Leader for PPPs;
Tsinghua University (Beijing)
Contributing Specialist for PPPs;
IESE Business Scholl & Iberdrola (Barcelona)
Business Advisory Board for SMART CITIES;
ESAI MBA Urban Renewal and Cities of The Future (Lisbon)
Founder and Coordinating Professor;
École des Ponts et Chausses \_ Paris Tech (Paris)
Visiting Professor at the Advanced Masters in Infrastructure Project Finance;
Université de Genève
Module Coordinator in How to Localize the SDGs



Obrigado,

Pedro Neves pedroneves@globalsolutions4u.com

Harvard Business School (Cambridge)
Private Equity & Venture Capital;
TCN Academy (Utrecht)
Asset Management & Asset Development;
Universidade Católica Lisboa (Lisbon)
Business Administration;
Bouygues Academy (Paris)
Project Management;
Imperial College (London)
Petroleum Engineering;
Faculdade Engenharia Universidade do Porto (Porto)
Mining Engineering;



