

# Basel Convention on the control of transboundary movements of hazardous wastes and their disposal

Ms. Carla Valle-Klann
Programme Officer
UNEP - Secretariat of the Basel Convention

April 2012



#### Introduction to the Basel Convention

- The Basel Convention on the Control of Transboundary Movements of Hazardous Wastes and their Disposal
- Adopted in May 1989
- Came into force in May 1992
- 179 Parties as of March 2012



#### Main Goals of the Convention

- To protect human health and the environment against the adverse effects, which may result from the generation, transboundary movement and management of hazardous wastes and other wastes.
- Reducing the transboundary movements of hazardous wastes, minimizing the quantity and hazardousness of wastes generated and ensuring their environmentally sound management, and assisting developing countries in environmentally sound management of the hazardous wastes, and other wastes.





### Food for thought



- UNEP estimates, the total quantities of hazardous wastes generated annually worldwide are about 250 million tonnes
- In 2006: 21 Parties to the Basel Convention reported generation of household wastes of 80 million tonnes
- Between 14 to 20 million PCs become obsolete every year in the United States
- A "new" hazardous waste problem confronting the world today is how to handle end-of-life equipment which may be containing hazardous substances
- In 2011, there were about 6 billions mobile subscribers in the world (87% of the world population)



### **National Reporting Mandate**

- Article 13(3) of the Basel Convention
- The information to be transmitted is specified under 13(3)(a) to 13(3)(i).
- The Parties, consistent with national laws and regulations, shall transmit, through the Secretariat, to the Conference of the Parties, before the end of each calendar year, a report on the previous calendar year (e.g. 31/12/2011 for the 2010 report)
- The focal point of the Basel Convention is responsible for receiving and submitting information requested under Article 13



# National Reporting: COP6 adopted format

- Part I: status of information (MS Word)
- Part II: annual reporting
  - Section A (MS Excel)
  - Section B (MS Word)



#### Guidance available

- 1 Programe Officer that manages the processing of the data, provides training and support to the Parties
- Manual for the Parties on how to fill-in the questionnaires (in the 6 UN languages)
- Guidance Document on Improving National Reporting:
  - Details the processes for the Parties in order to be able to send national reports (proposed by the Implementation and Compliance Committee of the BC; in the 6 UN languages)
- New documents and proposals of online training discussed at the COP10 (17-21 October 2011)



#### Part I: status of information

- Focal Point and Competent Authority
- Wastes controlled
- Restrictions on transboundary movements
- Control procedure
- Reduction and/or elimination of the generation of hazardous wastes and other wastes
- Reduction of the amount of hazardous wastes and other wastes subject to TBMs
- Information on effects of generation, transportation and disposal of hazardous wastes or other wastes on human health and the environment.



### Part I (cont.)

- Bilateral, multilateral or regional agreements
- Disposal facilities
- Recovery facilities
- Sources of technical assistance
- Sources of financial assistance



#### Part II: Section A

- Data on export of hazardous wastes and other wastes
- Data on import of hazardous wastes and other wastes
- Data on generation of hazardous wastes and other wastes



#### Part II: Section B

- Disposals which did not proceed as intended
- Accidents occurring during the transboundary movements and disposal of hazardous wastes and other wastes



# Data on transboundary movements of HW and OW (Tables 6 and 7)

- Hazardous wastes
  - Article 1(1)a wastes (Y1-Y18 and Y19-Y45)
  - Y code
  - Annex VIII
  - Article 1(1)b wastes
  - Mixed wastes (multiple Y codes, or undefined)
- Other wastes (Y46-Y47)

Note: the Secretariat excludes wastes not covered under BC scope



# Data on transboundary movements of HW and OW (Tables 6 and 7)

- Hazardous characteristics
  - UN class, H code, characteristics
- Amount exported/imported
- Country of destination/country of origin
- Transit country
- Final disposal operation (D-codes)/recovery operation (R-codes)



## Table 6 template

	A	В	С	D	E	F	G	Н		J	K
1	PART II: ANNUAL REPORTING										
3											
4		SECTION A									
5	TABLE 6										
6		Export of hazardous wastes and other wastes in 2010									
7 8	Total am	Total amounts exported:									
9	Total amount of hazardous wastes under Art. 1(1)a (Annex I: Y1 - Y45) exportedin metric tons.										
10	Total amount of hazardous wastes under Art. 1(1)b exportedin metric tons.										
11	Total amount of other wastes exported (Annex II: Y46 - Y47)										
12											
13	Category of waste			Hazardous characteristics <sup>3</sup> (Anne <b>x</b> III)							
14	Annexes I and II 1		e UN			Amount			Final disposal	Recovery	
15	Y code	♥aste Streams/ wastes having as constituents <sup>2</sup>	AIII ,	class	code 3	Characteristics 3	exported (metric tons)	Country/countries of transit 4	Country of destination	operation (Annez IV A) D code	operation (Annez IV B) R code
16											
17											
18											
19											
20											



### Data on generation of HW and OW

- Table 8A
  - Generated amounts separately for hazardous wastes and other wastes
  - Differentiation between Article 1(1)a and Article 1(1)b wastes amounts
- Table 8B (optional!!)
  - Generation by Y-codes



## Table 8B template

	Α	В	1	J	K	L	M		
1	_	PART II: ANNUAL REPORTING							
3	-								
4	-	SECTION A							
5	-	TABLE 8B							
6	Generation of hazardous wastes and other wastes by Y-categories in 2010								
7									
8	If possible, please fill in the quantities for the categories Y1 - Y47								
	CATECODIES								
9									
10		Woods streets (Americal Convention)	2006	2007	2008	2009	2010		
11	Y1	Waste streams (Annex I to Basel Convention) Clinical wastes from medical care in hospitals, medical centres and clinics	2000	2007	2000	2003	2010		
12	Y2	Wastes from the production and preparation of pharmaceutical products							
14	Y3	Waste pharmaceuticals, drugs and medicines							
15	Y4	Wastes from the production of biocides and phytopharmaceuticals					<u> </u>		
16	Y5	Wastes from the manufacture of wood preserving chemicals					Ÿ——		
17	Y6	Wastes from the production, formulation and use of organic solvent							
18	Y7	Wastes from heat treatment and tempering operations containing cyanides							
19	Y8	Waste mineral oils unfit for their originally intended use							
20	Y9	Waste oils/water, hydrocarbons/water mixtures, emulsion							
21	Y10	Waste substancescontaining or contaminated with PCBs, PCTs, PBBs							
22	Y11	Waste tarry residues from refining, distillation and any pyrolytic treatment							
23	Y12	Wastes from production of inks, dyes, pigments, paints, etc							
24	Y13	Wastes from productionresins, latex, plasticizers, glues, etc							
25	Y14	Waste chemical substances arising environment are not known							



#### Processes at the SBC

- Step by step with the national reporting database
  - Basic verification on completeness, right year, etc
  - Data is copied into the SBC national reporting database (verifications are done)
  - Data is transferred to the SBC website
    - Online data base
    - Compilations
      - Status by date of submission
      - Status on completeness
      - Country Fact Sheets every three years
    - The following year uses the latest data in the pre-filled questionnaires



### Verifications done by the SBC

- Interaction with focal points seeking clarifications
- Ensure pre-filling of corrected/updated data
- Carry-out quality control
  - Correctness of data
  - Completeness of data
  - Consistency over the years



### Issues faced with the questionnaires

- SBC perspective
  - Late and incomplete reports
  - Wrong reports
  - Information transmitted in the national reporting questionnaire, through the focal point will also be considered notified (e.g. notification on national definitions and on import/export prohibition) – new!
  - Legislation text not (always) transmitted with national report
  - Lack of quick clarifications from the Parties
  - Old technology used and many manual steps



# To improve data quality at the national level

- Standardize data collection and methodologies
- Put in place procedures for data processing
- Increase quality checks/quality control before submission to the secretariat



#### National Reporting: latest submissions

Country	Latest Report
Albania	2007
Armenia	2009
Azerbaijan	2010
Belarus	2007
Bosnia and Herzegovina	2009
Croatia	2010
Georgia	2010
Kazakhstan	2010
Kyrgyzstan	2009

Country	Latest Report			
The FYR of Macedonia	2003			
Moldova	2009			
Montenegro	2010			
Russia	2007			
Serbia	2009			
Tajikistan	Not a Party			
Turkmenistan	2003			
Ukraine	2010			
Uzbekistan	2010			

Note: the latest report to be submitted to the SBC was due in 31/12/2011, for the year 2010.

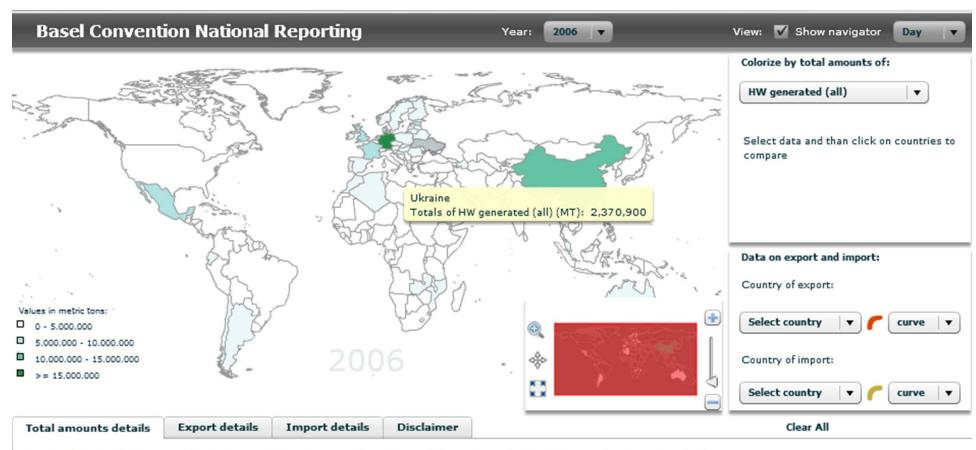


### Present and future steps

- Plans to improve the national reporting system to be more similar to the one used by the Stockholm Convention (synergies decisions)
- Create a working group with the Stockholm Convention to discuss the possibilities of cooperation at the national level and at the Secretariats on data collection
- In the long term perspective, the Secretariat aims at creating tools to analyze the data in a more dynamic and interactive way
- Launch of a new tool for data visualization soon for BC



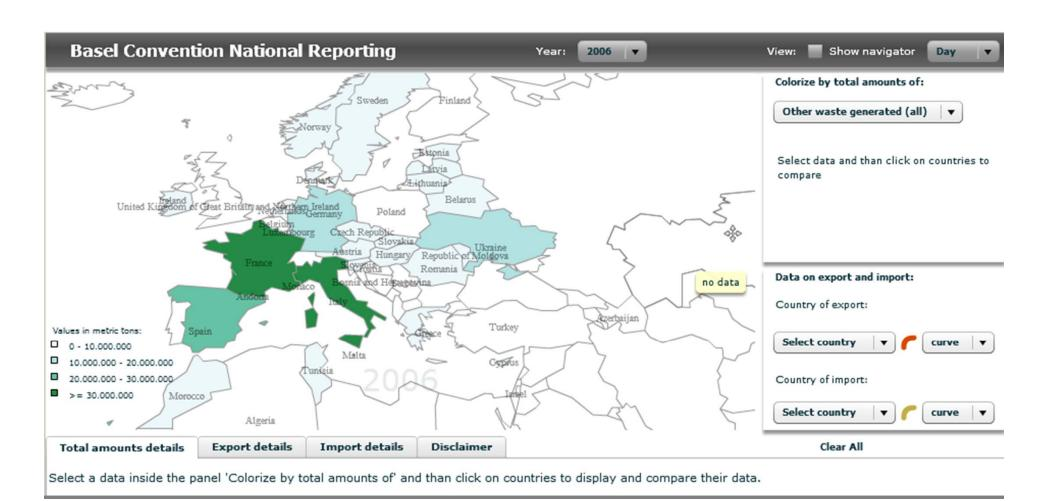
# Example of data on generation of HW



Select a data inside the panel 'Colorize by total amounts of' and than click on countries to display and compare their data.

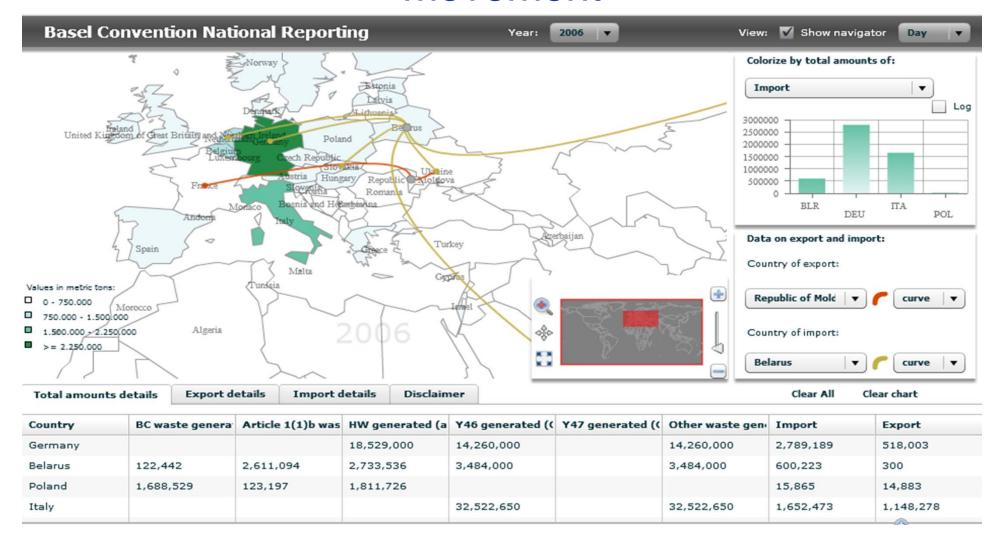


# Example of data on generation of OW





# Example of data of transboundary movement





#### **BC** publications

(available on the website)

#### Publications related to National Report

- Manual of transmission of information.
- Guidance Document on Improving National Reporting by Parties to the Basel Convention
- Waste without frontier
- Benchmark document

#### Other references

- Manual on the Implementation of the Basel Convention
- Revised versions of the forms for the notification document and the movement document and related instructions
- The Guide to the Control System
- The Model National Legislation
- The Check list for the Legislator
- The Methodological Guide for Undertaking National Inventories under the Basel Convention



# Ms. Carla Valle-Klann Programme Officer Secretariat of the Basel Convention

carla.valle@unep.org

Thank you!!!