

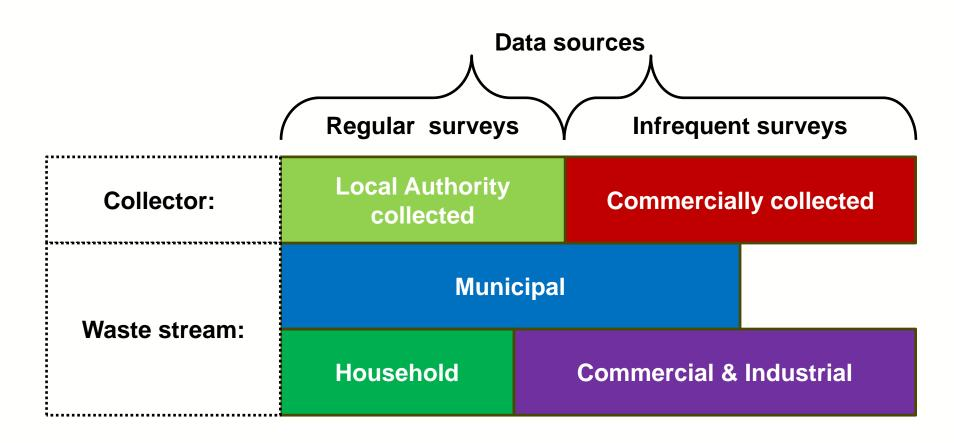
Municipal waste in England

David Lee

Waste Statistics Team, Defra

Sources and Sectors





Excludes: Construction and Demolition, Mining waste

Local Authority Collected Waste



- WasteDataFlow (www.wastedataflow.org)
- Quarterly data from 430 UK LAs
- Covering generation and treatment
- Ongoing since 2006
- Widely established as the national dataset

Who does what?



SKM:

management, validation, helpdesk

EA: validation, audit

Defra:

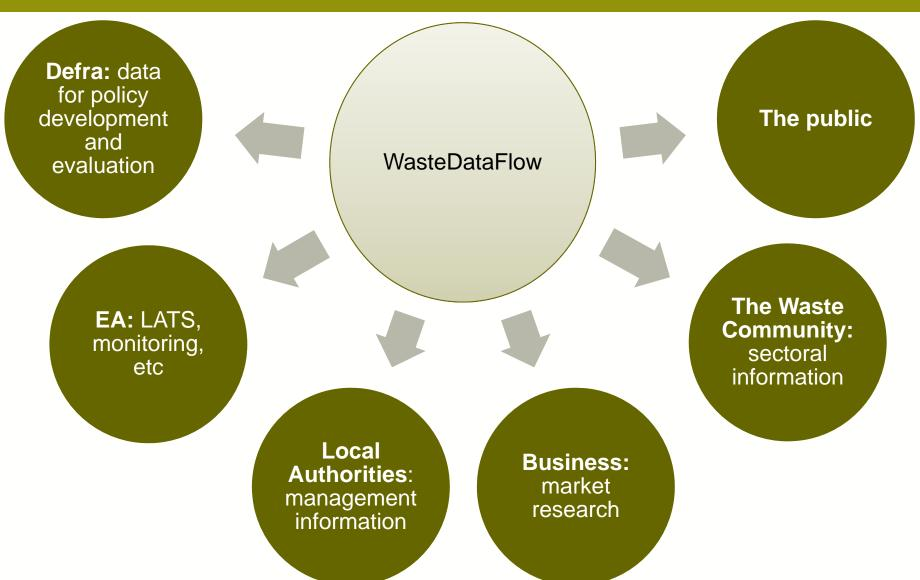
ownership, coordination with other countries

WasteDataFlow

Local
Authorities:
data entry

Who uses WDF data?

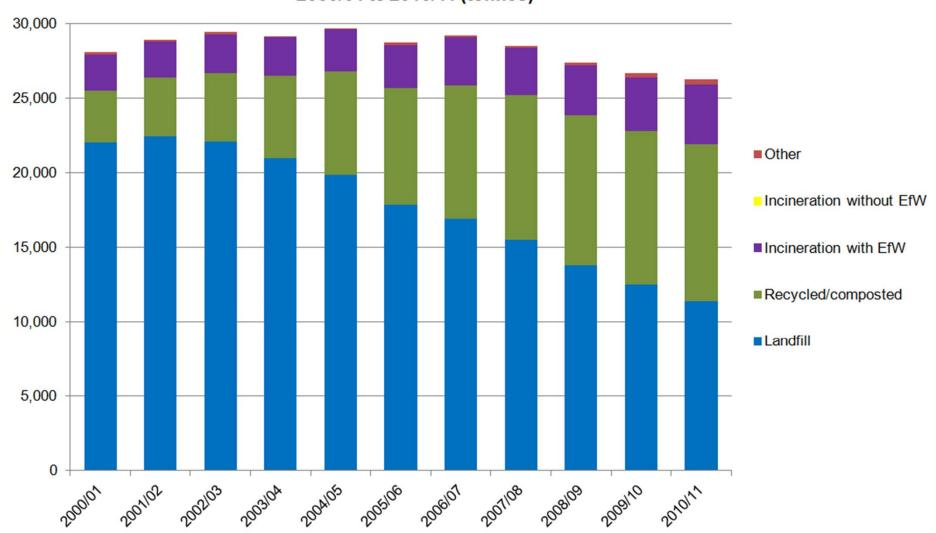




Results

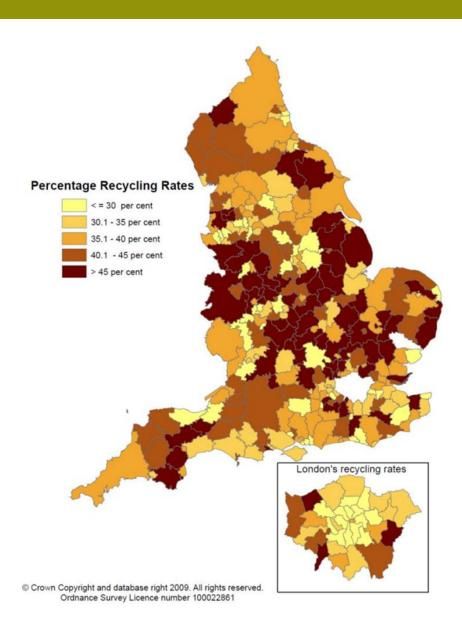


Local Authority Collected Waste Management Methods in England 2000/01 to 2010/11 (tonnes)



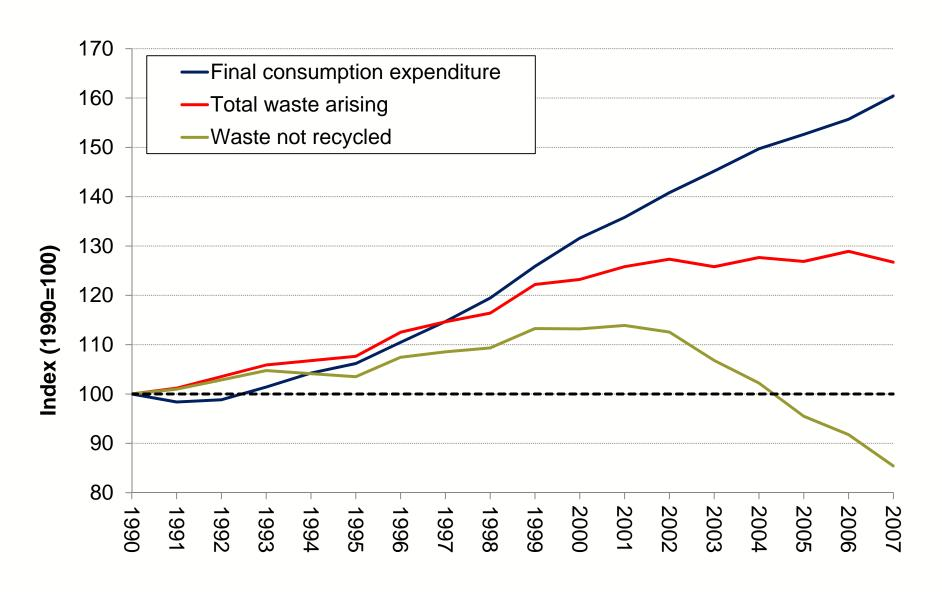
LA recycling rates





Household final consumption expenditure and waste arising, UK 1990-2007





Results



UK Business and Local Authority Collected Waste

All waste 91,809

MSW non MSW 29,722

C&I LACW 59,350 32,459

MSW non MSW MSW 30,827 28,523 31,260

Policy Landscape – changing world



- More focus on non-household
- New priorities and demands:
 - Carbon Budgets
 - Waste Prevention
 - Materials
 - Infrastructure/Finance
- Behaviour change

Q&A questions



- Sources
- Availability
- Validation
- Methodologies
- Comparability/reporting

Thank you



David Lee

+44 (0)20 7238 4852

david.j.lee@defra.gsi.gov.uk