

Statistics on Public Transport 11-13/6/2018 in Sweden

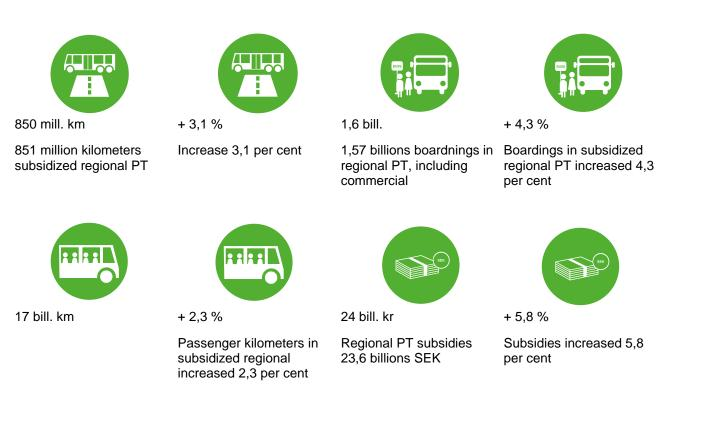


Content

- About our statistics on Public Transport
- Bus and Coach statistics
- Socially vulnerable areas



About our statistics on Public Transport





About our statistics on Public Transport

- Sources are a questionnaire and time-table data
- Main respondents are regional public transport authorities
- Commercial operators get a shorter questionnaire
- Population determined from time-table data



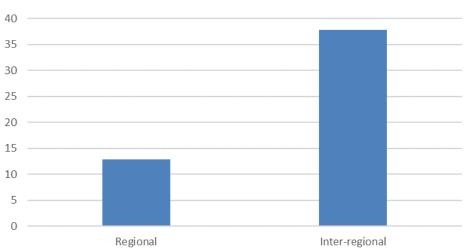
Bus and Coach statistics

- Not mandatory
- Problems with non-response
- We will re-opening process to make it mandatory
- Good knowledge about planned vehicle kilomters and departures



Bus and Coach statistics

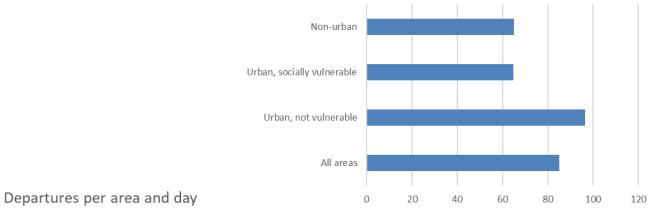
• 616 million planned bus-kilometers in subsidized regional PT



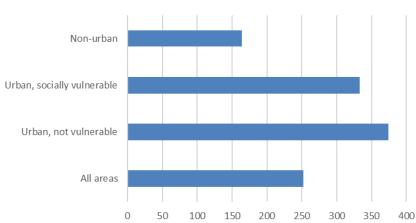
Planned commercial million bus-km:s



Socially vulnerable areas



Departures per inhabitant and year





Thanks for your attention!