

# Global Technical Regulation No. 16 (Tyres)

IWG Tyre GTR Proposal for Amendment No. 2 (phase 2A)



### **Amendment Categories**

- 1. Alignment of the provisions with the most recent developments in UN Regulations
- 2. Alignment to scope and clarifications
- 3. New Harmonized Provisions
- 4. Reference Inflation pressure
- 5. Measuring Rim (TYREGTR-17-09)
- 6. Administrative
- 7. Editorial



## 1. Alignment of the provisions with the most recent developments in UN Regulations

#### **Definitions, specifications, markings**

ECE/TRANS/WP.29/2016/51 (R30) Removal of the repetitions of the word 'Pneumatic'

ECE/TRANS/WP.29/2016/52 (R54) Modified Definition of "Brand name/trademark", "Manufacturer", "Trade description/commercial name"

ECE/TRANS/WP.29/2016/60 (R117)

ECE/TRANS/WP.29/2016/52 (R54) The inscription "M+S", "M.S.", "M&S", "M-S", or "M/S", in characters not less than 4 mm high, if the tyre

is a snow tyre or if the tyre is a special use tyre;

Drum Speed in kmph ipo rpm for R54 Endurance test program

High Flotation table update

ECE/TRANS/WP.29/2017/105 (R30) The inscription M+S or M.S or M&S if the tyre is classified in the category of use "snow tyre" or if the tyre

is classified in the category of use "special use tyre"

ECE/TRANS/WP.29/2016/51 (R30) Section Width, Outer Diameter Calculation and Specification

Nominal Rim Diameter code table update



## 2. Alignment to scope and clarifications

#### **Examples**

#### Removal from the scope of:

- Special Tyres (ST) for trailers in highway service;
- LT or C tyres with tread-depth of greater than or equal to 14.3 mm (18/32 inch)

Rationale: "ST" for trailers and LT/C with tread depth .ge. 14.3mm are regulated under FMVSS §571.119 which covers "New pneumatic tires for motor vehicles with a GVWR of more than 4,536kilograms(10,000pounds) and motorcycles." Therefore out of the GTR scope as defined in 1.1

#### **General Clarifications**

Procedure to assess the flat tyre running mode of passenger car run flat tyres



## 3. New Harmonized Provisions

#### **Tyre Dimensions**

Addition of new harmonized provisions for physical dimensions of LT/C tyres (new Section 3.20; old Sections 3.20 & 3.21 to be deleted)

#### Subdivision in 3 categories:

Physical dimension for metric sizes (excluding all sizes listed in Annex 6)
Most stringent requirements from FMVSS 139/R54 retained

Physical dimension for high flotation sizes (excluding all sizes listed in Annex 6)
Requirements as per WP.29/GRRF/2018/5 amended by GRRF-86-26,
subject to approval by GRRF and adoption by WP.29

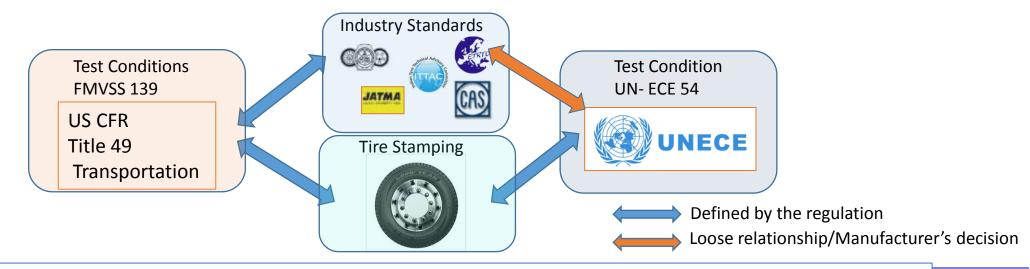
Physical dimension for sizes listed in annex 6 (Legacy)



## 4. Reference Inflation Pressure

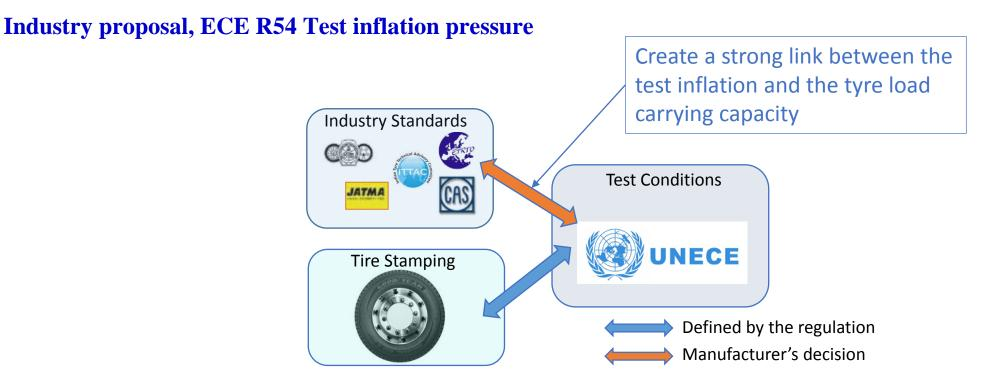
### Regulation ECE R54 and FMVSS Pressure: Test/Stamping/relationship to Load Carrying Capacity

FMVSS -139		ECE-R54
Defined in reference to the Load Range, based on the Inflation Pressure corresponding to the maximum load rating marked on the tire;	Regulatory test pressure	Manufacturer's declaration;
Inflation Pressure associated with the maximum load rating	Sidewall Pressure Marking	Test pressure
Maximum Load Rating to be not less than the lowest of the published standards	Link with Industry standards	THEORETICALLY: No linkage required; IN PRACTICE: Usually equals the inflation pressure prescribed by a standards organization





### 4. Reference Inflation Pressure



#### **Proposal:**

2.56 Reference Test Inflation Pressure applicable for LT/C tyres is the <u>minimum</u> cold inflation pressure for the maximum load carrying capacity of the tyre. [for single application]



## 4. Reference Inflation Pressure

#### **Remaining issue: Tire Marking**

**Option 1:** keep in the Technical Prescription the two markings and CP's to decide which one(s) they want to implement

#### 3.0 Requirements

- 3.3. Other Sidewall markings
- 3.3.5. In the case of LT or C type tyres, the maximum load rating and corresponding inflation pressure of the tyre, shown as follows:

```
"Max load single ___kg (___lb) at ___kPa (___psi) cold";

"Max load dual ___kg (___lb) at ___kPa (___psi) cold".

For LT and C type tyres rated for single fitment only, mark as follows:

"Max load ___kg (___lb) at ___kPa (___psi) cold".
```

3.3.11. In the case of LT or C type tyres, an indication, by the "PSI" index, of the inflation pressure to be adopted for the load/speed endurance tests. A table showing the relationship among "PSI" and "kPa" units is listed in Annex 4.

#### **Option 2:** Harmonize the markings



### 5. Measuring Rim

#### **Definition and Specification**

2.41. "Measuring rim" means an actual rim of specified width as defined by one of the standards organizations as specified in Annex 7, on which the tyre is fitted for measuring the physical dimensions;

A unique Rim width

3.5.3. The theoretical section width shall be calculated by the following formula: S = SI + K(A-AI), ... Any Rim width A is the width (expressed in mm) of the measuring rim, as declared by the manufacturer;

- 3.11. High speed performance test for passenger car tyres
  3.11.4.1. Mount a new tyre on the test rim specified by the manufacturer as the "measuring rim and test rim".

  Any Rim Width
- 3.22. Tyre rolling resistance test
   3.22.3.2. Measuring rim (see Annex 9)
   The tyre shall be mounted on a steel or light alloy measuring rim, as follows:

(a) For Class C1 tyres, the width of the rim shall be as defined in ISO 4000-1:2010;

(b) For Class C2 and C3 tyres, the width of the rim shall be as defined in ISO 4209 1:2001. In cases where the width is not defined in the above mentioned ISO Standards, the rim width as defined by one of the standards organizations as specified in Annex 7 may be used."

A unique Rim width

Inconsistent usage of the term 'Measuring rim'



### 5. Measuring Rim

#### Reference

- Rim widths are defined in the GTR No. 16 in reference to:
  - Standards organizations

eg 2.41. "Measuring rim" means an actual rim of specified width as defined by one of the standards organizations as specified in Annex 7, on which the tyre is fitted for measuring the physical dimensions;

- ISO

eg 3.22.3.2. The tyre shall be mounted on a steel or light alloy measuring rim, as follows:

- (a) For Class C1 tyres, the width of the rim shall be as defined in ISO 4000-1:2010;
- (b) For Class C2 and C3 tyres, the width of the rim shall be as defined in ISO 4209

1:2001.

- Annex 9 of Tyre GTR

*Measuring rim width:* 

Class C1 tyres

The measuring rim width Rm is equal to the product of the nominal section width SN and the coefficient K2:

 $Rm = K2 \cdot SN$ 



### 5. Measuring Rim

#### **IWG Proposal**

- Remove the concept of 'measuring rim' in the sense of rims on which a test is to be performed from GTR and replace it by 'test rim' in line with the ISO definition.
- New definition of test rim: "test rim: rim on which a tyre is fitted for testing" in line with ISO: 4223-1 2002 para 8.8
- New definition of "measuring rim width: specified rim width as defined in Annex 9 on which the tyre is fitted for measuring the physical dimensions"
- Introduce for each test of the GTR a paragraph defining the test rim to be used.
- Remove the references to ISO 4000-1 and 4209-1 from the main text of R117 annex 6, 2.2 and GTR 3.21.3.2, since the measuring rim width is given in an annex in the annex (9).
- Update the Annex 9 of the Tyre GTR with the relevant content of ISO 4000-1 and 4209-1 defining the approved rims and the measuring rim widths.

Proposal brings clarity and coherence to the Tyre GTR text without changing the technical provisions intent



### 6. Administrative

### 7. Editorial

### **Examples (administrative)**

3.3.1.2.3.3.1. In the case of LT and C type tyres, the words "Load Range" or "LR" followed by the letter designating the tyre load range "B, C, D, or E". This marking is at the discretion of the Contracting Parties implementing the GTR 16.

Reason: Relevance to the 98 agreements.

Removal of type approval related references

#### **Example (Editorial)**

- 3.15.3.2.Increase the load until the bead unseats or the applicable value specified in paragraph 3.15.1. is reached.
- 3.15.3.3. Repeat the test at least four places equally spaced around the tyre circumference.
- 3.15.3.4.Increase the load until the bead unseats or the applicable value specified in paragraph 3.15.1. is reached.
- 3.15.3.5.Repeat the test at least four places equally spaced around the tyre circumference.



## **IWG working Document on Technical Prescriptions**

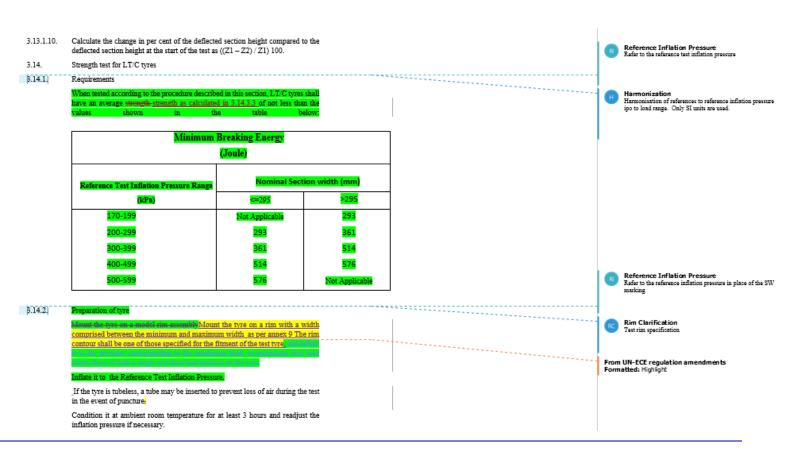
#### **Colour code:**

Green: IWG proposal

Yellow: IWG work in progress

#### Markups by categories

- Scope alignment and clarifications
- Harmonization
- From UN-ECE regulations amendments
- Reference Inflation Pressure
- Rim Clarification
- Administrative
- Editorial





# Thank you for your attention