
RDW



# Explanation in pictures to Doc -/GRSP/2017/39

# Lie of belt Foldable, heightless seat cushion installed flat and for transition in car



The webbing guide influences the fixed buckle.
With a routing different from adults, special attention is needed
to effects such as narrow contact



#### Lie of belt

Example of contoured seats that will influence installation of a child seat cushion, depending of its characteristics






**RDW** 

## Lie of belt


### Parents choose (after reading manual!) different options





#### Lie of belt

Foldable, heightless seat cushion installed on R129 seat, using a generic fixed buckle!





The configuration is causing narrow contact with the hip, but also contact with the webbing guide (buckle crunch!)





Thank you for your attention

