Transmitted by the expert from GTB

Informal document GRE-68-02-Rev.2 (68th GRE, 16-18 October 2012, agenda item 5(f))

### Proposal for editorial correction to ECE/TRANS/WP.29/GRE/42

(Collective amendments to Regulations Nos. 3, 6, 7, 48, 77 and 91)

Note: Subsequent to the preparation of the proposed amendments in ECE/TRANS/WP.29/GRE/42, several editorial corrections have been identified by GTB experts. To avoid confusion these are shown below in the context of the complete original text of ECE/TRANS/WP.29/GRE/42 and comments to highlight the corrections are shown in the right -hand column. Consequently, GRE is kindly requested to consider this version, under agenda item 5(f), as a replacement for ECE/TRANS/WP.29/GRE/42.

GRE-68-02 Corr.2 (This document) contains editorial corrections following a review with the GRE secretariat to ensure that the proposal is in line with the latest state of the regulations including amendments submitted for WP29-158. These are also identified in the comments added to the right-hand column.

#### 1. **Proposals**

### A. Proposal for Supplement xx to the 06 series of amendments to Regulation No.48

Insert new paragraph 2.35. to read:

" <mark>2.35.</mark>	"H plane" means the horizontal plane containing the centre of reference of the lamp."	 Comment [G.R.D1]: This 2.35 and not 2.30 because ECE/TRANS/WP.29/2012/73
Paragraph 5.8., renumber subparagraphs and amend to read:		paragraph 2.34.
"5.8.	The maximum height above the ground shall be measured from the highest point and the minimum height from the lowest point of the apparent surface in the direction of the reference axis.	 Comment [G.R.D2]: Paragraphs 5.8.to 5.8.1, amend
	Where the (maximum and minimum) height above the ground clearly meets the requirements of the Regulation, the exact edges of any surface need not be determined.	
5.8.1.	For the purposes of reducing the geometric visibility angles, the position of a lamp with regard to height above the ground, shall be measured from the horizontal plane containing the reference axis of the lamp (H plane).	
5.8.2	In the case of dipped-beam headlamp, the minimum height in relation to the ground is measured from the lowest point of the effective outlet of the optical system (e.g. reflector, lens, projection lens) independent of its utilisation.	
5.8.3.	The position, as regards width, will be determined from that edge of the apparent surface in the direction of the reference axis which is the furthest from the median longitudinal plane of the vehicle when referred to the overall	

paragraph number is introduces

d to read:

width, and from the inner edges of the apparent surface in the direction of the reference axis when referred to the distance between lamps.

Where the position, as regards width, clearly meets the requirements of the Regulation, the exact edges of any surface need not be determined."

Paragraphs 6.5.5. to 6.5.5.2., including the figures, amend to read:

- "6.5.5. Geometric visibility
- 6.5.5.1. Horizontal angles: (see figure below)

Vertical angles: 15° above and below the horizontal for direction indicator lamps of categories 1, 1a, 1b, 2a, 2b and 5. The vertical angle below the horizontal may be reduced to 5° if the lamps are less than 750 mm above the ground; 30° above and 5° below the horizontal for direction-indicator lamps of category 6. The vertical angle above the horizontal may be reduced to 5° if the optional rear lamps are not less than 2,100 mm above the ground.

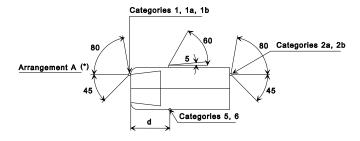
Vertical angles:  $15^{\circ}$  above and below the horizontal for direction indicator lamps of categories 1, 1a, 1b, 2a, 2b and 5.

**However:** 

- (a) \_\_\_\_\_ where a lamp is mounted below 750 mm (measured according to the provisions of paragraph 5.8.1), the downward angle of 15° may be reduced to 5°;
- (b) where an optional rear lamp is mounted above 2,100 mm (measured according to the provisions of paragraph 5.8.1) the upward angle of 15° may be reduced to 5°.

 $30^\circ$  above and  $5^\circ$  below the horizontal for direction indicator lamps of category 6.

Figure (see paragraph 6.5.)



(\*)

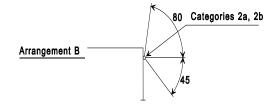
The value of 5° given for dead angle of visibility to the rear of the side direction-indicator is an upper limit  $d \le 1.80$  m (for M<sub>1</sub> and N<sub>1</sub> category vehicles  $d \le 2.50$  m).

For M1 and N1 eategory vehicles, the value of 45° inward for the direction indicator lamps of categories 1, 1a or 1b, whose lower edge of the apparent surface is less than 750 mm above the ground, may be reduced to 20° under the horizontal plane containing the reference axis of this lamp.

Comment [G.R.D3]: Introduced for clarity

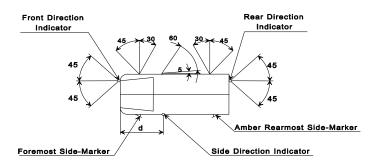
Comment [G.R.D4]: Introduced for clarity

For the direction indicator lamps of categories 1, 1a, or 1b, 2a and 2b mounted below 750 mm (measured according to the provisions of paragraph 5.8.1), the inward angle of  $45^{\circ}$  may be reduced to  $20^{\circ}$  under the H plane.



6.5.5.2. or, at the discretion of the manufacturer, for  $M_1$  and  $N_1$  category vehicles: Front and rear direction indicator lamps, as well as side-marker lamps (\*\*).

Horizontal angles: (see figure below)



(\*\*) The value of 5° given for the dead angle of visibility to the rear of the side direction-indicator is an upper limit.  $d \le 2.50$  m

The value of 45° inward for the direction indicator lamps of categories 1, 1a or 1b, whose lower edge of the apparent surface is less than 750 mm above the ground, may be reduced to 20° under the horizontal plane containing the reference axis of this lamp.

However, for the direction indicator lamps of categories 1, 1a, or 1b, 2a and 2b mounted below 750 mm (measured according to the provisions of paragraph 5.8.1), the inward angle of  $45^{\circ}$  may be reduced to  $20^{\circ}$  under the H plane.

Vertical angles: 15° above and below the horizontal. The vertical angle below the horizontal may be reduced to 5° if the lamps are less than 750 mm above the ground.

Vertical angles:  $15^{\circ}$  above and below the horizontal. However, where a lamp is mounted below 750 mm (measured according to the provisions of paragraph 5.8.1), the downward angle of  $15^{\circ}$  may be reduced to  $5^{\circ}$ .

To be considered visible, the lamp must provide an unobstructed view of the apparent surface of at least 12.5 square centimetres, except for side direction-indicators of categories 5 and 6. The illuminating surface area of any retro-reflector that does not transmit light shall be excluded."

Paragraph 6.7.5., amend to read:

"6.7.5. Geometric visibility

Horizontal angle:

For S1 or S2 categories devices:  $45^{\circ}$  to the left and to the right of the longitudinal axis of the vehicle.

However, for the stop lamps of categories S1 and S2 mounted below 750 mm (measured according to the provisions of paragraph 5.8.1), the inward angle of  $45^{\circ}$  may be reduced to  $20^{\circ}$  under the H plane.

For S3 or S4 categories devices:  $10^{\circ}$  to the left and to the right of the longitudinal axis of the vehicle;

Vertical angle :

For S1 or S2 categories devices:  $15^{\circ}$  above and below the horizontal.

However, the vertical angle below the horizontal may be reduced to  $5^{\circ}$ , if the height of the lamp is less than 750 mm. The vertical angle above the horizontal may be reduced to  $5^{\circ}$  in the case of optional lamps not less than 2,100 mm above the ground;

However,

- (a) where a lamp is mounted below 750 mm (measured according to the provisions of paragraph 5.8.1), the downward angle of 15° may be reduced to 5°;
- (b) where an optional lamp is mounted above 2,100 mm (measured according to the provisions of paragraph 5.8.1) the upward angle of 15° may be reduced to 5°.

For S3 or S4 categories devices: 10° above and 5° below the horizontal."

Paragraphs 6.9.5. to 6.9.5.2., amend to read:

- "6.9.5. Geometric visibility
- 6.9.5.1. Horizontal angle: 45° inwards and 80° outwards.

For  $M_1$ - and  $N_1$ - category vehicles where the lower edge of the apparent surface of the lamps is less than 750 mm above the ground, the value of 45° inward may be reduced to 20° under the horizontal plane containing the reference axis of this lamp.

However, where a lamp is mounted below 750 mm (measured according to the provisions of paragraph 5.8.1), the inward angle of  $45^{\circ}$  may be reduced to  $20^{\circ}$  under the H plane.

In the case of trailers, the angle inwards may be reduced to 5°.

Comment [G.R.D5]: Introduced for clarity

Comment [G.R.D6]: Introduced for clarity

Vertical angle:  $15^{\circ}$  above and below the horizontal. The vertical angle below the horizontal may be reduced to  $5^{\circ}$  in the case of lamps less than 750 mm above the ground. However, where a lamp is mounted below 750 mm (measured according to the provisions of paragraph 5.8.1), the downward angle of  $15^{\circ}$  may be reduced to  $5^{\circ}$ .

6.9.5.2. For  $M_1$  and  $N_1$  category vehicles, as an alternative to paragraph 6.9.5.1., at the discretion of the manufacturer or his duly accredited representative, and only if a front side-marker lamp is installed on the vehicle:

Horizontal angle: 45° outwards to 45° inwards.

Where the lower edge of the apparent surface of the lamps is less than 750 mm above the ground, the value of  $45^{\circ}$  inward may be reduced to  $20^{\circ}$  under the horizontal plane containing the reference axis of this lamp.

However, where a lamp is mounted below 750 mm (measured according to the provisions of paragraph 5.8.1), the inward angle of  $45^{\circ}$  may be reduced to  $20^{\circ}$  under the H plane.

Vertical angle: 15° above and below the horizontal. The vertical angle below the horizontal may be reduced to 5° if the lamps are less than 750 mm above the ground.

However, where a lamp is mounted below 750 mm (measured according to the provisions of paragraph 5.8.1), the downward angle of  $15^{\circ}$  may be reduced to  $5^{\circ}$ .

To be considered visible, the lamp must provide an unobstructed view of the apparent surface of at least 12.5 cm<sup>2</sup>. The illuminating surface area of any retro-reflector that does not transmit light shall be excluded."

Paragraphs 6.10.5. to 6.10.5.2., amend to read:

- "6.10.5. Geometric visibility
- 6.10.5.1. Horizontal angle: 45° inwards and 80° outwards.

However, where a lamp is mounted below 750 mm (measured according to the provisions of paragraph 5.8.1), the inward angle of  $45^{\circ}$  may be reduced to  $20^{\circ}$  under the H plane.

Vertical angle:  $15^{\circ}$  above and below the horizontal. The vertical angle below the horizontal may be reduced to  $5^{\circ}$ , if the height of the lamp is less than 750 mm. The vertical angle above the horizontal may be reduced to  $5^{\circ}$  in the case of optional lamps not less than 2,100 mm above the ground;

However,

- (a) \_\_\_\_\_where a lamp is mounted below 750 mm (measured according to \_\_\_\_\_the provisions of paragraph 5.8.1), the downward angle of 15° may be reduced to 5°;
- (b) where an optional lamp is mounted above 2,100 mm (measured according to the provisions of paragraph 5.8.1) the upward angle of 15° may be reduced to 5°.
- 6.10.5.2. For  $M_1$  and  $N_1$  category vehicles, as an alternative to paragraph 6.10.5.1., at the discretion of the manufacturer or his duly accredited representative, and only if a rear side-marker lamp is installed on the vehicle,

Comment [G.R.D7]: Introduced for clarity

Comment [G.R.D8]: Introduced for clarity

Horizontal angle:  $45^{\circ}$  outwards to  $45^{\circ}$  inwards. However, where a lamp is mounted below 750 mm (measured according to the provisions of paragraph 5.8.1), the inward angle of  $45^{\circ}$  may be reduced to  $20^{\circ}$  under the H plane.

Vertical angle: 15° above and below the horizontal. The vertical angle below the horizontal may be reduced to 5°, however, if the height of the lamp is less than 750 mm.

However, where a lamp is mounted below 750 mm (measured according to the provisions of paragraph 5.8.1), the downward angle of  $15^{\circ}$  may be reduced to  $5^{\circ}$ .

To be considered visible, the lamp must provide an unobstructed view of the apparent surface of at least 12.5 square centimetres. The illuminating surface area of any retro-reflector that does not transmit light shall be excluded."

- Paragraph 6.12.5., amend to read:
- "6.12.5. Geometric visibility

Horizontal angle: 45° outwards, forwards and rearwards.

However, where a front or rear parking lamp is mounted below 750 mm (measured according to the provisions of paragraph 5.8.1), the inward angle of  $45^{\circ}$  may be reduced to  $20^{\circ}$  under the H plane.

Vertical angle: 15° above and below the horizontal. The vertical angle below the horizontal may be reduced to 5°, however, if the height of the lamp is less than 750 mm.

However, where a lamp is mounted below 750 mm (measured according to the provisions of paragraph 5.8.1), the downward angle of  $15^{\circ}$  may be reduced to  $5^{\circ}$ ."

- Paragraph 6.14.5., amend to read:
- "6.14.5. Geometric visibility

Horizontal angle: 30° inwards and outwards.

Vertical angle:  $10^{\circ}$  above and below horizontal. The vertical angle below the horizontal may be reduced to  $5^{\circ}$  in the case of a retro-reflector less than 750 mm above the ground.

However, where a retro-reflector is mounted below 750 mm (measured according to the provisions of paragraph 5.8.1), the downward angle of  $10^{\circ}$  may be reduced to  $5^{\circ}$ ."

- Paragraph 6.15.5., amend to read:
- "6.15.5. Geometric visibility

Horizontal angle: 30° inwards and outwards.

Vertical angle:  $15^{\circ}$  above and below the horizontal. The vertical angle below the horizontal may be reduced to  $5^{\circ}$  in the case of a retro-reflector less than 750 mm above the ground.

However, where a retro-reflector is mounted below 750 mm (measured according to the provisions of paragraph 5.8.1), the downward angle of  $15^{\circ}$  may be reduced to  $5^{\circ}$ ."

#### Paragraph 6.16.5., amend to read:

"6.16.5. Geometric visibility

Horizontal angle:  $30^{\circ}$  inwards and outwards. In the case of trailers, the angle inwards may be reduced to  $10^{\circ}$ . If because of the construction of the trailers this angle cannot be met by the mandatory retro-reflectors, then additional (supplementary) retro-reflectors shall be fitted, without the width limitation (paragraph 6.16.4.1.), which shall, in conjunction with the mandatory retro-reflectors, give the necessary visibility angle.

Vertical angle:  $10^{\circ}$  above and below the horizontal. The vertical angle below the horizontal may be reduced to  $5^{\circ}$  in the case of a retro-reflector less than 750 mm above the ground. However, where a retro-reflector is mounted below 750 mm (measured according to the provisions of paragraph 5.8.1), the downward angle of  $10^{\circ}$  may be reduced to  $5^{\circ}$ ."

- Paragraph 6.17.5., amend to read:
- "6.17.5. Geometric visibility

Horizontal angle: 45° to the front and to the rear.

Vertical angle:  $10^{\circ}$  above and below the horizontal. The vertical angle below the horizontal may be reduced to  $5^{\circ}$  in the case of a retro-reflector less than 750 mm above the ground. However, where a retro-reflector is mounted below 750 mm (measured according to the provisions of paragraph 5.8.1), the downward angle of  $10^{\circ}$  may be reduced to  $5^{\circ}$ ."

- Paragraph 6.18.5., amend to read:
- "6.18.5. Geometric visibility

Horizontal angle:  $45^{\circ}$  to the front and to the rear; however for vehicles on which the installation of the side-marker lamps is optional this value can be reduced to  $30^{\circ}$ .

If the vehicle is equipped with side-marker lamps used to supplement the reduced geometric visibility of front and rear direction indicator lamps conforming to paragraph 6.5.5.2. and/or position lamps conforming to paragraphs 6.9.5.2. and 6.10.5.2., the angles are  $45^{\circ}$  towards the front and rear ends of the vehicle and  $30^{\circ}$  towards the centre of the vehicle (see the figure in paragraph 6.5.5.2. above).

Vertical angle:  $10^{\circ}$  above and below the horizontal. The vertical angle below the horizontal may be reduced to  $5^{\circ}$  in the case of a side marker lamp less than 750 mm above the ground. However, where a lamp is mounted below 750 mm (measured according to the provisions of paragraph 5.8.1), the downward angle of  $10^{\circ}$  may be reduced to  $5^{\circ}$ ."

## **B.** Proposal for Supplement 14 to the 02 series of amendments to Regulation No.3

#### Annex 7:

Insert a new paragraph 3.2., to read:

"3.2. However, in the case where a retro-reflecting device of Class IA, Class IB, Class IIIA or Class IIIB is intended to be installed with its H plane at

a mounting height less than 750 mm above the ground, the CIL values are verified only up to an angle of  $5^{\circ}$  downwards."

Renumber former paragraph 3.2. to read paragraph 3.3.

Insert a new paragraph 3.4., to read:

"3.4. However, in the case where a retro-reflecting device of Class IVA is intended to be installed with its H plane at a mounting height less than 750 mm above the ground, the CIL values are verified only up to an angle of 5° downwards."

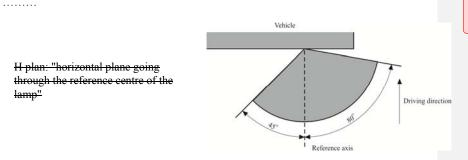
## C. Proposal for Supplement 24 to the 01 series of amendments to Regulation No.6

Annex 1, amend to read:

"…

In all cases, the minimum vertical angles of light distribution in space of direction indicator lamps are 15° above and 15° below the horizontal except:

- (a) Direction indicator lamps intended to be installed with the H plane the reference axis of the lamp at with a mounting height of equal to or less than 750 mm above the ground, for which they are 15° above and 5° below the horizontal;
- (b) Optional direction indicator lamps intended to be installed with the H plane the reference axis of the lamp at a mounting height of more than 2100 mm above the ground, for which they are 5° above and 15° below the horizontal;
- (c) Direction indicator lamps of Category 6, ...




Categories 2a and 2b:Direction indicators for the rear of the vehicleCategory 2a:Rear direction indicator lamps with steady luminous intensityCategory 2b:Rear direction indicator lamps with variable luminous intensity

**Comment [G.R.D9]:** This is the correction of the text shown in GRE/2012/42

During the preparation of this proposed collective amendment the replacement of the wording "reference axis" by "H-Plane" was erroneously omitted in the proposal C. Add a new diagram and associated text, to read:

ςς



Annex 4, Paragraph 2.1.3., amend to read:

"2.1.3. However, in the case where a device is intended to be installed at a mounting height of equal to or less than 750 mm above the ground, the photometric intensity is verified only up to an angle of 5° downwards.

Comment [G.R.D10]:

This reference to M1/N1 category vehicles no longer applies following the proposed amendment of Regulation No.48. in proposal "A" above. However, in the case where a device is intended to be installed with its H plane at a mounting height less than 750 mm above the ground, the photometric intensity is verified only up to an angle of  $5^{\circ}$  downwards."

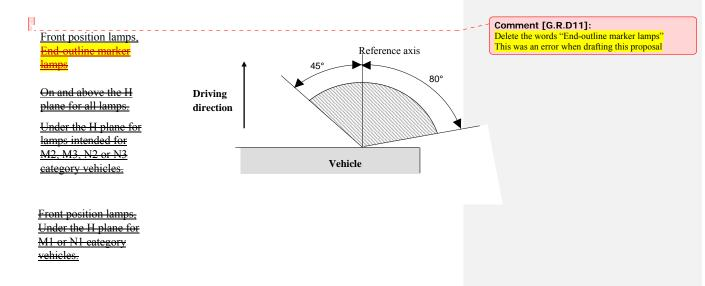
## D. Proposal for Supplement 22 to the 02 series of amendments to Regulation No.7

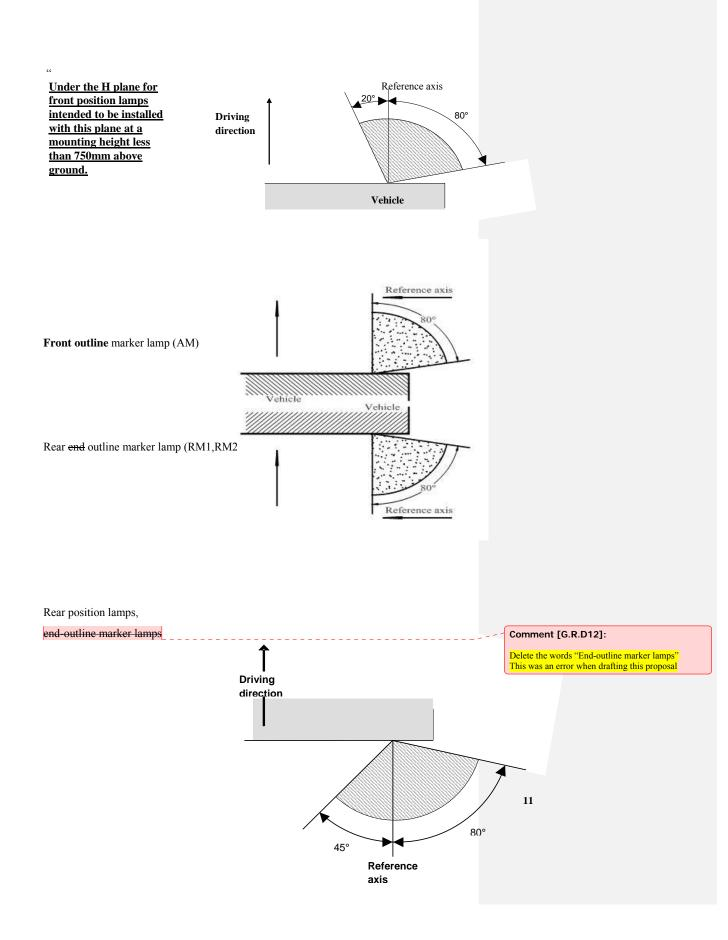
Annex 1, amend to read:

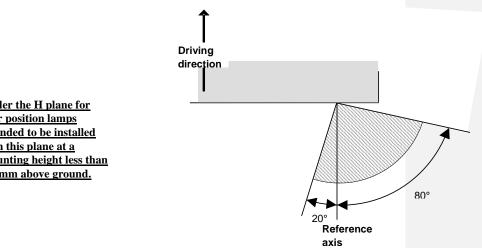
۴...

In all cases, the minimum vertical angles of light distribution in space are 15° above and 15° below the horizontal for all categories of devices included in this Regulation, except:

- (a) For lamps with a permissible mounting height 750 mm above the ground, for which they are 15° above and 5° below the horizontal;
- (b) For category S3 or S4 stop lamp for which they are 10° above and 5° below the horizontal.
- (a) For lamps intended to be installed with their H plane at a mounting height less than 750 mm above the ground, for which they are 15° above and 5° below the horizontal;
- (b) Optional lamps intended to be installed with their H plane at a mounting height more than 2100 mm above the ground, for which they are 5° above and 15° below the horizontal;
- (c) For category S3 or S4 stop lamp for which they are 10° above and 5° below the horizontal."



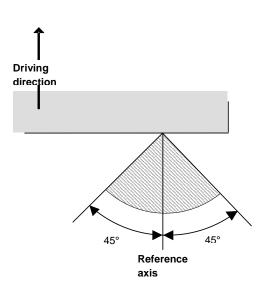


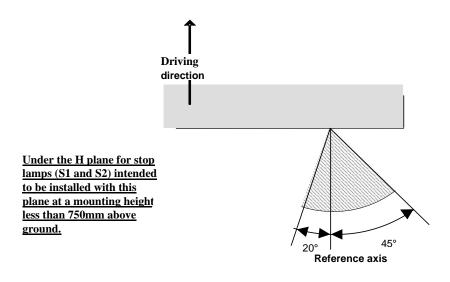


<u>Under the H plane for</u> <u>rear position lamps</u> intended to be installed with this plane at a mounting height less than 750mm above ground.

دد

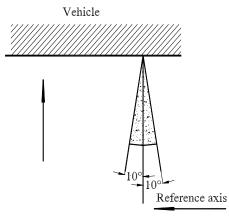
"Stop-lamps (S1 and S2)





Stop-lamps (S3 and S4)

دد



13

Annex 2, Paragraph 9, amend to read:

,,

9. Concise description:
9.1. By category of lamp:
For mounting either outside or inside or both2:
Colour of light emitted: red / white 2/
Number, category and kind of light source(s): ......
Voltage and wattage: ......
Light source module specific identification code: .....
Only for installation on M1 and/or N1 category vehicles: yes/ no 2/
Only for limited mounting height of equal to or less than 750 mm above the ground: yes/no 2/
Geometrical conditions of installation and relating variations, if any: ......

#### Comment [G.R.D13]:

This reference to M1/N1 category vehicles no longer applies following the proposed amendment of Regulation No.48. in proposal "A" above.

# E. Proposal for Supplement 16 to the 00 series of amendments to Regulation No.77

Annex 3, amend to read:

"MINIMUM ANGLES REQUIRED FOR THE LIGHT DISTRIBUTION IN SPACE

In all cases, the minimum vertical angles of light distribution in space are 15° above and 15° below the horizontal except for lamps with a mounting height of equal to or less than 750 mm above the ground, for which they are 15° above and 5° below the horizontal.

In all cases, the minimum vertical angles of light distribution in space are 15° above and 15° below the horizontal except for lamps intended to be installed with their H plane at a mounting height less than 750 mm above the ground, for which they are 15° above and 5° below the horizontal.

Comment [G.R.D14]: Inserted

Annex 4, Paragraph 2.3., amend to read:

"2.3. However in the case where a device is intended to be installed at a mounting height of equal to or less than 750 mm above the ground, the photometrie intensity is verified only up to an angle of 5° downwards.

2.3. However in the case where a device is intended to be installed with its H plane at a mounting height less than 750 mm above the ground, the photometric intensity is verified only up to an angle of 5° downwards."

## F. Proposal for Supplement 15 to the 00 series of amendments to Regulation No.91

Annex 1, amend to read:

"MINIMUM ANGLES REQUIRED FOR LIGHT DISTRIBUTION IN SPACE

The angle of 10° below the horizontal may be reduced to 5° in case of lamps with a mounting height of equal to or less than 750 mm above the ground.

The angle of  $10^{\circ}$  below the horizontal may be reduced to  $5^{\circ}$  in case of lamps intended to be installed with their H plane at a mounting height less than 750 mm above the ground.

#### ......"

Annex 4, paragraph 2.3., amend to read:

"2.5. However, in the case where the device is intended to be installed at a mounting height of equal to or less than 750 mm above the ground, the photometric intensity is verified only up to an angle of 5° downwards.

"2.5. However, in the case where the device is intended to be installed **with its H plane** at a mounting height less than 750 mm above the ground, the photometric intensity is verified only up to an angle of 5° downwards."

### **II.** Justification

1. During the sixty-fourth GRE session, the GTB proposal to amend Regulation No. 48 (ECE/TRANS/WP.29/GRE/2010/29) on reducing geometric visibility angles for rear signalling lamps and retro-reflectors was not adopted.

2. GTB was invited to reconsider the requirements on reducing geometric visibility angles when the lamp is installed at less than 750 mm from the ground and to unify the installation requirements for the front and rear signalling and retro-reflective devices. GRE could not accept the reference to the lower edge of the apparent surface as the criterion for determining the mounting height of the lamp and suggested that a more realistic alternative should be developed.

3. The proposed text aims to introduce revised requirements for reducing geometric visibility angles for cases of installation below 750 mm and above 2100 mm from the

Comment [G.R.D15]: Inserted

ground and for all vehicle categories covered by Regulation No. 48. The criterion for determining the mounting height above the ground is based upon the determination of a horizontal plane, "H Plane", containing the reference axis of the lamp or retro-reflector, instead of the lower edge of the apparent surface as originally proposed. A new definition for "H plane" is included in the proposed amendment to Regulation No.48.In such a way that there is no more need to repeat this definition in each specific Regulation.

4. The proposal for amendment to Regulation No. 48 was submitted for discussion to GRE at its sixty-seventh session and was adopted in principle. This collective amendment includes the associated amendments to Regulations Nos. 3, 6, 7, 48, 77 and 91.