

Department of Infrastructure and Transport

Fatalities and Serious Injuries in Side Impact Crashes by Impact Type, Occupant Age and Year of Vehicle Manufacture.

PSI-03-05

Victoria, Australia, 1999-2010

Thomas Belcher

3rd Meeting - GRSP Informal Group on Pole Side Impact Washington DC, USA, 9 June 2011

Definitions for this analysis

- Pole Side Impact: A side impact with a rigid narrow object including; road signs/traffic signals, lamp posts, telegraph poles, electricity poles, trees, fire hydrants, and bridge supports/abutments.
- Serious Injury: Taken to hospital and admitted or taken to hospital and admission status unknown.



Detailed Side Impact Data Collection by Impact Type, Occupant Age and Year of Manufacture

VICTORI

In Australia, road crash fatality and serious injury data is collected by separate jurisdictions (6 states and 2 territories).

Australian Fatality File:

• PSI and OSI data only available to 2006 (3 year delay for detailed national data compilation from police and coroner's reports).

Most comprehensive and up to date data exists in state of Victoria:

- Approx 25% of Australian population & vehicles; and
- Approx 25% of Australian pole side impact fatalities (2000-2006) occurred in Victoria.

Detailed Victorian data provided by VicRoads from analysis of Victorian CrashStats database.



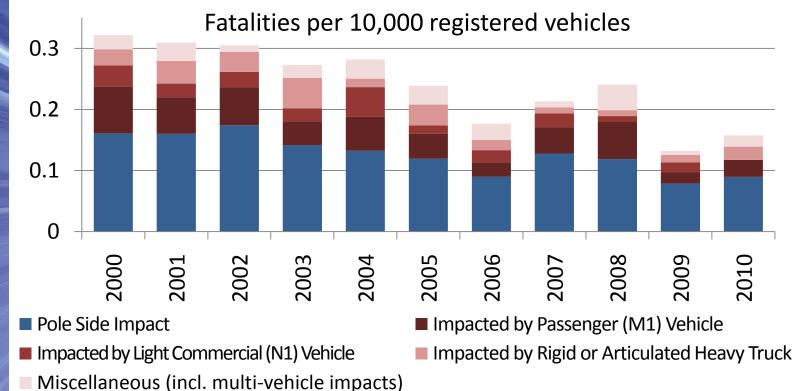
ustralian Government

Side Impact Regulation in Australia

- Australian Design Rule (ADR) 72 (Dynamic Side Impact Occupant Protection)
 - ADR 72 harmonized with UNECE R95
 - All editions of UNECE R95 up to and including the 02 series of amendments are currently accepted under ADR 72.
 - Technical requirements of FMVSS 214 barrier test as amended by 58 F.R. 14169 have been accepted as an alternative standard.
 - Applied to new-model passenger cars from 1 January 1999 and all new passenger (M1) vehicles from 1 January 2004.
 - Has also been applied to light commercial (N1) vehicles.



Passenger (M1) Vehicle Occupant Side Impact Fatality Rate vs. Time: Victoria, Australia

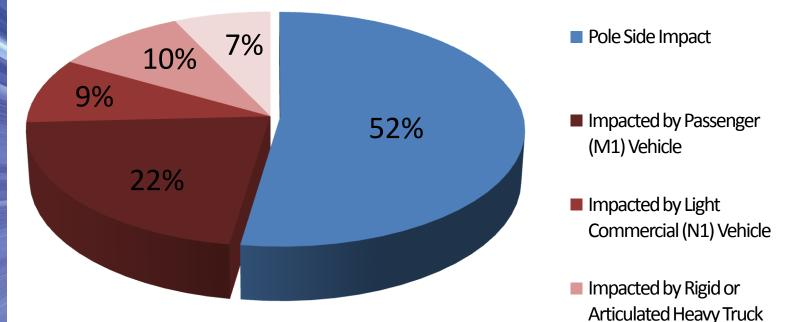


Pole side impacts have consistently accounted for many more fatalities than passenger car to passenger car side impacts simulated by the UNECE R95 mobile deformable barrier test requirement introduced from 1 Jan 1999 in ADR 72.



Australian Government

Pre 1999* Built Passenger (M1) Vehicle Occupant Fatalities by Side Impact Type (Victoria: 1999-2010)



Miscellaneous (includes

multi-vehicle impacts)

Note: 74% of side impact fatalities in M1 vehicles manufactured before 1 Jan 1999 have involved a rigid narrow object (i.e. a pole side impact) or impact from a single M1 passenger vehicle.

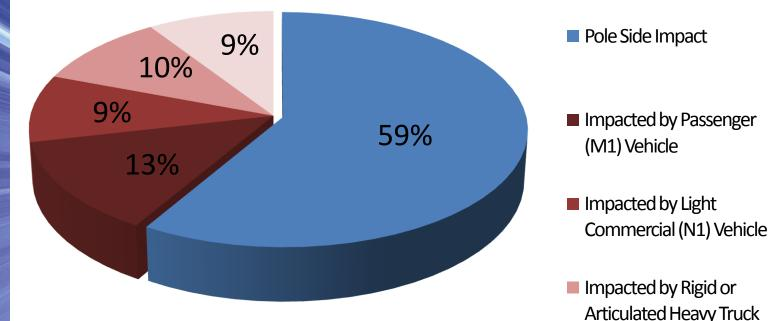
Note: Side impacts with rigid narrow objects (poles) have caused 2.4 times the fatalities as impacts from single passenger vehicles.

* May include a small number of vehicles with unknown year of manufacture.



Australian Government

1999-2003 Built Passenger (M1) Vehicle Occupant Fatalities by Side Impact Type (Victoria: 1999-2010)



Note: 69% of side impact fatalities in M1 vehicles manufactured 1999-2003 (inclusive) have involved a rigid narrow object (i.e. a pole side impact), or rigid or articulated heavy truck.

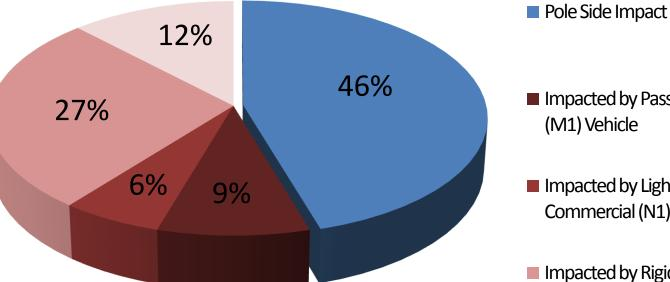
Note: Only 13% of side impact fatalities were caused by impacts from single M1 passenger vehicles (down from 22% in pre 1999 vehicles).

Miscellaneous (includes multi-vehicle impacts)



Australian Government

Post 2003* Built Passenger (M1) Vehicle Occupant Fatalities by Side Impact Type (Victoria: 1999-2010)



Impacted by Passenger (M1) Vehicle

Impacted by Light Commercial (N1) Vehicle

Impacted by Rigid or Articulated Heavy Truck

Miscellaneous (includes multi-vehicle impacts)

Note: 73% of side impact fatalities in M1 vehicles manufactured post 31 Dec 2003 have involved a rigid narrow object (i.e. a pole side impact), or rigid or articulated heavy truck

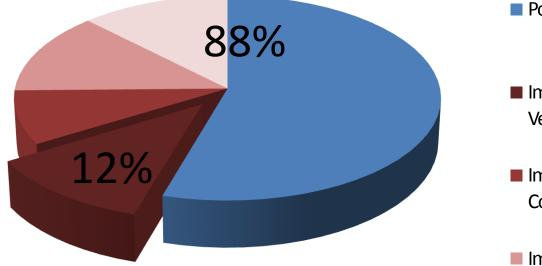
Note: Only 9% of side impact fatalities were caused by impacts from single M1 passenger vehicles (down from 22% in pre 1999 vehicles).

*Important to note that only around 20% of fatal pole side impact crashes are occurring in first 7 years of vehicle life.



Australian Government

Post 1998 Built Passenger (M1) Vehicle Occupant Fatalities by Side Impact Type (Victoria: 1999-2010)



Note: 88% of side impact fatalities in M1 vehicles manufactured post 31 Dec 1998 are likely to have involved injury to body regions typically not loaded (e.g. head) or less severely loaded in an MDB-to-vehicle regulatory side impact test.

A pole test would deliver benefits in more than just pole side impacts because it loads the head, thorax, abdomen and pelvis and serves as a performance based test requirement for side impact supplementary restraint systems (e.g. airbags). Pole Side Impact

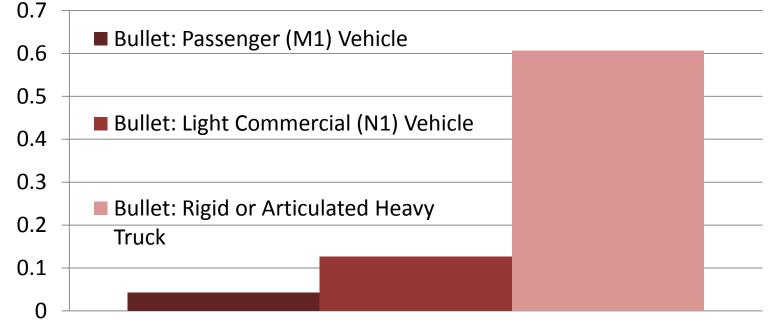
- Impacted by Passenger (M1) Vehicle
- Impacted by Light Commercial (N1) Vehicle
- Impacted by Rigid or Articulated Heavy Truck
- Miscellaneous (includes multi-vehicle impacts)



Australian Government

Passenger (M1) Vehicle Occupant Side Impact Fatality Rate by Bullet Vehicle (Victoria: 2001-2010)

M1 occupant fatalities per 10,000 registered bullet vehicles



Injury risk is clearly altered by the impacting (bullet) vehicle type in a vehicle-to-vehicle side impact. As is to be expected, light commercial vehicles, and in particular, rigid or articulated heavy trucks are proportionally over-represented as bullet vehicles in fatal vehicle-to-vehicle side impacts due to **side impact incompatibility** with passenger vehicles.



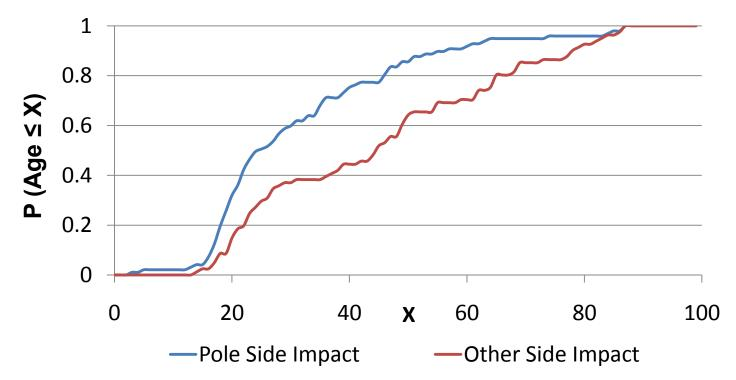
Australian Government

Vehicle Incompatibility

- Incompatibility of different vehicles and vehicle types in vehicle-to-vehicle side impact crashes could be addressed by:
 - a) Improving geometric compatibility between vehicles (difficult to achieve for side impact); and/or
 - b) Improving the self protection available to the occupants of the side impacted vehicle (more achievable/practical).
- A pole side impact regulation that requires additional or improved self protection countermeasures in vehicles (e.g. effective head protecting side airbags), may help address vehicle incompatibility in vehicle-to-vehicle side impact crashes.
- Pole side impact test will also address high ΔV crashes.



Cumulative Distribution: Fatalities (1999-2010) By occupant fatality age for M1 vehicles manufactured post Dec 31 1998



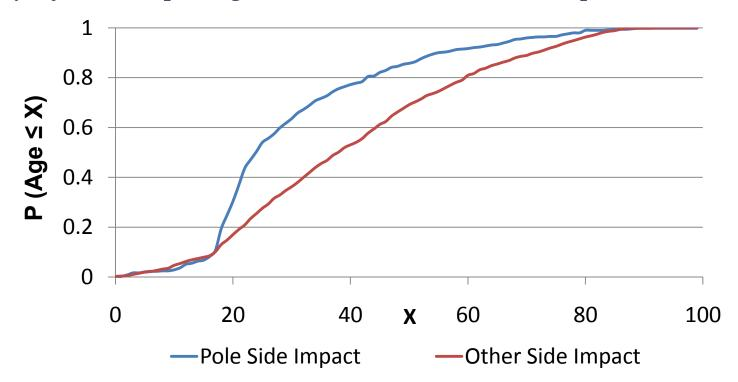
Mean age: 32 years (pole side impact); 45 years (other side impact) Median age: 24.5 years (pole side impact); 44.5 years (other side impact)

P (Age \leq 45): 0.77 (pole side impact); 0.52 (other side impact) P (Age \leq 55): 0.90 (pole side impact); 0.69 (other side impact)



Australian Government

Cumulative Distribution: Serious Injuries (1999-2010) By injured occupant age for M1 vehicles manufactured post 31 Dec 1998



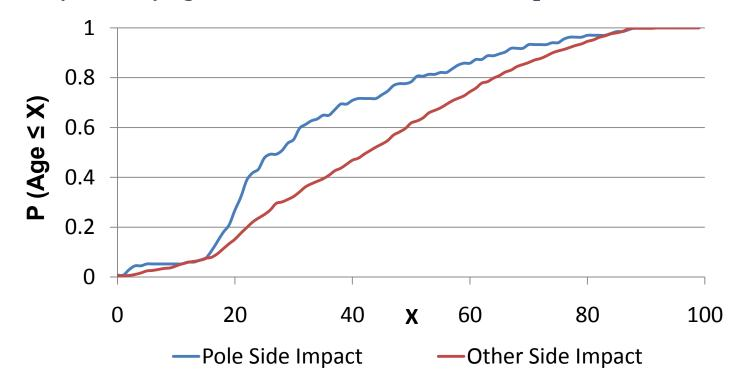
Mean age: 30 years (pole side impact); 40 years (other side impact) Median age: 23.9 years (pole side impact); 37.9 years (other side impact)

P (Age \leq 45): 0.82 (pole side impact); 0.61 (other side impact) P (Age \leq 55): 0.90 (pole side impact); 0.74 (other side impact)



Australian Government

Cumulative Distribution: KSI (2004-2010) By casualty age for M1 vehicles manufactured post 31 Dec 2003



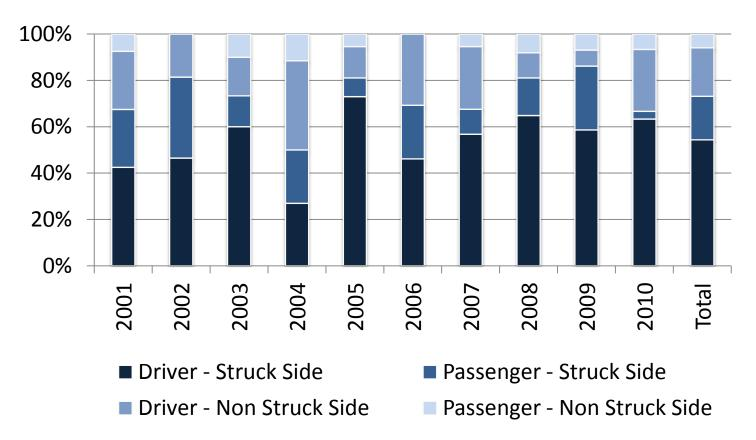
Median age: 27.5 years (pole side impact); 42.5 years (other side impact)

P (Age \leq 45): 0.73 (pole side impact); 0.53 (other side impact) P (Age \leq 55): 0.82 (pole side impact); 0.68 (other side impact)



Australian Government

Pole Side Impact Fatalities by Front Row Seating Position, Victoria, Australia

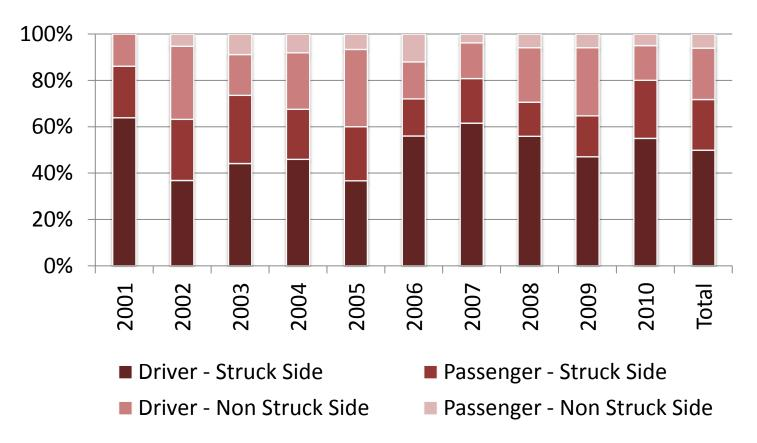


In 10 years between 2001 and 2010 (see Total above), 73% of fatally injured front row 4-wheel vehicle occupants were seated on the struck side.



Australian Government

Other Side Impact Fatalities by Front Row Seating Position, Victoria, Australia



In 10 years between 2001 and 2010 (see Total above), 72% of fatally injured front row 4-wheel vehicle occupants were seated on the struck side.



Australian Government

Summary

- Only a small proportion of side impact fatalities were passenger (M1) vehicle occupants impacted by a single passenger (M1) vehicle - fatal pole side impacts more common.
- Pole side impact test drives countermeasures to address head injury risk as well as high delta V crashes. Important given many fatal side impact crashes are likely to have had increased head injury risk or higher delta V than side impacts from single passenger vehicles.
- Age distributions for pole side impact and other side impact fatalities are similar for pre 1999, 1999-2003 and post 2003 manufactured vehicles.
- Nearly ¾ of pole side impact and other side impact fatalities were seated on the struck side.



Acknowledgement

- Elizabeth Hovenden VicRoads
 - For efforts in extracting detailed fatality and serious injury side impact data from the VicRoads CrashStats database.



ustralian Government

Thank you



Australian Government