Informal document No. GRSP-45-29 (45th GRSP, 25-29 May 2009 agenda item 15(a))

# 45th GRSP Session Status report of Informal Group on CRS

Pierre CASTAING
Chairman

### Terms of Reference - Approved ToR

- The informal group shall consider the development of a new regulation for "Restraining devices for child occupants of power-driven vehicles" for consideration by GRSP.
- The basis of the discussion will be informal documents No. GRSP-42-2 and GRSP-42-27.
- A step by step approach shall be implemented
  - Phase1: Develop definitions, performance criteria and test methods for ISOFIX Integral "Universal" CRS
- In its work, the informal group will take into consideration amongst others
  the technical expertise of EEVC WG18, EEVC WG12, ISO TC22/SC12,
  NPACS as well as the results of the discussions held in the informal
  group and at GRSP.
- If necessary, the informal group shall develop complementary test methods and propose alternative judgement criteria.
- The target completion date for the informal group shall be the fortysixth session of GRSP (December 2009) for this first phase.

# Meetings

- 1. 30th January 2008 OICA PARIS
- 2. 1st April 2008 CLEPA BRUSSELS
- 3. 13th May 2008 SMMT LONDON
- 4. 18th June 2008 CCFA PARIS
- 5. 2<sup>nd</sup> September 2008 BMVIT VIENNA
- 6. 7<sup>th</sup> October 2008 ACEA BRUSSELS
- 7. 25<sup>th</sup> November BNA PARIS
- 8. 21st January BASt KOLN
- 9. 11th March 2009 OICA PARIS
- 10. 22<sup>nd</sup> April 2009 Test Achat BRUXELLES

#### List of issues & Priorities

- Test bench Priority 1
- Classification of CRS Priority 1
- Dummies Priority 1
- Dynamic tests Priority 1
- Components tests Priority 2
- Labelling Priority 2
- Ease of Use / Misuse Priority 2
- Control Of Production Priority 2
- Interoperability with vehicle Priority 1
- Child comfort and health harmlessness Priority 2
- Other

#### Present status

Develop definitions, performance criteria and test methods for ISOFIX Integral "Universal" CRS

- Test bench
- Classification
- Dummies
- Dynamic tests
- Interoperability with vehicle

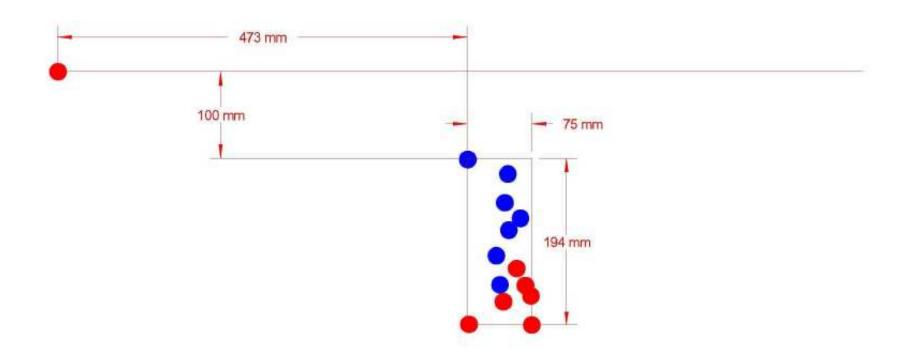
#### Test bench

- The test bench will be based on NPACS bench with Isofix and belt anchorages having same the centreline
- There is no need for a dashboard
- Seat cushion technical characteristics to be defined based on NPACS bench
- Test bench orientation:
  - $-0^{\circ}$
  - $-90^{\circ}$
  - $-180^{\circ}$

# Test bench – Open questions

- Head Restraint on the bench?
  - Not defined up to now for phase 1
- Relative positions of adult seat belt anchorages versus Isofix anchorages positions.
  - (Interoperability with vehicles)
  - To be validated in phase 2 for non integral ISOFIX
     CRS
- Isofix anchorages location of 3rd alternative point? (Interoperability with vehicles)
  - Not defined up to now for phase 1
  - No solution short term (EEVC WG18 and Swedish research in progress) link with ECE R14

#### Heel kick and floor

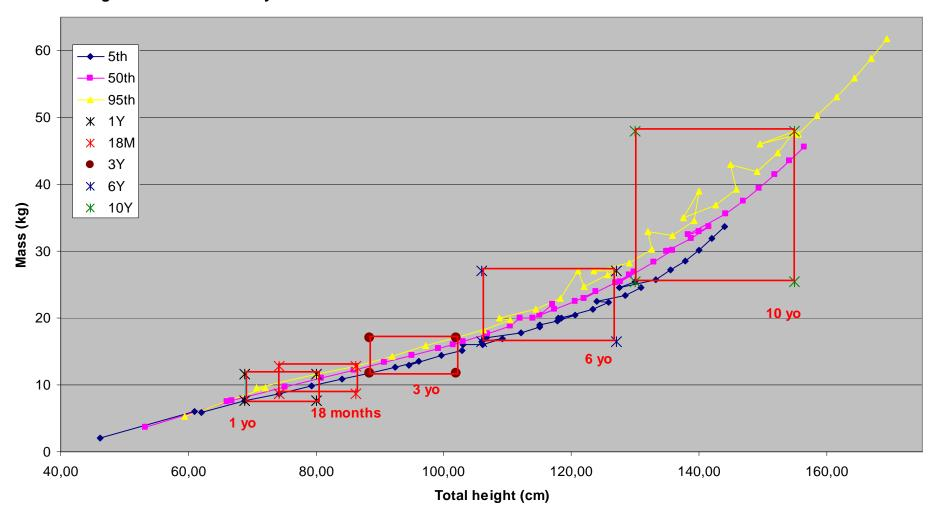


#### Classification

- Based on stature and maximum weight
- Not based on availability of dummies
- For Isofix Integral "Universal" CRS limited by (Interoperability with vehicles):
  - Maximum dynamic load sustainable by vehicles anchorages
  - Maximum space offered by Isofix fixtures

# Classification

#### Total height as a function of body mass



## Draft matrix of classification


Size in Cm	Isofix Integral Universal	Orientation	Maximum Weight Child + CRS	Side protection
40-80	Yes	RF		Yes
75-90	Yes	RF		Yes
85-105(8)	Yes	RF or FF	22 + 10?	Yes
100-130	Tbd	Tbd		Yes
130-150	Tbd	Tbd		Tbd

#### Classification

- Rearward Facing CRS with support leg to be included in "universal"
- Needs standard interface between vehicle floor and support leg contact surface
- Interfacing vehicle floor & support leg
  - ISO/TC22/SC12 works on this issue (proposal in July)

#### **Dummies**

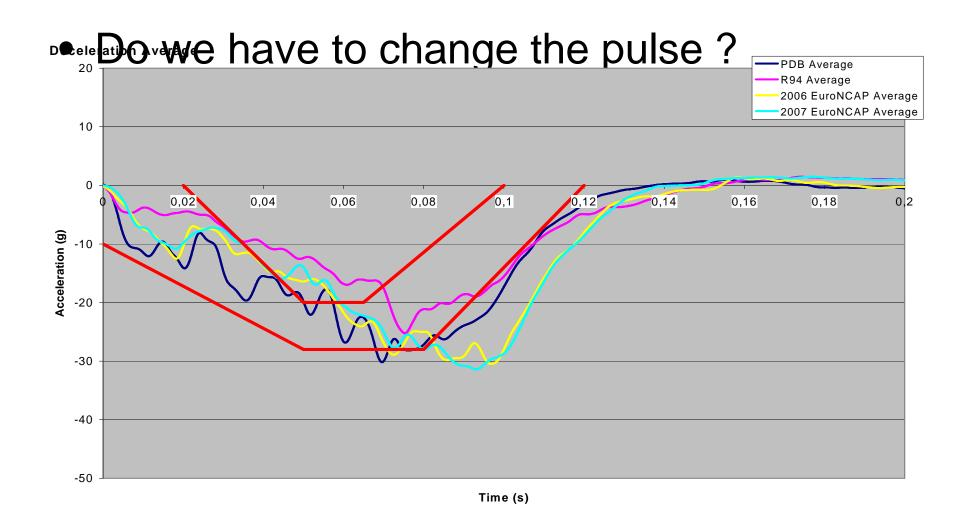
- Q series not Qs for dynamic tests
- Use of geometric dummies for size classification



## Dynamic tests

- Frontal impact
  - Do we have to change the pulse?
    - Final decision to be done on pulse
- Lateral impact
  - Simple approach in a first step.
    - Decision taken
- Rear impact
  - -Keep as it is
    - Decision taken

# Frontal impact



## Lateral impact

 Informal Group has review all existing methods to determine the one to be retained

Australian Standard AS/NZ 1754 & 3629.1 - 2004

ISO - 2008



Fixed Door; P3 Dummy ΔV 32 km/h ; Pulse 14 – 20 G



Moving Door; Q3 Dummy  $\Delta V$  24-26 km/h; , Door angular velocity corridors for RF and FF seats

NHTSA Research

Takata linear side impact test device



Moving sled into fixed impactor; Hybrid III 3y & Qs3  $\Delta$ V 32 km/h ; Door Velocity 25 km/h.

#### **ADAC Procedure within EU Consumer tests**



Opel Astra Body 80°, Fixed Door; Q0 – Q6 and P10  $\Delta$ V 28 km/h ; Pulse 18 G

#### **BRITAX - ADAC**



Fixed Door 80°; Q3 Dummy  $\Delta V$  29 km/h; Pulse 15 G

## Lateral impact

- Informal Group has consider first methods delivering required energy level and:
  - Promoting energy absorption in the seat
  - Including measurable performance criteria
- Supported by ISO/TC22/SC12 (Alternative1)
  - To provide essential input parameters only of a CRS side impact test method

# Lateral impact configuration

This impactor is fixed on the reaction mass, and the R44 bench is on the sled







# Input parameters

- 90° rotation of the test bench on ECE R44 sled
- Fixed door panel on the stopping block
- Moving Isofix anchorages
- ECE R44 rear impact pulse
- Management of intrusion distance

## Interoperability with vehicle

- Load level in Isofix anchorages
  - Definition of a maximum permissible load level on current ECE R14 Isofix anchorages
    - Maximum weight / g level
- A proposal to reach more flexibility in the application of ISOFIX child restraint could be (Classification):
  - A definition of a total weight for the couple [Child + CRS]
  - A permissible weight of the child is then depending on child restraint system weight.

#### **Decisions**

- Scope: Isofix "universal" integral CRS
- Classification based on standing height and maximum permissible weight (Child + CRS)
- Q series dummies + special dummies for sizing
- NPACS test bench with common centreline
- Simple front, side and rear impact test methodology
- CRS with support leg qualified as "universal" if interface between floor and support leg defined by ISO

# **Draft Regulation**

01 April 09

#### **AGREEMENT**

CONCERNING THE ADOPTION OF UNIFORM TECHNICAL PRESCRIPTIONS
FOR WHEELED VEHICLES, EQUIPMENT AND PARTS WHICH CAN BE FITTED
AND/OR BE USED ON WHEELED VEHICLES AND THE CONDITIONS FOR RECIPROCAL RECOGNITION OF APPROVALS GRANTED ON
THE BASIS OF THESE PRESCRIPTIONS /

Regulation No. XXX

UNIFORM PROVISIONS CONCERNING THE APPROVAL OF CHILD RESTRAINT SYSTEM USED ONBOARD OF MOTOR VEHICLES.

**UNITED NATIONS** 

#### **SCOPE**

This Regulation applies to **ISOFIX Universal Integral** child restraint systems for child occupants of power driven vehicles.