

Comment for new Backset Measurement Procedure on Head Restraints GTR

September '06

Purpose



SRP employed for reduction in dispersion of backset measurement and measuring instrument for design seatback angle reference are created, to verify effect reducing dispersion.

SRP

Measurement instrument overview

Pivot point of HRMD :

-At (torso angle – 3°)

-At 505,5mm from SRP

Design Seat Back Angle

HRMD



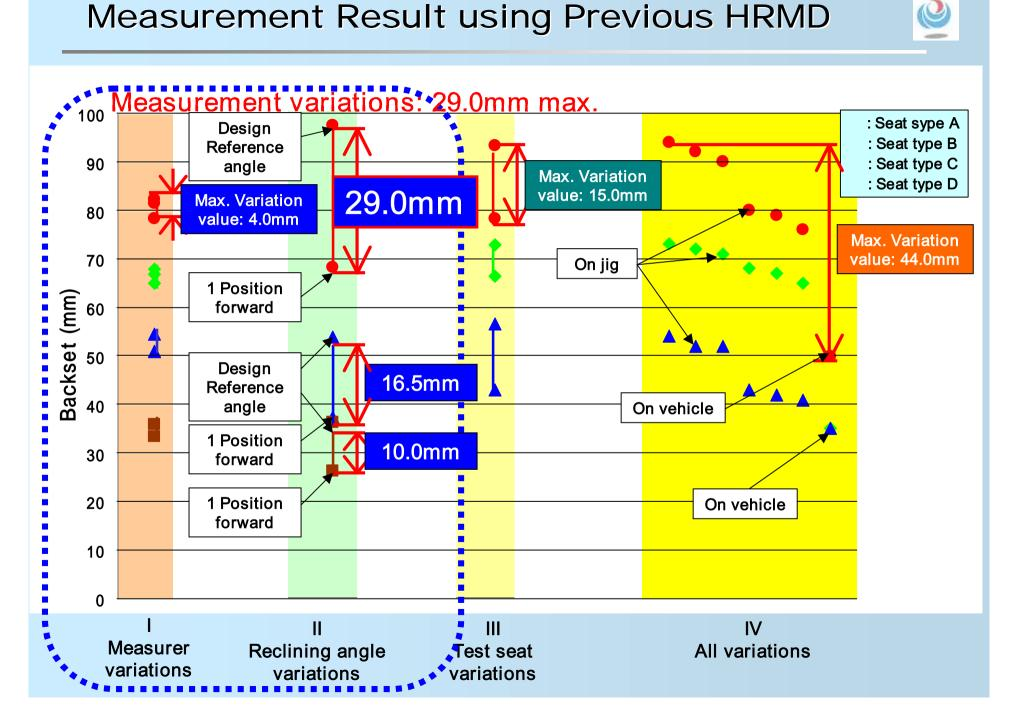
	Case	Seat		No. of	No. of	No. of measure	Reclining	for 4th GTR Meeting Measurement	
		Туре	No.	measur- ers	measure- ments	ring device	angle		
Repeatability	l Measurer variations	A	1	3	3	1	Fixed	HRMD	
		В	1	3	3	1			
		С	1	3	3	1			
		D	1	6	1 to 5	1			
Reproducibility	ll Reclining angle variations	В	1	3	1	1	Not fixed		
		С	1	3	1	1			
		D	1	6	1 to 5	1			
	III Test seat variations	A	3	1	3	1	Fixed		
		В	3	1	3	1			
		С	3	1	3	1			
	IV All variations	A C	2 2	2 2	2 2	1 1	Not fixed		
	V Measure ring Device		2	No tes					

0

Cited from

presentation material

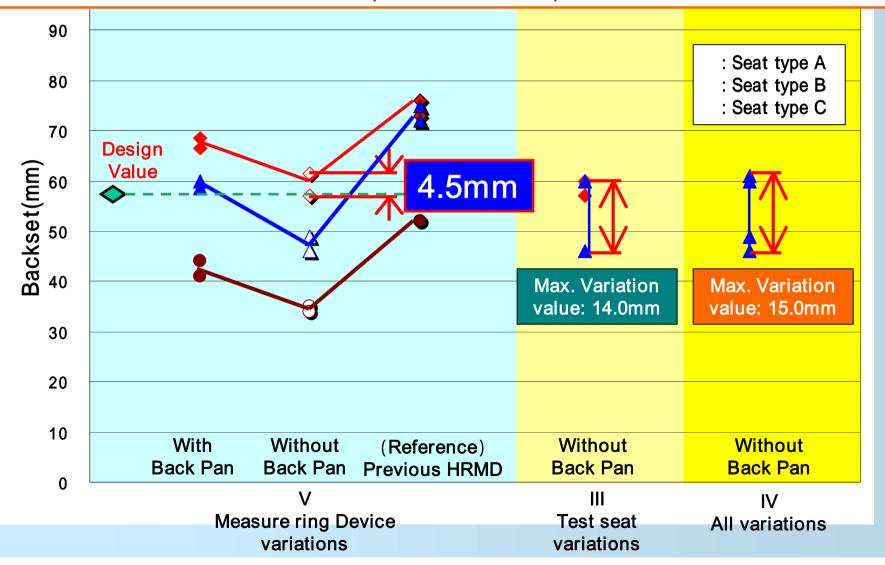
Measurement Result using Previous HRMD



Evalu	ate Cor	nditi	ion					<u> </u>
• •	v Equipme aluate var		n wi	th and	w/o ba	ack par	ı	Without back pan
	Case	Se Type	eat No.	No. of measur- ers	No. of measure- ments	No. of measure ring device	Reclining angle	
Repeatability	l Measurer variations			No Vari	iation			Design seat back angle
Reproducibility	ll Reclining angle variations			No Vari	iation			With back pan
	III Test seat variations	Α	3	1	1	1	Fixed	
		С	2	1	1	1		
	IV All variations			No Te	sted			
	V Measurering device	Α	1	1	1	3		Design seat
		В	1	1	1	3	Fixed	back angle SRP
		С	1	1	1	2		

Comparison of new and previous measurements < New measurement Result>


Drastically reducing dispersion through new measuring method (4.5mm 29mm)
Smaller measurement from previous HRMD, to come close to values in drawing
Total variation is also reduced (15mm 44mm)



Discussion

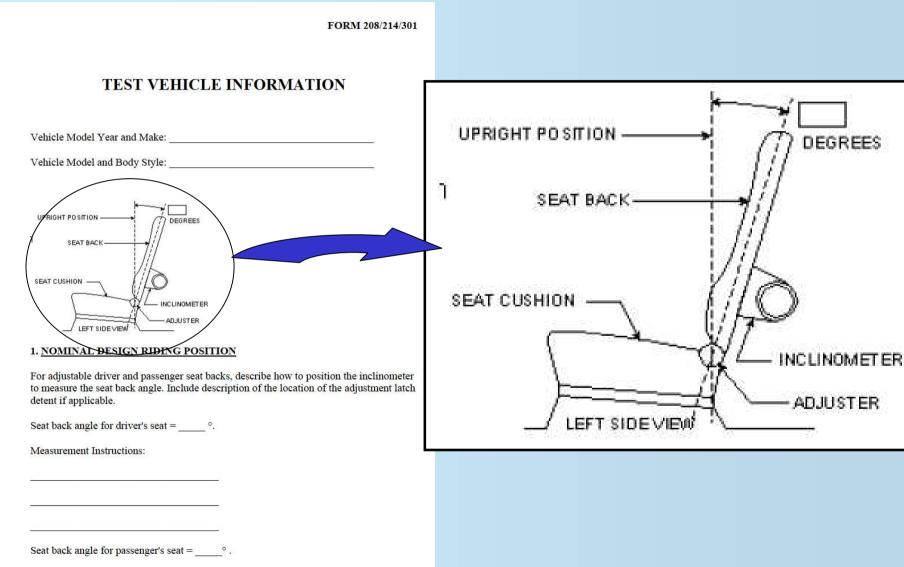


- Possible to drastically reduce dispersion through new measurement method based on SRP and design reference angle(4.5mm 29mm).
- When mounting back pan, overload is added due to correction of difference between H-point and SRP, so that backset tilts backward and backset value fluctuates: it should be referred to as "No Back Pan" closer to value in drawing.



Seat Back Angle Set Procedure


Same as current ECE R17 and FMVSS208, etc.



Measurement Instructions:

Conclusion

Propose test apparatus below







END