UN/SCEGHS/3/INF.5/Add.2

Sub-Committee of Experts on the Globally Harmonized System of Classification and Labelling of Chemicals (Third session, 10-12 July 2002)

DRAFT GHS

<u>PART 2</u>

[Blank page]

I

PART 2

PHYSICAL HAZARDS

CHAPTER 2.1

EXPLOSIVES

2.1.1 Definitions and general considerations

1.2.1.1.1 An explosive substance is a solid or liquid substance (or mixture of substances) which is in itself capable by chemical reaction of producing gas at such a temperature and pressure and at such a speed as to cause damage to the surroundings. Pyrotechnic substances are included even when they do not evolve gases.

2. A pyrotechnic substance is a substance or mixture of substances designed to produce an effect by heat, light, sound, gas or smoke or a combination of these as the result of non-detonative self-sustaining exothermic chemical reactions.

3._____An explosive article is an article containing one or more explosive substances.

- 4._____A pyrotechnic article is an article containing one or more pyrotechnic substances.
- 5.2.1.1.2 The class of explosives comprises:
 - (a) Explosive substances;
 - (b) Explosive articles, except devices containing explosive substances in such quantity or of such a character that their inadvertent or accidental ignition or initiation shall not cause any effect external to the device either by projection, fire, smoke, heat or loud noise; and
- (c) Substance and articles not mentioned under (a) and (b) above which are manufactured with the view to producing a practical, explosive or pyrotechnic effect.

<u>2.1.2</u> e<u>C</u>lassification criteria for substances</u>

6.2.1.2.1 Substances and articles of this class are assigned to one of the following six divisions depending on the type of hazard they present:

(a) Division 1.1 Substances and articles which have a mass explosion hazard (a mass _explosion is one which affects almost the entire load virtually _instantaneously);

(b)	Division 1.2 Substances and articles which have a projection hazard but not a mass explosion hazard;
(c)	Division 1.3 Substances and articles which have a fire hazard and either a minor blast hazard or a minor projection hazard or both, but not a mass explosion hazard:

	(i) combustion of which gives rise to considerable radiant heat; or (ii) which burn one after another, producing minor blast or projection effects or both;
(d)(d)	Division 1.4Substances and articles which present no significant hazard: substances and articles which present only a small hazard in the event of ignition or initiation. The effects are largely confined to the package and no projection of fragments of appreciable size or range is to be expected. An external fire shall not cause virtually instantaneous explosion of almost the entire contents of the package;
(e)	Division 1.5 Very insensitive substances which have a mass explosion hazard: substances which have a mass explosion hazard but are so insensitive that there is very little probability of initiation or of transition from burning to detonation under normal conditions;
(f)	Division 1.6 ——Extremely insensitive articles which do not have a mass explosion hazard: articles which contain only extremely insensitive detonating substances and which demonstrate a negligible probability of accidental initiation or propagation.

7.<u>2.1.2.2</u> Explosives are classified in one of the six divisions above based on Test Series 2 to 7 in Part I of the Manual of Tests and Criteria according to the following table:

Table 12.1.1 Criteria for explosives

Category	Criteria		
Unstable_ ¹ -a explosives or	For explosives of Divisions 1.1 to 1.6, the following are the core set of tests that need to be performed:		
explosives of Division 1.1 to 1.6	Explosibility:according to UN Test series 2 (Section 12 of the Manual of Tests and Criteria). Intentional explosives 2 b are not subject to UN Test series 2 according to UN Test series 3 (Section 13 of the Manual of Tests and Criteria)		
	Thermal stability: according to UN Test 3(c) (Sub-section 13.6.1 of the Manual of Tests and Criteria)		
	Further tests are necessary to allocate the correct Division		

Notes ¹a

Unstable explosives are those which are thermally unstable and/or too sensitive for normal handling and use. Special precautions are necessary.

^{2b} This comprises substances and articles which are manufactured with a view to producing a practical, explosive or pyrotechnic effect.

NOTE 1: Explosive substances in packaged form and articles may be classified under divisions 1.1 to 1.6 and, for some regulatory purposes, are further subdivided into compatibility groups A to S to distinguish technical requirements (see UN Model Regulations, <u>Cehapter 2.1</u>).

NOTE 2: Some explosive substances are wetted with water or alcohols or diluted with other substances to suppress their explosives properties. They may be treated differently from explosive substances (as desensitised explosives) for some regulatory purposes (e.g. transport).

NOTE 3: For classification tests on solid substances, the tests should be performed on the substance as presented. If for example, for the purposes of supply or transport, the same chemical is to be presented in a physical form different from that which was tested and which is considered likely to materially alter its performance in a classification test, the substance must also be tested in the new form.

2.1.3 Celassification criteria for mixtures

8._____The same criteria as for substances apply.

<u>2.1.4</u> <u>H</u>hazard communication

Allocation of label elements

<u>9.2.1.4.1</u> General and specific considerations concerning labelling requirements are provided in *Hazard Communication : Labelling* (Chapter 1.<u>34</u>). <u>Annex 2 contains summary tables about classification and</u> <u>labelling</u>. Annex 4-<u>3</u> contains examples of precautionary statements and pictograms which can be used where allowed by the competent authority.

	Division 1.1	Division 1.2	Division 1.3	Division 1.4	Division 1.5	Division 1.6
Symbol	Exploding bomb	Exploding bomb	Exploding bomb	1.4 on orange background ¹	1.5 on orange background ¹	1.6 on orange background ¹
Signal word	Danger	Danger	Danger	Warning	Warning	No signal word
Hazard statement	Explosive; mass explosion hazard	Explosive; severe projection hazard	Explosive; fire, blast or projection hazard.	Fire or projection hazard	May explode in fire	No hazard statement

Table <u>22.1.2</u>: Label elements for explosives

⁴a *Applies to substances and articles subject to some regulatory purposes (e.g. transport).*

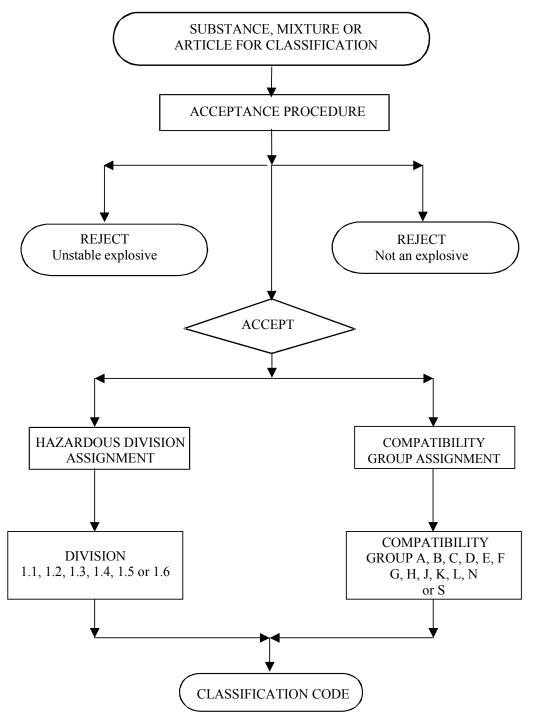
<u>2.1.5</u> <u>D</u>decision logic and guidance_²¹

2.1.5.1 Decision logic

10. _____ The classification of substances, mixtures and articles in the class of explosives and further allocation to a division is a very complex, three step procedure. Reference to Part I of Manual of Tests and Criteria of the UN Recommendations on the Transport of Dangerous Goods is necessary. The first step is to ascertain whether the substance has explosive effects (Test Series_1). The second step is the acceptance procedure (Test Series 2 to 4) and the third step is the assignment to a hazard division (Test Series 5 to 7). The classification procedure is according to the following decision logic (see Figures <u>1-2.1.1</u> to <u>32.1.3</u>).

Section 2.1.5 is not part of the agreed text on the harmonised classification for explosives developed by the UNCETDG-ILO Working Group, but has been provided in this chapter as additional guidance on the classification of substances and mixtures for explosivity.

Figure <u>12.1.1</u>: OVERALL SCHEME OF THE PROCEDURE FOR CLASSIFYING A SUBSTANCE OR ARTICLE



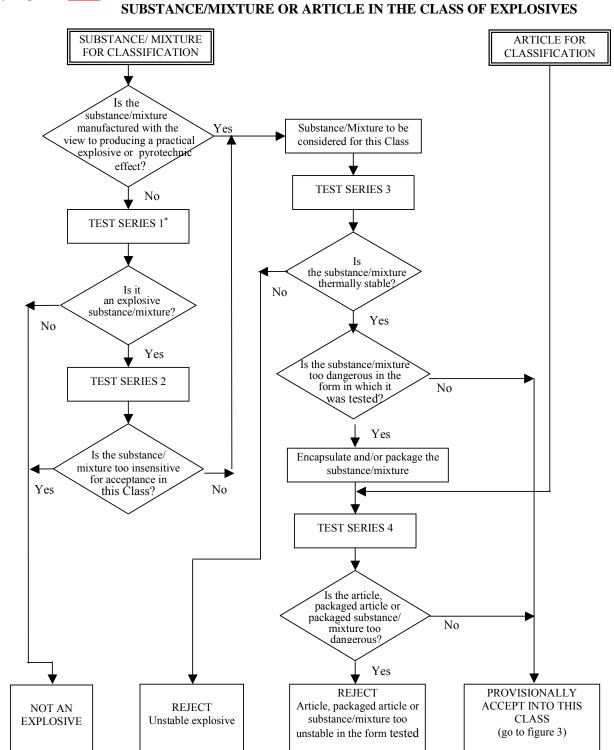
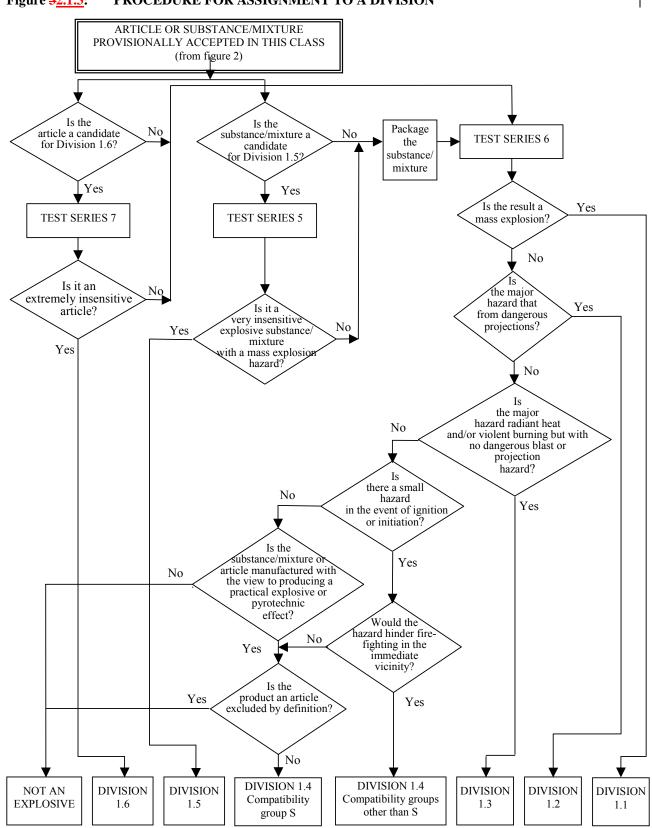


Figure 2:2.1.2:- PROCEDURE FOR PROVISIONAL ACCEPTANCE OF Α

For classification purposes, start with series 2.





$2.1.5.2 \qquad Guidance^{-3}$

<u>11.2.1.5.2.1</u> Explosive properties are associated with the presence of certain chemical groups in a molecule which can react to produce very rapid increases in temperature or pressure. The screening procedure is aimed at identifying the presence of such reactive groups and the potential for rapid energy release. If the screening procedure identifies the substance or mixture to be a potential explosive, the acceptance procedure (see section 10.3 of the Manual of Tests and Criteria) has to be performed.

NOTE: Neither a Series 1 type (a) propagation of detonation test nor a Series 2 type (a) test of sensitivity to detonative shock is required if the exothermic decomposition energy of organic materials is less than 800 J/g.

- 12.2.1.5.2.2 A substance or mixture is not classified as explosive if:
- (a) There are no chemical groups associated with explosive properties present in the molecule. Examples of groups which may indicate explosive properties are given in Table A6.1 in Appendix 6 of the Manual of Tests and Criteria; or
- (b) The substance contains chemical groups associated with explosive properties which include oxygen and the calculated oxygen balance is less than -200.
 - _____The oxygen balance is calculated for the chemical reaction:

 $\underline{C_x H_y O_z} + [x + (y/4) - (z/2)]. O_2 \rightarrow x. CO_2 + (y/2). H_2O$

_____using the formula:

	gen balance = -1	(00073 - 1)	- (2) = -	1/	
OXV	σ_{en} natance = -1	(h) (h)	V///1 - 7	umoieciiiar	weight
UAY	gon bulunee j	1000.12.A 'I	Y/2/ L	moreculu	worgint,

- (c) When the organic substance or a homogenous mixture of organic substances contain chemical groups associated with explosive properties but the exothermic decomposition energy is less than 500 J/g and the onset of exothermic decomposition is below 500 °C. (The temperature limit is to prevent the procedure being applied to a large number of organic materials which are not explosive but which will decompose slowly above 500 _°C to release more than 500 J/g.) The exothermic decomposition energy may be determined using a suitable calorimetric technique; or
- (d) For mixtures of inorganic oxidizing substances with organic material(s), the concentration of the inorganic oxidizing substance is:
 - _____less than 15 %, by mass, if the oxidizing substance is assigned to category 1 or 2; ______less than 30 %, by mass, if the oxidizing substance is assigned to category 3.

13.2.1.5.2.3 In the case of mixtures containing any known explosives, the acceptance procedure has to be performed.

<u>3</u>—Paragraphs 10-13 and the associated decision logic are not part of the agreed text on the harmonized classification for explosives developed by the UNCETDG-ILO Working Group, but have been provided in this chapter as additional guidance on the classification of substances and mixtures for explosivity.

CHAPTER 2.2

FLAMMABLE GASES

2.2.1 Definitions and general considerations

1._____A flammable gas is a gas having a flammable range with air at 20 °C and a standard pressure of 101.3 kPa.

2._____There are no general considerations.

<u>2.2.2</u> Celassification criteria for substances

3._____A flammable gas is classified in one of the two categories for this class according to the following table:

Category	Criteria
1	Gases, which at 20 °C and a standard pressure of 101.3 kPa:
	(a) are ignitable when in a mixture of 13% or less by volume in air; or
	(b) have a flammable range with air of at least 12 percentage points regardless of the lower flammable limit.
2	Gases, other than those of category 1, which, at 20 °C and a standard pressure of 101.3 kPa, have a flammable range while mixed in air.

Table 12.2.1 Criteria for flammable gases

NOTE 1: Ammonia and methyl bromide may be regarded as special cases for some regulatory purposes.

NOTE 2: For the classification of aerosols, see Chapter 2.3.

<u>2.2.3</u> Celassification criteria for mixtures

4._____The same criteria as for substances apply.

<u>2.2.4</u> <u>H</u>hazard communication

Allocation of label elements

5. General and specific considerations concerning labelling requirements are provided in *Hazard Communication : Labelling* (Chapter 1.34). <u>Annex 2 contains summary tables about classification and</u> <u>labelling</u>. Annex 4-3 contains examples of precautionary statements and pictograms which can be used where allowed by the competent authority.

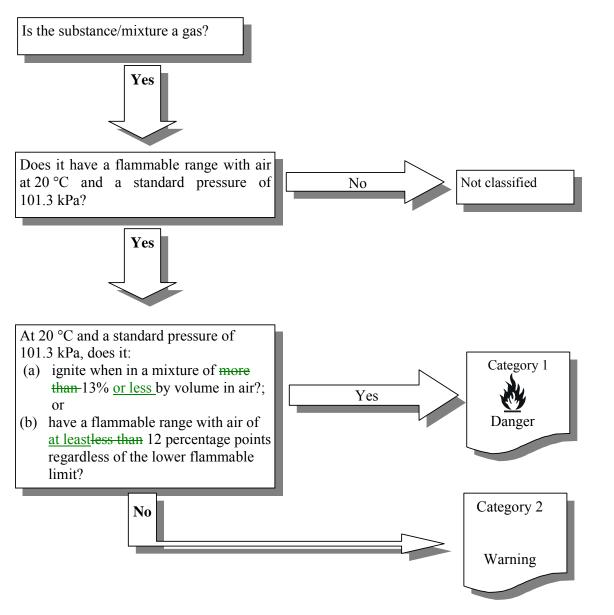
Table 22.2.2: Label elements for flammable gases

	Category 1	Category 2
Symbol	Flame	No symbol used
Signal word	Danger	Warning
Hazard statement	Extremely flammable gas	Flammable gas

<u>2.2.5</u> Ddecision logic and guidance ¹

<u>2.2.5.1</u> Decision logic

6._____To classify a flammable gas, data on its flammability are required. The classification is according to the following decision logic.



¹ <u>Paragraphs 6-7Section 2.2.5</u> and the associated decision logic areis not part of the agreed text on the harmonised classification for flammable gases developed by the UNCETDG-ILO Working Group, but have has been provided in this chapter as additional guidance on the classification of gaseous substances and mixtures for flammability.

<u>2.2.5.2</u> Guidance²

7._____Flammability should be determined by tests or by calculation in accordance with methods adopted by ISO (see ISO 10156:1996 <u>Gases and gas mixtures – Determination of fire potential and oxidizing ability for the selection of cylinder valve outlets</u>). Where insufficient data are available to use these methods, tests by a comparable method recognized by the competent authority may be used.

<u>2.2.6</u> Eexample: Classification of a flammable gas mixture by calculation according to ISO 10156^{2}

<u>Formula</u>

$$\sum_{i=1}^{n} \frac{V\%}{Tci}$$

Where:

- V% is the equivalent flammable gas content
- Tci is the maximum concentration of a flammable gas in N_2 at which the mixture is still not flammable in air
- i is the first gas in the mixture
- n is the nth gas in the mixture
- Ki is the equivalency factor for an inert gas versus nitrogen

Criterion:

$$\sum_{i=1}^{n} \frac{V\%}{Tci} \ge 1$$

Gas Mixture

_____For the purpose of this example the following is the gas mixture to be used

 $2\%(H_2) + 6\%(CH_4) + 27\%(Ar) + 65\%(He)$

Calculation

1

Ascertain the equivalency factors (Ki) for the inert gases versus nitrogen

<u>Ki</u> (Ar) = 0.5<u>Ki</u> (He) = 0.5

² Paragraphs 6-7 and the associated decision logic are not part of the agreed text on the harmonised classification for flammable gases developed by the UNCETDG ILO Working Group, but have been provided in this chapter as additional guidance on the classification of gaseous substances and mixtures for flammability.

²³ This example is not part of the agreed text on the harmonised classification for flammable gases developed by the UNCETDG-ILO Working Group, but have been provided in this chapter as additional guidance on the classification of gaseous mixtures for flammability.

2	Calculate the equivalent mixture with nitrogen as balance gas using the Ki figures for the inert gases.	
	$2\%(H_2) + 6\%(CH_4) + [27\%x0.5 + 65\%x0.5](N_2) = 2\%(H_2) + 6\%(CH_4) + 46\%(N_2) = 54\%$	
3	Adjust the sum of the contents to 100%	
<u> </u>	$-\frac{100}{54} \times [2\%(H_2) + 6\%(CH_4) + 46\%(N_2)] = 3.7\%(H_2) + 11.1\%(CH_4) + 85.2\%(N_2)$	
4	Ascertain the Tci coefficients for the flammable gases	
5	Tci $H_2 = 5.7\%$ Tci $CH_4 = 14.3\%$ Calculate the flammability of the equivalent mixture using the formula.	
5	Calculate the nanimatinity of the equivalent inixture using the formula.	1
	$\sum_{i=1}^{n} \frac{V\%}{Tci} = \frac{3.7}{5.7} + \frac{11.1}{14.3} = 1.42$	
	1.42 > 1, <u> </u>	1

[Blank page]

CHAPTER 2.3:

FLAMMABLE AEROSOLS

2.3.1 Definitions and general considerations

Aerosols, this means aerosol dispensers, are any non-refillable receptacles made of metal, glass or plastics and containing a gas compressed, liquefied or dissolved under pressure, with or without a liquid, paste or powder, and fitted with a release device allowing the contents to be ejected as solid or liquid particles in suspension in a gas, as a foam, paste or powder or in a liquid state or in a gaseous state.

2._____There are no general considerations.

<u>2.3.2</u> Celassification criteria

3.2.3.2.1 Aerosols should be considered for classification as flammable if they contain any component which is classified as flammable according to the GHS criteria, i.e.:

flammable liquids (see Chapter 2.6);

flammable gases (see Chapter 2.2).

flammable solids (see Chapter 2.7);

NOTE: Flammable components do not cover pyrophoric, self-heating or water-reactive substances because such components are never used as aerosol contents.

4.2.3.2.2 A flammable aerosol is classified in one of the two categories for this Class on the basis of its components, of its chemical heat of combustion and, if applicable, of the results of the foam test (for foam aerosols) and of the ignition distance test and enclosed space test (for spray aerosols). See decision logic in par. 6 below 2.3.4.1.

<u>2.3.3</u> <u>H</u>hazard communication

Allocation of label elements

General and specific considerations concerning labelling requirements are provided in *Hazard Communication : Labelling* (Chapter 1.34). <u>Annex 2 contains summary tables about classification and</u> <u>labelling</u>. Annex 4-3 contains examples of precautionary statements and pictograms which can be used where allowed by the competent authority.

Table 12.3.1: Label elements for flammable aerosols

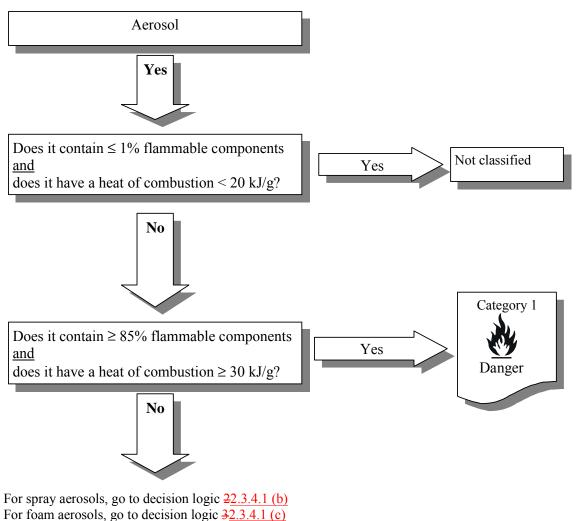
	Category 1	Category 2
Symbol	Flame	Flame
Signal word	Danger	Warning
Hazard statement	Extremely flammable aerosol	Flammable aerosol

<u>2.3.4</u> Ddecision logic and guidance.⁴

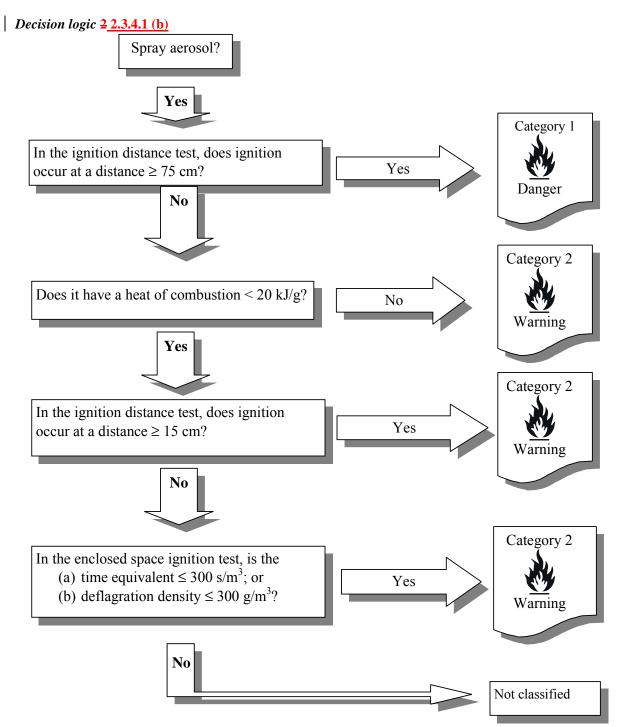
2.3.4.1 Decision logic

6.______To classify a flammable aerosol, data on its flammable components, on its chemical heat of combustion and, if applicable, the results of the foam test (for foam aerosols) and of the ignition distance test and enclosed space test (for spray aerosols) are required. Classification should be made according to the following decision logics.

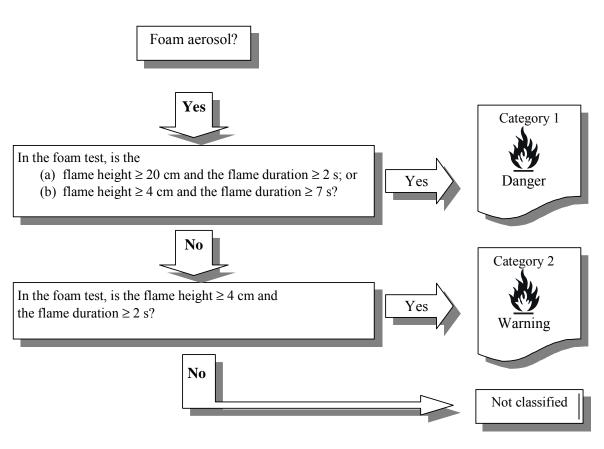
Decision logic **1**<u>2.3.4.1 (a)</u>



⁴ Paragraphs 6-8 and the associated decision logic are not part of the agreed text on the harmonised elassification for flammable aerosols developed by the UNCETDG-ILO Working Group, but have been provided in this chapter as additional guidance on the classification of aerosols for flammability



1



<u>2.3.4.2</u> Guidance²

7.2.3.4.2.1 The chemical heat of combustion (Δ Hc), in kilojoules per gram (kJ/g), is the product of the theoretical heat of combustion (Δ Hcomb), and a combustion efficiency, usually less than 1.0 (a typical combustion efficiency is 0.95 or 95%.).

For a composite aerosol formulation, the chemical heat of combustion is the summation of the weighted heats of combustion for the individual components, as follows:

 $\underline{\Delta H_{c} (product)} = \Sigma [I\% \times \Delta H_{c(I)}]$

_____where:

The chemical heats of combustion can be found in literature, calculated or determined by tests (see ASTM D 240, ISO/FDIS 13943:1999 (E/F) 86.1 to 86.3 and NFPA 30B).

8.2.3.4.2.2 See Annex 11 [section 31 of the Manual of Tests and Criteria] for Ignition Distance Test, Enclosed Space Ignition Test and Aerosol Foam Flammability Test.

² <u>Paragraphs 6-8 and the associated decision logic are The guidance in 2.3.4.2 is not part of the</u> agreed text on the harmonised classification for flammable aerosols developed by the UNCETDG-ILO Working Group, but have has been provided in this chapter as additional guidance on the classification of aerosols for flammability.

CHAPTER 2.4:

OXIDIZING GASES

2.4.1 Definitions and general considerations

1._____An oxidizing gas is any gas which may, generally by providing oxygen, cause or contribute to the combustion of other material more than air does.

2. There are no general considerations.

<u>2.4.2</u> Celassification criteria for substances

3. An oxidizing gas is classified in a single category for this class according to the following table:

Table <u>12.4.1</u> :	Criteria for	oxidizing gases
-----------------------	--------------	-----------------

Category	Criteria
1	Any gas which may, generally by providing oxygen, cause or contribute to the combustion of other material more than air does.

<u>2.4.3</u> Celassification criteria for mixtures

4._____The same criteria as for substances apply.

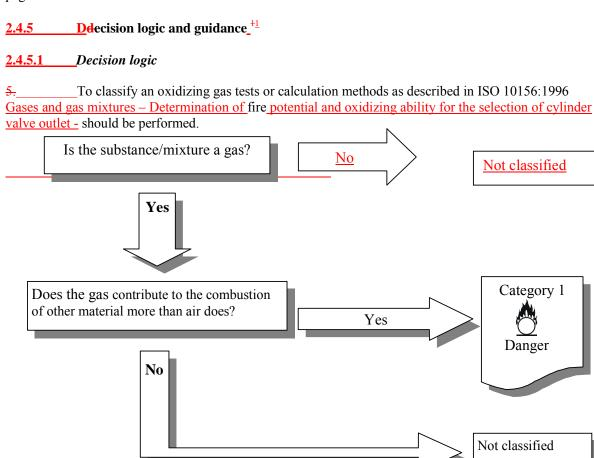
<u>2.4.4</u> <u>H</u>hazard communication

Allocation of label elements

General and specific considerations concerning labelling requirements are provided in *Hazard Communication : Labelling* (Chapter 1.34). <u>Annex 2 contains summary tables about classification and</u> <u>labelling</u>. Annex 4-3 contains examples of precautionary statements and pictograms which can be used where allowed by the competent authority.

	Category 1		
Symbol	Flame over circle		
Signal word	Danger		
Hazard statement	May cause or intensify fire; oxidizer		

Table 22.4.2 Label elements for oxidizing gases



¹ Section 2.4.5 is not part of the agreed text on the harmonized classification for oxidizing gases developed by the UNCETDG-ILO Working Group, but has been provided in this chapter as additional guidance on the classification of gases for oxidizing properties.

2.4.5.2 Example of the classification of an oxidizing gas mixture by calculation according to ISO -10156²

<u>Formula</u>

$$\sum_{i}^{n} V\% xCi$$

When	re:
V%	is the volume percentage of a gas
Ci	is the coefficient of oxygen equivalency
i	is the first gas in the mixture
<u>n</u>	is the n th gas in the mixture

NOTE: - Balance gas is not taken into consideration.

Criterion:

$$\sum_{i}^{n} V\% \times Ci \ge 21$$

Gas Mixture

For the purpose of this example the following is the gas mixture to be used

$$9\%(O_2) + 16\%(N_2O) + 75\%(N_2)$$

Calculation

1 Ascertain the coefficient of oxygen equivalency (Ci) for the oxidizing gases in the mixture

 $\begin{array}{c} \underline{\quad Ci (N_2O) = 0.6 (nitrous oxide)} \\ \underline{\quad Ci (O)= 1 (oxygen)} \\ \underline{\quad Ci (all other oxidizing gases) = 40} \end{array}$

2 Calculate if the gas mixture is oxidizing using the coefficient of oxygen equivalency figures for the oxidizing gases

$$9\%(O_2) + 16\%(N_2O) + 75\%(N_2) = (9 \text{ x } 1) + (16 \text{ x } 0.6)$$

18.6 < 21

Therefore the mixture is considered less oxidizing than air.

² This example is not part of the agreed text on the harmonised classification for oxidizing gases developed by the UNCETDG-ILO Working Group, but have been provided in this chapter as additional guidance on the classification of gaseous mixtures for oxidizing properties.

If the gas mixture had been 0.6 % F_2 in Nitrogen, the equivalent calculation would have been

 $0.6\%(F_2) + 99.4\%(N_2)$

The coefficient of oxygen equivalency (Ci) for $F_2 = 40$

40 x 0.6 = 24 > 21

Therefore the mixture is considered more oxidizing than air.

CHAPTER 2.5:

GASES UNDER PRESSURE

2.5.1 Definitions and general considerations

1. Gases under pressure are gases which are contained in a receptacle at a pressure not less than 280 kPa at 20 °C or as a refrigerated liquid.

They comprise compressed gases; liquefied gases; dissolved gases; refrigerated liquefied gases.

2._____There are no general considerations.

<u>2.5.2.</u> Celassification criteria for substances

3. Gases are classified, according to their physical state when packaged, in one of four groups in the following table:

Group	Criteria		
Compressed gas	A gas which when packaged under pressure is entirely gaseous at -50 °C; including all gases with a critical temperature \leq -50 °C.		
Liquefied gas	A gas which when packaged under pressure, is partially liquid at temperatures above -50 °C. A distinction is made between:		
	$\frac{i}{a}$ High pressure liquefied gas: a gas with a critical temperature between -50°C and +65°C; and		
	$\frac{ii}{b}$ Low pressure liquefied gas: a gas with a critical temperature above +65°C.		
Refrigerated liquefied gas	A gas which when packaged is made partially liquid because of its low temperature.		
Dissolved gas	A gas which when packaged under pressure is dissolved in a liquid phase solvent.		

Table 12.5.1: Criteria for gases under pressure

The critical temperature is the temperature above which a pure gas cannot be liquefied, regardless of the degree of compression.

<u>2.5.3</u> <u>C</u>elassification criteria for mixtures

4. The same criteria as for substances apply.

<u>2.5.4</u> <u>H</u>hazard communication

Allocation of label elements

I

5. General and specific considerations concerning labelling requirements are provided in *Hazard Communication : Labelling* (Chapter 1.34). <u>Annex 2 contains summary tables about classification and</u> <u>labelling</u>. Annex 4-3 contains examples of precautionary statements and pictograms which can be used where allowed by the competent authority

	Compressed gas	Liquefied gas	Refrigerated liquefied gas	Dissolved gas
Symbol	Gas cylinder	Gas cylinder	Gas cylinder	Gas cylinder
Signal word	Warning	Warning	Warning	Warning
Hazard statement	Contains gas under pressure; may explode if heated	Contains gas under pressure; may explode if heated	Contains refrigerated gas; may cause cryogenic burns or injury	Contains gas under pressure; may explode if heated

Table <u>22.5.2</u>: Label elements for gases under pressure

Ddecision logic and guidance¹ 2.5.5 2.5.5.1 Decision logic Classification can be made according to the following decision logic. Substance or mixture Not classified Is (a) the vapour pressure at 50 °C greater than 3 bar?; or No (b) the substance or mixture completely gaseous at 20°C and 101.3kPa? Yes Dissolved gas Is the gas dissolved in a liquid solvent under pressure? Yes Warning No Liquefied gas Yes Is the critical temperature above +65 °C? Warning No Liquefied gas Is the critical temperature between -50 °C and +65 °C? Yes Warning No Refrigerated liquefied gas Is the gas made partially liquid because of its low Yes temperature? Warning No Compressed gas Is the gas entirely in gaseous state at -50 °C? Yes Warning 1

<u>Paragraphs 6 7 and the associated decision logic areSection 2.5.5 is</u> not part of the agreed text on the harmonised classification for gases under pressure developed by the UNCETDG-ILO Working Group, but have-has been provided in this chapter as additional guidance on the classification of gases under pressure.

 2.5.5.2
 Guidance

 7.
 For this group of gases, the following information is required to be known:

 The vapour pressure at 50 °C;

 The physical state at 20 °C at standard ambient pressure;

 The critical temperature.

In order to classify a gas, the above data are needed. Data can be found in literature, calculated or determined by testing. Most pure gases are already classified in the UN Model Regulations. Most one off mixtures require additional calculations that can be very complex.

CHAPTER 2.6:

FLAMMABLE LIQUIDS

2.6.1 Definitions and general considerations

1._____A flammable liquid means a liquid having a flash point of not more than 93 °C.

2._____There are no general considerations.

A liquid is a substance which at 50 °C has a vapour pressure of not more than 300 kPa (3 bar), which is not completely gaseous at 20 °C and at a standard pressure of 101.3 kPa, and which has a melting point or initial melting point of 20 °C or less at a standard pressure of 101.3 kPa. A viscous substance for which a specific melting point cannot be determined shall be subjected to the ASTM D 4359-90 test; or to the test for determining fluidity (penetrometer test) prescribed in section 2.3.4 of Annex A of the European Agreement concerning the International Carriage of Dangerous Goods by Road (ADR).

2.6.2 Classification criteria for substances

3._____A flammable liquid is classified in one of the four categories for this class according to the following table:

Category	Criteria
1	Flash point < 23 °C and initial boiling point \leq 35 °C
2	Flash point < 23 °C and initial boiling point > 35 °C
3	Flash point \ge 23 °C and \le 60 °C
4	Flash point > 60 °C and \leq 93 °C

Table <u>1</u> 2.6.1 :	Criteria	for flamma	ble liquids

NOTE 1: Gas oils, diesel and light heating oils in the flash point range of 55 °C to 75 °C may be regarded as a special group for some regulatory purposes.

NOTE 2: Liquids with a flash point of more than 35 °C may be regarded as non-flammable liquids for some regulatory purposes (e.g. transport) if negative results have been obtained in the sustained combustibility test L.2 of the Manual of Tests and Criteria.

NOTE 3: Viscous flammable liquids such as paints, enamels, lacquers, varnishes, adhesives and polishes may be regarded as a special group for some regulatory purposes (e.g. transport). The classification or the decision to consider these liquids as non-flammable may be determined by the pertinent regulation or competent authority.

<u>2.6.3</u> Classification criteria for mixtures

4._____The same criteria as for substances apply.

<u>2.6.4</u> Hazard communication

Allocation of label elements

5. General and specific considerations concerning labelling requirements are provided in *Hazard Communication : Labelling* (Chapter 1.34). <u>Annex 2 contains summary tables about classification and labelling</u>. Annex 4-3 contains examples of precautionary statements and pictograms which can be used where allowed by the competent authority

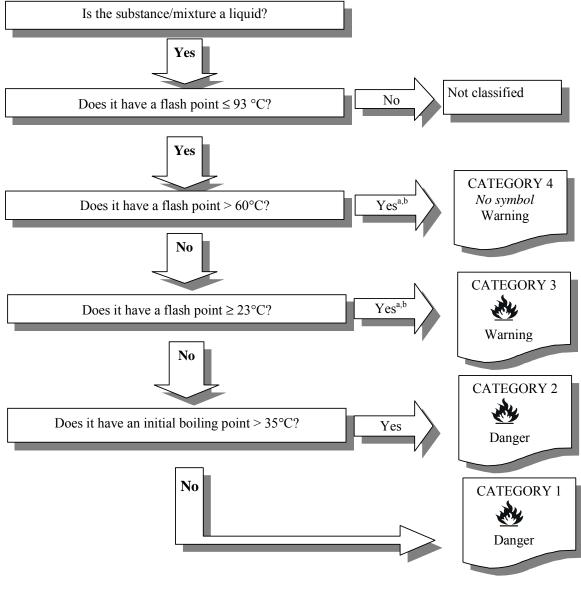
	Category 1	Category 2	Category 3	Category 4
Symbol	Flame	Flame	Flame	No symbol used
Signal word	Danger	Danger	Warning	Warning
Hazard statement	Extremely flammable liquid and vapour	Highly flammable liquid and vapour	Flammable liquid and vapour	Combustible liquid

Table <u>22.6.2</u>: Label elements for flammable liquids

<u>2.6.5</u> Detection logic and guidance¹

<u>2.6.5.1</u> Decision logic

6._____Once flash point and initial boiling point are known, the classification of the substance or mixture and the relevant harmonized label information can be obtained with the following decision tree:



¹ <u>Paragraphs 6 and the associated decision logic are notSection 2.6.5 is</u> part of the agreed text on the harmonised classification for flammable liquids developed by the UNCETDG-ILO Working Group, but <u>have-has</u> been provided in this chapter as additional guidance on the classification of liquids for flammability.

- ^a _____Gas oils, diesel and light heating oils in the flash point range of 55 °C to 75 °C may be regarded as a special group for some regulatory purposes as these hydrocarbons mixtures have varying flash point in that range. Thus classification in category 3 or 4 of these products may be determined by the pertinent regulation or competent authority.
- Liquids with a flash point of more than 35 °C may be regarded as non-flammable liquids for some regulatory purposes (e.g. transport) if negative results have been obtained in the sustained combustibility test L2 of the Manual of Tests and Criteria.

<u>2.6.5.2</u> Guidance²

7.2.6.5.2.1 In order to classify a flammable liquid, data on its flash point and initial boiling point are needed. Data can be determined by testing, found in literature or calculated.

8.2.6.5.2.2 In the case of mixtures³² containing known flammable liquids in defined concentrations, although they may contain non-volatile components e.g. polymers, additives, the flash point need not be determined experimentally if the calculated flash point of the mixture, using the method given in paragraph 9-2.6.5.2.3 below, is at least 5 °C greater than the relevant classification criterion and provided that

- (a) The composition of the mixture is accurately known (if the material has a specified range of composition, the composition with the lowest calculated flash point should be selected for assessment);
- (b) The flash point (closed cup as given in point 112.6.5.2.5 below) of each component is known (an appropriate correlation has to be applied when these data are extrapolated to other temperatures than test conditions);
- (c) The activity coefficient is known for each component as present in the mixture including the temperature dependence;
- (d) The liquid phase is homogeneous.
- 9.2.6.5.2.3 A suitable method is described in Gmehling and Rasmussen (Ind. Eng. Chem. Fundament, 21, 186, (1982)). For a mixture containing non-volatile components, e.g. polymers or additives, the flash point is calculated from the volatile components. It is considered that a non-volatile component only slightly decreases the partial pressure of the solvents and the calculated flash point is only slightly below the measured value.
- <u>10.2.6.5.2.4</u> If data are not available, the flash point and the initial boiling point shall be determined through testing. The flash point shall be determined by closed-cup test method. Open-cup tests are acceptable only in special cases.
- 11.2.6.5.2.5 The following is a list of documents describing methods for determining the flash point of flammable liquids.

² Paragraphs 7-11 are not part of the agreed text on the harmonised elassification for flammable liquids developed by the UNCETDG-ILO Working Group, but have been provided in this chapter as additional guidance on the classification of liquids for flammability.

____Screening procedures are well established for ideal mixtures of solvents, i.e. mainly hydrocarbons.

International standards:

ISO 1516 ISO 1523 ISO 3679 ISO 3680

National standards:

Association française de normalisation, AFNOR, Tour Europe, 92049 Paris La Défense: French Standard NF M 07 - 019 French Standards NF M 07 - 011 / NF T 30 - 050 / NF T 66 - 009 French Standard NF M 07 - 036

American Society for Testing Materials, 1916 Race Street, Philadelphia, Penna 19103: ASTM D 3828-93, Standard Test Methods for Flash Point by Small Scale Closed Tester ASTM D 56-93, Standard Test Method for Flash Point by Tag Closed Tester ASTM D 3278-96, Standard Test Methods for Flash Point of Liquids by Setaflash Closed-Cup Apparatus ASTM D 0093-96, Standard Test Methods for Flash Point by Pensky-Martens Closed Cup Tester

British Standards Institution, Linford Wood, Milton Keynes, MK14 6LE: British Standard BS EN 22719 British Standard BS 2000 Part 170

Deutscher Normenausschuss: Standard DIN 51755 (flash points below 65 °C) Standard DIN 51758 (flash points 65 °C to 165 °C) Standard DIN 53213 (for varnishes, lacquers and similar viscous liquids with flash points below 65 °C)

State Committee of the Council of Ministers for Standardization, 113813, GSP, Moscow, M-49 Leninsky Prospect, 9: GOST 12.1.044-84

[Blank page]

CHAPTER 2.7

FLAMMABLE SOLIDS

2.7.1 Definitions and general considerations

1._____A flammable solid is a solid <u>thatwhich</u> is readily combustible, or may cause or contribute to fire through friction.

Readily combustible solids are powdered, granular, or pasty substances which are dangerous if they can be easily ignited by brief contact with an ignition source, such as a burning match, and if the flame spreads rapidly.

2. _____There are no general considerations.

2.7.2 Classification criteria for substances

3.<u>2.7.2.1</u> Powdered, granular or pasty substances shall be classified as readily combustible solids when the time of burning of one or more of the test runs, performed in accordance with the test method described in the Manual of Tests and Criteria, Part III, sub-section 33.2.1, is less than 45 s or the rate of burning is more than 2.2 mm/s.

4.2.7.2.2 Powders of metals or metal alloys shall be classified as flammable solids when they can be ignited and the reaction spreads over the whole length of the sample in 10 minutes or less.

5.2.7.2.3 Solids which may cause fire through friction shall be classified in this class by analogy with existing entries (e.g. matches) until definitive criteria are established.

6.2.7.2.4 A flammable solid is classified in one of the two categories for this class using Method N.1 as described in 33.2.1 of the Manual of Tests and Criteria according to the following table:

Category	Criteria	
1	Burning rate test:	
	Substances other than metal powders:	
	-(a) wetted zone does not stop fire and	
	-(b) burning time < 45 seconds or burning rate > 2.2	
	_mm/second	
	Metal powders:	
	burning time ≤ 5 minutes	
2	Burning rate test:	
	Substances other than metal powders:	
	- <u>(a)</u> wetted zone stops the fire for at least 4 minutes and	
	- (b) burning time < 45 seconds or burning rate > 2.2	
	mm/second	
	Metal powders:	
	burning time > 5 minutes and \leq 10 minutes	

Table 12.7.1 Criteria for flammable solids

NOTE-1: For classification tests on solid substances, the tests should be performed on the substance as presented. If for example, for the purposes of supply or transport, the same chemical is to be presented in a physical form different from that which was tested and which is considered likely to materially alter its performance in a classification test, the substance must also be tested in the new form.

<u>2.7.3</u> Classification criteria for mixtures

7._____The same criteria as for substances apply.

<u>2.7.4</u> Hazard communication

Allocation of label elements

8. General and specific considerations concerning labelling requirements are provided in *Hazard Communication : Labelling* (Chapter 1.34). <u>Annex 2 contains summary tables about classification and</u> <u>labelling</u>. Annex 4.3 contains examples of precautionary statements and pictograms which can be used where allowed by the competent authority.

	Category 1	Category 2
Symbol	Flame	Flame
Signal word	Danger	Warning
Hazard statement	Flammable solid	Flammable solid

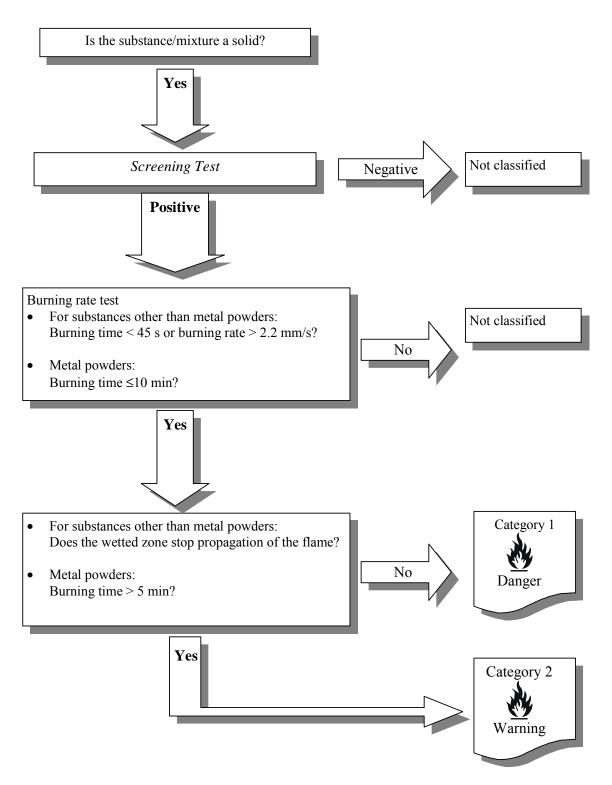
Table 22.7.1: Label elements for flammable solids

<u>2.7.5</u> Decision logic and guidance¹

Decision logic

9. To classify a flammable solid, the test method N.1 as described in 33.2.1 of the Manual of Tests and Criteria should be performed. The procedure consists of two tests: a preliminary screening test and a burning rate test. Classification is according to the following decision tree.

<u>Paragraph 9 and the associated decision logic areSection 2.7.5 is</u> not part of the agreed text on the harmonised classification for flammable solids developed by the UNCETDG-ILO Working Group, but have has been provided in this chapter as additional guidance on the classification of solids for flammability.



[Blank page]

CHAPTER 2.8:

SELF-REACTIVE SUBSTANCES

2.8.1 Definitions and general considerations

1. Self-reactive substances are thermally unstable liquid or solid substances liable to undergo a strongly exothermic decomposition even without participation of oxygen (air). This definition excludes substances or mixtures classified under the GHS as explosive, organic peroxides or as oxidizing.

2._____There are no general considerations.

<u>2.8.2</u> Classification criteria for substances and mixtures

3.2.8.2.1 Any self-reactive substance should be considered for classification in this class unless:

- (a) They are explosives, according to the GHS criteria of Chapter 2.1;
- (b) They are oxidizing substances, according to the GHS criteria of Chapters 2.13 or 2.14;
 - (c) They are organic peroxides, according to the GHS criteria of Chapter 2.15;
- (d) Their heat of decomposition is less than 300 J/g; or
 - (e) Their self-accelerating decomposition temperature (SADT) is greater than 75 °C for a 50 kg package.

4.2.8.2.2 Self-reactive substances are classified in one of the seven categories of "types A to G" for this class, according to the following principles:

- (a) Any self-reactive substance which can detonate or deflagrate rapidly, as packaged, will be defined as self-reactive substance **TYPE A**;
- (b) Any self-reactive substance possessing explosive properties and which, as packaged, neither detonates nor deflagrates rapidly, but is liable to undergo a thermal explosion in that package will be defined as self-reactive substance **TYPE B**;
- (c) Any self-reactive substance possessing explosive properties when the substance as packaged cannot detonate or deflagrate rapidly or undergo a thermal explosion will be defined as self-reactive substance **TYPE C**;
- (d) Any self-reactive substance which in laboratory testing:
 - (i) detonates partially, does not deflagrate rapidly and shows no violent effect when heated under confinement; or
 - (ii) does not detonate at all, deflagrates slowly and shows no violent effect when heated under confinement; or

- (iii) does not detonate or deflagrate at all and shows a medium effect when heated under confinement; will be defined as self-reactive substance **TYPE D**;
 - (e) Any self-reactive substance which, in laboratory testing, neither detonates nor deflagrates at all and shows low or no effect when heated under confinement will be defined as self-reactive substance **TYPE E**;
- (f) Any self-reactive substance which, in laboratory testing, neither detonates in the cavitated state nor deflagrates at all and shows only a low or no effect when heated under confinement as well as low or no explosive power will be defined as self-reactive substance **TYPE F**;
- (g) Any self-reactive substance which, in laboratory testing, neither detonates in the cavitated state nor deflagrates at all and shows no effect when heated under confinement nor any explosive power, provided that it is thermally stable (self-accelerating decomposition temperature is 60 °C to 75 °C for a 50 kg package), and, for liquid mixtures, a diluent having a boiling point not less than 150 °C is used for desensitisation will be defined as self-reactive substance **TYPE G**. If the mixture is not thermally stable or a diluent having a boiling point less than 150 °C is used for desensitisation, the mixture shall be defined as self-reactive substance **TYPE F**.

NOTE 1: Type G has no hazard communication elements assigned but should be considered for properties belonging to other hazard classes.

NOTE 2: Types A to G may not be necessary for all systems.

<u>2.8.3</u> Hazard communication

Allocation of label elements

5. General and specific considerations concerning labelling requirements are provided in *Hazard Communication : Labelling* (Chapter 1.34). Annex 2 contains summary tables about classification and labelling. Annex 4.3 contains examples of precautionary statements and pictograms which can be used where allowed by the competent authority.

	Туре А	Туре В	Type C and D	Type E and F	Type G ^{1a}
Symbol	Exploding bomb	Exploding bomb and flame	Flame	Flame	There are no label elements
Signal word	Danger	Danger	Danger	Warning	allocated to
Hazard statement	Heating may cause an explosion	Heating may cause a fire or explosion	Heating may cause a fire	Heating may cause a fire	this hazard category

Table 12.8.1 Label elements for self-reactive substances

¹^a Type G has no hazard communication elements assigned but should be considered for properties belonging to other hazard classes.

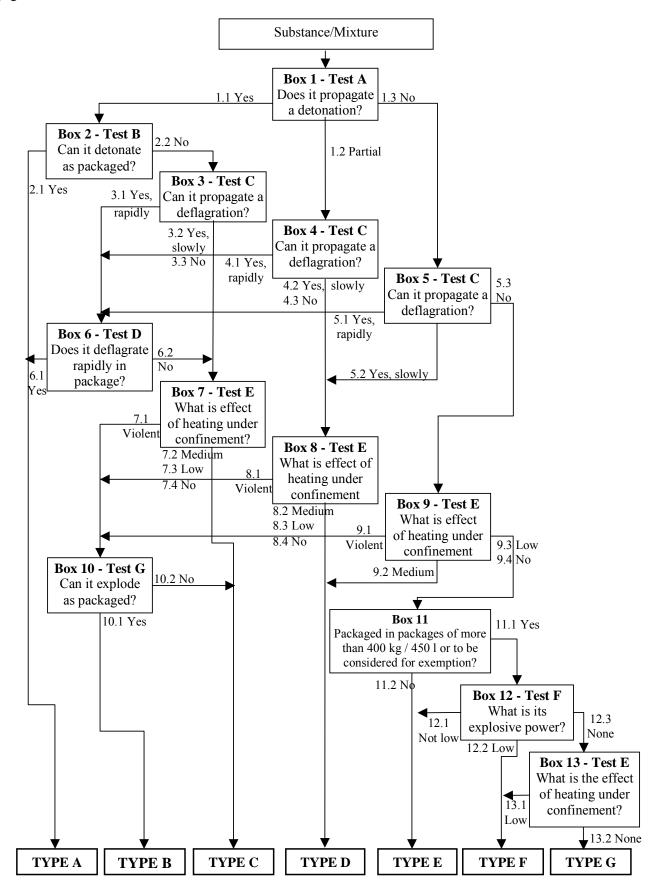
<u>2.8.4</u> Decision logic and guidance¹

2.8.4.1 Decision logic

To classify a self-reactive substance test series A to H as described in Part II of the Manual of Tests and Criteria should be performed. Classification is according to the **following** decision logic.

6._____The properties of self-reactive substances which are decisive for their classification should be determined experimentally. Test methods with pertinent evaluation criteria are given in the Manual of Tests and Criteria, Part II (test series A to H).

¹ <u>Paragraphs 5-7 and the associated decision logic areSection 2.8.4 is</u> not part of the agreed text on the harmonised classification for self-reactive substances developed by the UNCETDG-ILO Working Group, but <u>have has</u> been provided in this chapter as additional guidance on the classification of self-reactive substances.



2.8.4.2 *Guidance*

The classification procedures for self-reactive substances need not be applied if:

- (a) There are no chemical groups present in the molecule associated with explosive or selfreactive properties; examples of such groups are given in Tables A6.1 and A6.2 in the Manual of Tests and Criteria, Appendix 6; or
- (b) For a single organic substance or a homogeneous mixture of organic substances, the estimated SADT is greater than 75 °C or the exothermic decomposition energy is less than 300J/g. The onset temperature and decomposition energy may be estimated using a suitable calorimetric technique (see 20.3.3.3 of the Manual of Tests and Criteria).

[Blank page]

CHAPTER 2.9:

PYROPHORIC LIQUIDS

2.9.1 Definitions and general considerations

1._____A pyrophoric liquid is a liquid which, even in small quantities, is liable to ignite within five minutes after coming into contact with air.

2._____There are no general considerations.

2.9.2 Classification criteria for substances

3. A pyrophoric liquid is classified in a single category for this class using test N.3 in 33.3.1.5 of the Manual of Tests and Criteria according to the following table:

Table 12.9.1 Criteria for pyrophoric liquids

Category	Criteria
1	The liquid ignites within 5 min when added to an inert carrier and exposed to air, or it ignites or chars a filter paper on contact with air within 5 min.

2.9.3 Classification criteria for mixtures

4._____The same criteria as for substances apply.

2.9.4 Hazard communication

Allocation of label elements

5. General and specific considerations concerning labelling requirements are provided in *Hazard Communication : Labelling* (Chapter 1.34). <u>Annex 2 contains summary tables about classification and</u> <u>labelling</u>. Annex 4-3 contains examples of precautionary statements and pictograms which can be used where allowed by the competent authority.

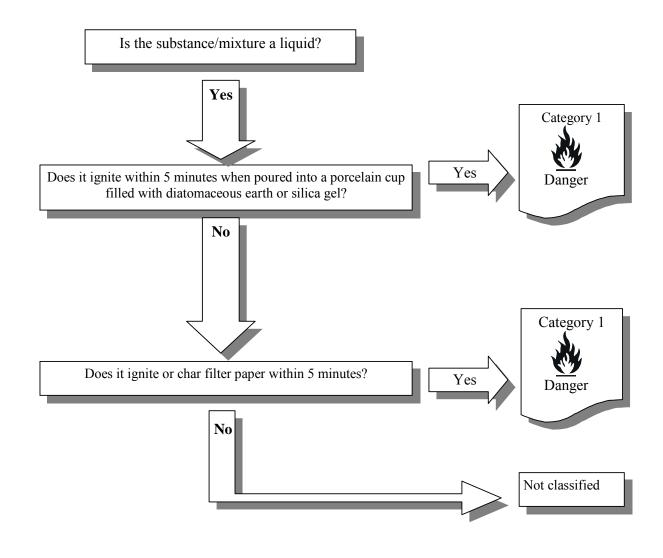
Table 22.9.2: Label elements for pyrophoric liquids

Category 1	
Symbol	Flame
Signal word	Danger
Hazard statement	Catches fire spontaneously if exposed to air

<u>2.9.5</u> Decision logic and guidance¹

2.9.5.1 Decision logic

5. _____To classify a pyrophoric liquid, the test method N.3 as described in 33.3.1.5 of the Manual of Tests and Criteria should be performed. The procedure consists of two steps. Classification is according to the following decision logic.



¹ <u>Paragraphs 6-7 and the associated decision logic areSection 2.9.5 is</u> not part of the agreed text on the harmonised classification for pyrophoric liquids developed by the UNCETDG-ILO Working Group, but <u>have-has</u> been provided in this chapter as additional guidance on the classification of pyrophoric liquids.

2.9.5.2 Guidance

6. _____The classification procedure for pyrophoric liquids need not be applied when experience in production or handling shows that the substance does not ignite spontaneously on coming into contact with air at normal temperatures (i.e. the substance is known to be stable at room temperature for prolonged periods of time (days)).

CHAPTER 2.10;

PYROPHORIC SOLIDS

2.10.1 Definitions and general considerations

1._____A pyrophoric solid is a solid which, even in small quantities, is liable to ignite within five minutes after coming into contact with air.

2._____There are no general considerations.

<u>2.10.2</u> Classification criteria for substances

3._____A pyrophoric solid is classified in a single category for this class using test N.2 in 33.3.1.4 of the Manual of Tests and Criteria according to the following table:

Table 12.10.1 Criteria for pyrophoric solids

Category	Criteria
1	The solid ignites within 5 minutes of coming into contact with air.

NOTE: For classification tests on solid substances, the tests should be performed on the substance as presented. If for example, for the purposes of supply or transport, the same chemical is to be presented in a physical form different from that which was tested and which is considered likely to materially alter its performance in a classification test, the substance must also be tested in the new form.

2.10.3 Classification criteria for mixtures

4._____The same criteria as for substances apply.

<u>2.10.4</u> Hazard communication

Allocation of label elements

5. General and specific considerations concerning labelling requirements are provided in *Hazard Communication : Labelling* (Chapter 1.34). <u>Annex 2 contains summary tables about classification and</u> <u>labelling</u>. Annex 4-3 contains examples of precautionary statements and pictograms which can be used where allowed by the competent authority.

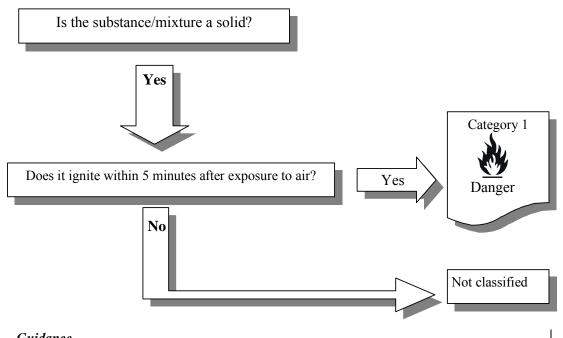
Table 22.10.2 Label elements for pyrophoric solids

Category 1	
Symbol	Flame
Signal word	Danger
Hazard statement	Catches fire spontaneously if exposed to air

<u>2.10.5</u> Decision logic and guidance¹

2.10.5.1 Decision logic

6._____To classify a pyrophoric solid, the test method n.2 as described in 33.3.1.4 of the manual of tests and criteria should be performed. classification is according to the following decision logic.



<u>2.10.5.2</u> *Guidance*

7. _____The classification procedure for pyrophoric solids need not be applied when experience in production or handling shows that the substance does not ignite spontaneously on coming into contact with air at normal temperatures (i.e. the substance is known to be stable at room temperature for prolonged periods of time (days)).

¹ <u>Paragraphs 6-7 and the associated decision logic are-Section 2.10.5 is</u> not part of the agreed text on the harmonised classification for pyrophoric solids developed by the UNCETDG-ILO Working Group, but have-has been provided in this chapter as additional guidance on the classification of pyrophoric solids.

CHAPTER 2.11

SELF-HEATING SUBSTANCES

2.11.1 Definitions and general considerations

1. A self-heating substance is a solid substance, other than a pyrophoric substance, which, by reaction with air and without energy supply, is liable to self-heat; this substance differs from a pyrophoric substance in that it will ignite only when in large amounts (kilograms) and after long periods of time (hours or days).

NOTE:—— Self-heating of substances, leading to spontaneous combustion, is caused by reaction of the substance with oxygen (in the air) and the heat developed not being conducted away rapidly enough to the surroundings. Spontaneous combustion occurs when the rate of heat production exceeds the rate of heat loss and the auto-ignition temperature is reached.

<u>2.11.2</u> Classification criteria for substances

2.2.11.2.1 A substance shall be classified as a self-heating substance of this class, if in tests performed in accordance with the test method given in the Manual of Tests and Criteria, Part III, sub-section 33.3.1.6:

- (a) A positive result is obtained using a 25 mm cube sample at 140 °C;
 - (b) A positive result is obtained in a test using a 100 mm sample cube at 140 °C and a negative result is obtained in a test using a 100 mm cube sample at 120 °C and the substance is to be packed in packages with a volume of more than 3 m³;
- (c) A positive result is obtained in a test using a 100 mm sample cube at 140 °C and a negative result is obtained in a test using a 100 mm cube sample at 100 °C and the substance is to be packed in packages with a volume of more than 450 litres;
- (d) A positive result is obtained in a test using a 100 mm sample cube at 140 °C and a positive result is obtained using a 100 mm cube sample at 100 °C.

3.<u>2.11.2.2</u> A self-heating substance is classified in one of the two categories for this class if, in test performed in accordance with test method N. 4 in 33.3.1.6 of the Manual of Tests and Criteria, the result meets the following criteria:

Category	Criteria	
1	A positive result is obtained in a test using a 25 mm sample cube at 140 °C	
2	 (a) A positive result is obtained in a test using a 100 mm sample cube at 140 °C and a negative result is obtained in a test using a 25 mm cube sample at 140 °C and the substance is to be packed in packages with a volume of more than 3 m³; or 	
	(b) A positive result is obtained in a test using a 100 mm sample cube at 140 °C and a negative result is obtained in a test using a 25 mm cube sample at 140 °C, a positive result is obtained in a test using a 100 mm cube sample at 120 °C and the substance is to be packed in packages with a volume of more than 450 litres; or	
	 (c) A positive result is obtained in a test using a 100 mm sample cube at 140 °C and a negative result is obtained in a test using a 25 mm cube sample at 140 °C and a positive result is obtained in a test using a 100 mm cube sample at 100 °C. 	

Table 12.11.1: Criteria for self-heating substances

NOTE: For classification tests on solid substances, the tests should be performed on the substance as presented. If for example, for the purposes of supply or transport, the same chemical is to be presented in a physical form different from that which was tested and which is considered likely to materially alter its performance in a classification test, the substance must also be tested in the new form.

<u>2.11.3</u> Classification criteria for mixtures

4._____The same criteria as for substances apply.

<u>2.11.4</u> Hazard communication

Allocation of label elements

5. General and specific considerations concerning labelling requirements are provided in *Hazard Communication : Labelling* (Chapter 1.34). <u>Annex 2 contains summary tables about classification and</u> <u>labelling</u>. Annex 4.3 contains examples of precautionary statements and pictograms which can be used where allowed by the competent authority.

	Category 1	Category 2
Symbol	Flame	Flame
Signal word	Danger	Warning
Hazard statement	Self-heating; may catch fire	Self-heating in large quantities; may catch fire

Table 22.11.2: Label elements for self-heating substances

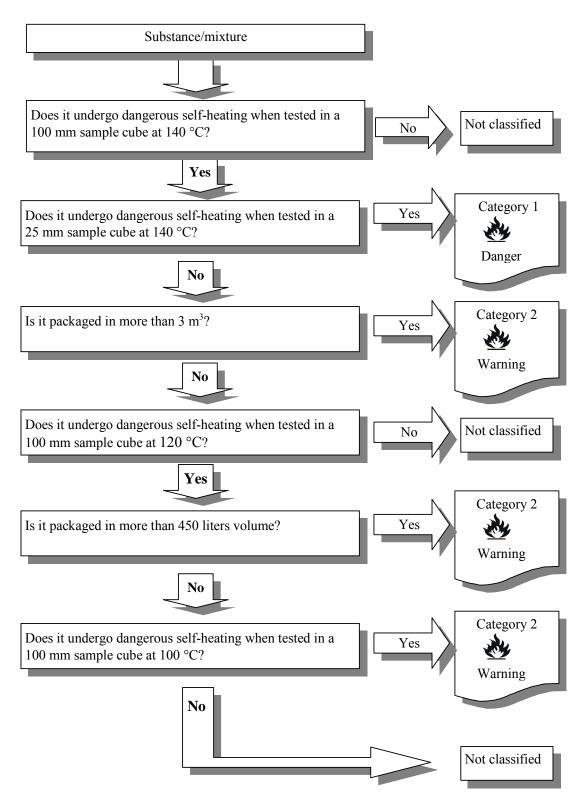
2.11.5 Decision logic and guidance¹

2.11.5.1 Decision logic

6._____To classify a self-heating substance/mixture, test method N.4, as described in 33.3.1.6 of the Manual of Tests and Criteria, should be performed. Classification is according to the <u>following</u> decision logic-following paragraph 7.

÷

¹ <u>Paragraphs 6-7 and the associated decision logic are Section 2.11.5 is</u> not part of the agreed text on the harmonised classification for self-heating substances developed by the UNCETDG-ILO Working Group, but <u>have has</u> been provided in this chapter as additional guidance on the classification of self-heating substances.



2.11.5.2 Guidance

The classification procedure for self-heating substances need not be applied if the results of a screening test can be adequately correlated with the classification test and an appropriate safety margin is applied. Examples of screening tests are:

- (a) The Grewer Oven test (VDI guideline 2263, part 1, 1990, Test methods for the Determination of the Safety Characteristics of Dusts) with an onset temperature 80 K above the reference temperature for a volume of 1 l;
- (b) The Bulk Powder Screening Test (Gibson, N. Harper, D. J. Rogers, R. Evaluation of the fire and explosion risks in drying powders, Plant Operations Progress, 4 (3), 181 189, 1985) with an onset temperature 60 K above the reference temperature for a volume of 1 l.

[Blank page]

CHAPTER 2.12:

SUBSTANCES WHICH, IN CONTACT WITH WATER, EMIT FLAMMABLE GASES

2.12.1 Definitions and general considerations

L. Substances which, in contact with water, emit flammable gases are solid or liquid substances which, by interaction with water, are liable to become spontaneously flammable or to give off flammable gases in dangerous quantities.

2._____There are no general considerations.

<u>2.12.2</u> Classification criteria for substances

3. A substance which, in contact with water, emit flammable gases is classified in one of the three categories for this class, using test N.5 in 33.4.1.4 of the Manual of Tests and Criteria, according to the following table:

Category	Criteria
1	Any substance which reacts vigorously with water at ambient temperatures and demonstrates generally a tendency for the gas produced to ignite spontaneously, or which reacts readily with water at ambient temperatures such that the rate of evolution of flammable gas is equal to or greater than 10 litres per kilogram of substance over any one minute.
2	Any substance which reacts readily with water at ambient temperatures such that the maximum rate of evolution of flammable gas is equal to or greater than 20 litres per kilogram of substance per hour, and which does not meet the criteria for category 1.
3	Any substance which reacts slowly with water at ambient temperatures such that the maximum rate of evolution of flammable gas is equal to or greater than 1 litre per kilogram of substance per hour, and which does not meet the criteria for categories 1 and 2.

Table 12.12.1: Criteria for substances which in contact with water emit flammable gases

NOTE 1: A substance is classified as a substance which in contact with water emits flammable gases if spontaneous ignition takes place in any step of the test procedure.

NOTE 2: For classification tests on solid substances, the tests should be performed on the substance as presented. If for example, for the purposes of supply or transport, the same chemical is to be presented in a physical form different from that which was tested and which is considered likely to materially alter its performance in a classification test, the substance must also be tested in the new form.

<u>2.12.3</u> Classification criteria for mixtures

4. The same criteria as for substances apply.

<u>2.12.4</u> Hazard communication

Allocation of label elements

5. General and specific considerations concerning labelling requirements are provided in *Hazard Communication : Labelling* (Chapter 1.34). <u>Annex 2 contains summary tables about classification and</u> <u>labelling</u>. Annex 4-3 contains examples of precautionary statements and pictograms which can be used where allowed by the competent authority.

	Category 1	Category 2	Category 3
Symbol	Flame	Flame	Flame
Signal word	Danger	Danger	Warning
Hazard statement	In contact with water releases flammable gases which may ignite spontaneously	In contact with water releases flammable gases	In contact with water releases flammable gases

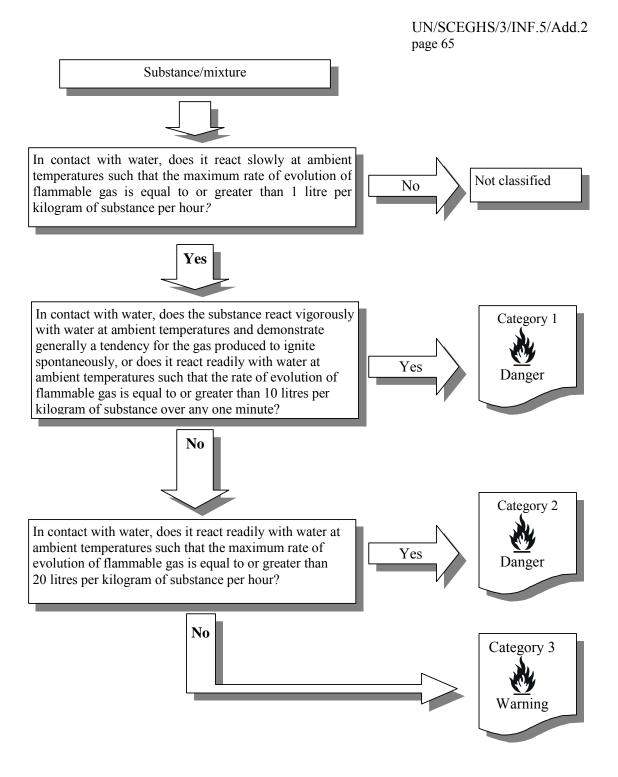
Table <u>22.12.2</u>: Label elements for substances which in contact with water emit flammable gases

<u>2.12.5</u> Decision logic and guidance¹

2.12.5.1 Decision logic

6. To classify a substance which, in contact with water emits flammable gases, test N.5 as described in 33.4.1.4 of the Manual of Tests and Criteria should be performed. Classification is according to the following decision logic.

¹ <u>Paragraphs 6-7 and the associated decision logic areSection 2.12.5 is</u> not part of the agreed text on the harmonised classification for a substance which in contact with water emits flammable gases developed by the UNCETDG-ILO Working Group, but <u>have has</u> been provided in this chapter as additional guidance on the classification of such substances.



<u>2.12.5.2</u>	_Guidance
7.	The classification procedure for this class need not be applied if:
a)	(a) The chemical structure of the substance or mixture does not contain metals or metalloids;
b)	(b) Experience in production or handling shows that the substance or mixture does not react with water, e.g. the substance is manufactured with water or washed with water; or
e)	(c) The substance is known to be soluble in water to form a stable mixture.

CHAPTER 2.13

:—OXIDIZING LIQUIDS

2.13.1 Definitions and general considerations

4._____An oxidizing liquid is a liquid which, while in itself not necessarily combustible, may, generally by yielding oxygen, cause, or contribute to, the combustion of other material.

2._____There are no general considerations.

<u>2.13.2</u> Classification criteria for substances

3. An oxidizing liquid is classified in one of the three categories for this class using test O.2 in 34.4.2 of the Manual of Tests and Criteria according to the following table:

Category	Criteria
1	Any substance which, in the 1:1 mixture, by mass, of substance and cellulose tested, spontaneously ignites; or the mean pressure rise time of a 1:1 mixture, by mass, of substance and cellulose is less than that of a 1:1 mixture, by mass, of 50% perchloric acid and cellulose
2	Any substance which, in the 1:1 mixture, by mass, of substance and cellulose tested, exhibits a mean pressure rise time less than or equal to the mean pressure rise time of a 1:1 mixture, by mass, of 40% aqueous sodium chlorate solution and cellulose; and the criteria for category 1 are not met
3	Any substance which, in the 1:1 mixture, by mass, of substance and cellulose tested, exhibits a mean pressure rise time less than or equal to the mean pressure rise time of a 1:1 mixture, by mass, of 65% aqueous nitric acid and cellulose; and the criteria for category 1 and 2 are not met

Table 12.13.1 Criteria for oxidizing liquids

<u>2.13.3</u> Classification criteria for mixtures

4. The same criteria as for substances apply.

<u>2.13.4</u> Hazard communication

Allocation of Label Elements

5. General and specific considerations concerning labelling requirements are provided in *Hazard Communication : Labelling* (Chapter 1.34). <u>Annex 2 contains summary tables about classification and</u> <u>labelling</u>. Annex 4.3 contains examples of precautionary statements and pictograms which can be used where allowed by the competent authority.

	Category 1	Category 2	Category 3
Symbol	Flame over circle	Flame over circle	Flame over circle
Signal word	Danger	Danger	Warning
Hazard statement	May cause fire or explosion; strong oxidizer	May intensify fire; oxidizer	May intensify fire; oxidizer

Table 22.13.2: Label elements for oxidizing liquids

<u>2.13.5</u> Decision logic and guidance¹

2.13.5.1 Decision Logic

6._____To classify an oxidizing liquid test method O.2 as described in 34.4.2 of the Manual of Tests and Criteria should be performed. Classification is according to the <u>following</u> decision logic<u>.</u>-following paragraph 7.

Guidance

7.Experience in the handling and use of substances which shows them to be oxidizing is an important additional factor in considering classification in this class. In the event of divergence between tests results and known experience, judgement based on known experience should take precedence over test results.

8.In some cases, substances may generate a pressure rise (too high or too low), caused by chemical reactions not characterising the oxidizing properties of the substance. In these cases, it may be necessary to repeat the test described in 34.4.2 of the Manual of Tests and Criteria with an inert substance, e.g. diatomite (kieselguhr), in place of the cellulose in order to clarify the nature of the reaction.

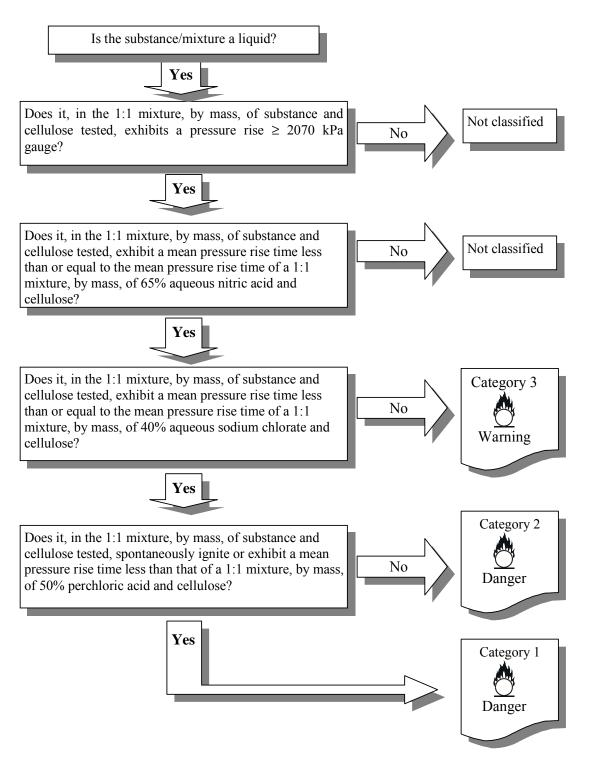
9.For organic substances or mixtures the classification procedure for this class need not be applied if:

a)The substance or mixture does not contain oxygen, fluorine or chlorine; or

Paragraphs 6-10 and the associated decision logic areSection 2.13.5 is not part of the agreed text on the harmonised classification for an oxidizing liquid developed by the UNCETDG-ILO Working Group, but have-has been provided in this chapter as additional guidance on the classification of liquids for oxidizing properties.

b)The substance or mixture contains oxygen, fluorine or chlorine and these elements are chemically bonded only to carbon or hydrogen.

10.For inorganic substances or mixtures, the classification procedure for this class need not be applied if they do not contain oxygen or halogen atoms.



2.13.5.2 *Guidance*

2.13.5.2.1 Experience in the handling and use of substances which shows them to be oxidizing is an important additional factor in considering classification in this class. In the event of divergence between tests results and known experience, judgement based on known experience should take precedence over test results.

2.13.5.2.2 In some cases, substances may generate a pressure rise (too high or too low), caused by chemical reactions not characterising the oxidizing properties of the substance. In these cases, it may be necessary to repeat the test described in 34.4.2 of the Manual of Tests and Criteria with an inert substance, e.g. diatomite (kieselguhr), in place of the cellulose in order to clarify the nature of the reaction.

2.13.5.2.3 For organic substances or mixtures the classification procedure for this class need not be applied if:

(a) The substance or mixture does not contain oxygen, fluorine or chlorine; or

(b) The substance or mixture contains oxygen, fluorine or chlorine and these elements are chemically bonded only to carbon or hydrogen.

2.13.5.2.4 For inorganic substances or mixtures, the classification procedure for this class need not be applied if they do not contain oxygen or halogen atoms.

[Blank page]

CHAPTER 2.14

-----OXIDIZING SOLIDS

2.14.1 Definitions and general considerations

1._____An oxidizing solid is a solid which, while in itself is not necessarily combustible, may, generally by yielding oxygen, cause, or contribute to, the combustion of other material.

2._____There are no general considerations.

2.14.2 Classification criteria for substances

3._____An oxidizing solid is classified in one of the three categories for this class using test O.1 in in 34.4.1 of the Manual of Tests and Criteria according to the following table:

Category	Criteria
1	Any substance which, in the 4:1 or 1:1 sample-to-cellulose ratio (by mass) tested, exhibits a mean burning time less than the mean burning time of a 3:2 mixture, by mass, of potassium bromate and cellulose.
2	Any substance which, in the 4:1 or 1:1 sample-to-cellulose ratio (by mass) tested, exhibits a mean burning time equal to or less than the mean burning time of a 2:3 mixture (by mass) of potassium bromate and cellulose and the criteria for category 1 are not met.
3	Any substance which, in the 4:1 or 1:1 sample-to-cellulose ratio (by mass) tested, exhibits a mean burning time equal to or less than the mean burning time of a 3:7 mixture (by mass) of potassium bromate and cellulose and the criteria for categories 1 and 2 are not met.

Table 12.14.1: Criteria for oxidizing solids

NOTE: For classification tests on solid substances, the tests should be performed on the substance as presented. If for example, for the purposes of supply or transport, the same chemical is to be presented in a physical form different from that which was tested and which is considered likely to materially alter its performance in a classification test, the substance must also be tested in the new form.

<u>2.14.3</u> Classification criteria for mixtures

4._____The same criteria as for substances apply.

2.14.4 Hazard communication

Allocation of label elements

UN/SCEGHS/3/INF.5/Add.2 page 74

5. General and specific considerations concerning labelling requirements are provided in *Hazard Communication : Labelling* (Chapter 1.34). <u>Annex 2 contains summary tables about classification and</u> <u>labelling</u>. Annex 4-3 contains examples of precautionary statements and pictograms which can be used where allowed by the competent authority.

	Category 1	Category 2	Category 3
Symbol	Flame over circle	Flame over circle	Flame over circle
Signal word	Danger	Danger	Warning
Hazard statement	May cause fire or explosion; strong oxidizer	May intensify fire; oxidizer	May intensify fire; oxidizer

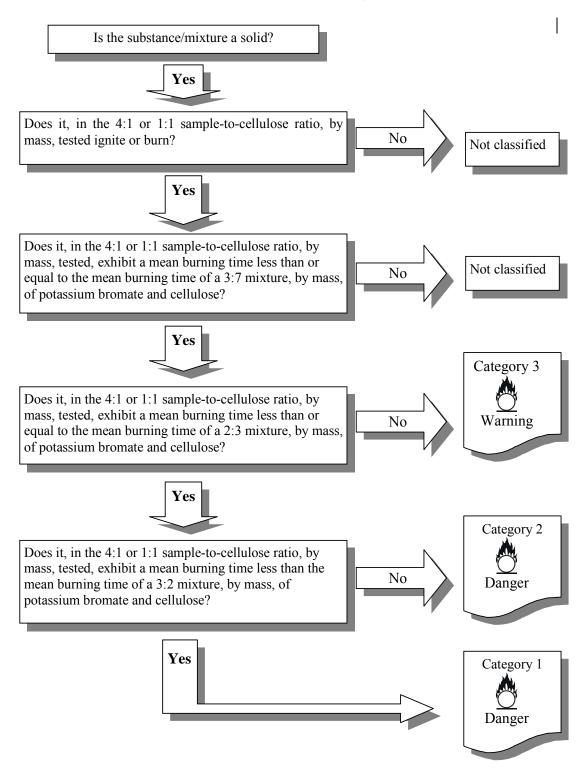
Table 22.14.2 Label elements for oxidizing solids

<u>2.14.5</u> Decision logic and guidance_¹

2.14.5.1 Decision logic

6. To classify an oxidizing solid test method O.1 as described in 34.4.1 of the Manual of Tests and Criteria should be performed. Classification is according to the <u>following</u> decision logic<u>_following</u> paragraph 8.

<u>Paragraphs 6-8 and the associated decision logic are Section 2.14.5 is</u> not part of the agreed text on the harmonised classification for an oxidizing solid developed by the UNCETDG-ILO Working Group, but <u>have has</u> been provided in this chapter as additional guidance on the classification of solids for oxidizing properties.



2.14.5.2 Guidance

2.14.5.2.1 Experience in the handling and use of substances which shows them to be oxidizing is an important additional factor in considering classification in this class. In the event of divergence between tests results and known experience, judgement based on known experience should take precedence over test results.

2.14.5.2.2 The classification procedure for this class need not be applied to organic substances or mixtures if:

- (a) The substance or mixture does not contain oxygen, fluorine or chlorine; or
- (b) The substance or mixture contains oxygen, fluorine or chlorine and these elements are chemically bonded only to carbon or hydrogen.
- 2.14.5.2.3 The classification procedure for this class need not be applied to inorganic substances or mixtures if they do not contain oxygen or halogen atoms.

CHAPTER 2.15

----ORGANIC PEROXIDES

2.15.1 Definitions and general considerations

L_____Organic peroxides are liquid or solid organic substances which contain the bivalent -0-0structure and may be considered derivatives of hydrogen peroxide, where one or both of the hydrogen atoms have been replaced by organic radicals. Organic peroxides are thermally unstable substances, which may undergo exothermic self-accelerating decomposition. In addition, they may have one or more of the following properties:

(i)	<u>(a)</u>	be liable to explosive decomposition;
----------------	------------	---------------------------------------

(ii) (b) burn rapidly;

(iii) (c) be sensitive to impact or friction;

(iv) (d) react dangerously with other substances.

2.15.2 Classification criteria for substances and mixtures

2.2.15.2.1 Any organic peroxide shall be considered for classification in this class, unless it contains:

- (a) Not more than 1.0% available oxygen from the organic peroxides when containing not more than 1.0% hydrogen peroxide; or
 - (b) Not more than 0.5% available oxygen from the organic peroxides when containing more than 1.0% but not more than 7.0% hydrogen peroxide

NOTE: The available oxygen content (%) of an organic peroxide mixture is given by the formula:

$$16 \times \Sigma (n_i \times c_i / m_i)$$

where:	n_{i}	=	number of peroxygen groups per molecule of organic peroxide i;
	\underline{c}_{i}	=	concentration (mass %) of organic peroxide i;
	\underline{m}_{i}	=	molecular mass of organic peroxide i.

<u>3.2.15.2.2</u> Organic peroxides are classified in one of the seven categories of "<u>T</u>types A to G" for this class, according to the following principles:

(a) Any organic peroxide mixture which can detonate or deflagrate rapidly, as packaged, will be defined as organic peroxide **TYPE A**;

(b) Any organic peroxide mixture possessing explosive properties and which, as packaged, neither detonates nor deflagrates rapidly, but is liable to undergo a thermal explosion in that package will be defined as organic peroxide **TYPE B**;

UN/SCEGHS/3/INF.5/Add.2 page 78

(d) Any organic peroxide mixture which in laboratory testing: (i) detonates partially, does not deflagrate rapidly and shows no violent effect where the test of test o	ll be
 heated under confinement; or (ii) does not detonate at all, deflagrates slowly and shows no violent effect whe 	
	vhen
	n
(iii) does not detonate or deflagrate at all and shows a medium effect when heat under confinement;	ed
will be defined as organic peroxide TYPE D ;	
(e) Any organic peroxide mixture which, in laboratory testing, neither detonates nor deflagrates at all and shows low or no effect when heated under confinement will defined as organic peroxide TYPE E ;	be
(f) Any organic peroxide mixture which, in laboratory testing, neither detonates in th cavitated state nor deflagrates at all and shows only a low or no effect when heate under confinement as well as low or no explosive power will be defined as organi peroxide TYPE F ;	ł
 (g) (g) Any organic peroxide mixture which, in laboratory testing, neither detonates in the cavitated state nor deflagrates at all and shows no effect when heated under confinement nor any explosive power, provided that it is thermally stable (self-accelerating decomposition temperature is 60°C or higher for a 50 kg package), an liquid mixtures, a diluent having a boiling point of not less than 150 °C is used for desensitisation, will be defined as organic peroxide TYPE G. If the mixture is not thermally stable or a diluent having a boiling point less than 150 °C is used for desensitization, the mixture shall be defined as organic peroxide 	id, for
TYPE F.	

NOTE 1: — Type G has no hazard communication elements assigned but should be considered for properties belonging to other hazard classes.

NOTE 2: — Types A to G may not be necessary for all systems.

<u>2.15.3</u> Hazard communication

Allocation of label elements

4. General and specific considerations concerning labelling requirements are provided in *Hazard Communication : Labelling* (Chapter 1.34). <u>Annex 2 contains summary tables about classification and</u> <u>labelling</u>. Annex 43 contains examples of precautionary statements and pictograms which can be used where allowed by the competent authority.

	Туре А	Туре В	Type C and D	Type E and F	Type G_ ^{1<u>a</u>}
Symbol	Exploding bomb	Exploding bomb and flame over circle	Flame over circle	Flame over circle	There are no
Signal word	Danger	Danger	Danger	Warning	label elements allocated to this
Hazard statement	Heating may cause an explosion	Heating may cause a fire or explosion	Heating may cause a fire	Heating may cause a fire	hazard category.

Table 42.15.1: Label elements for organic peroxides

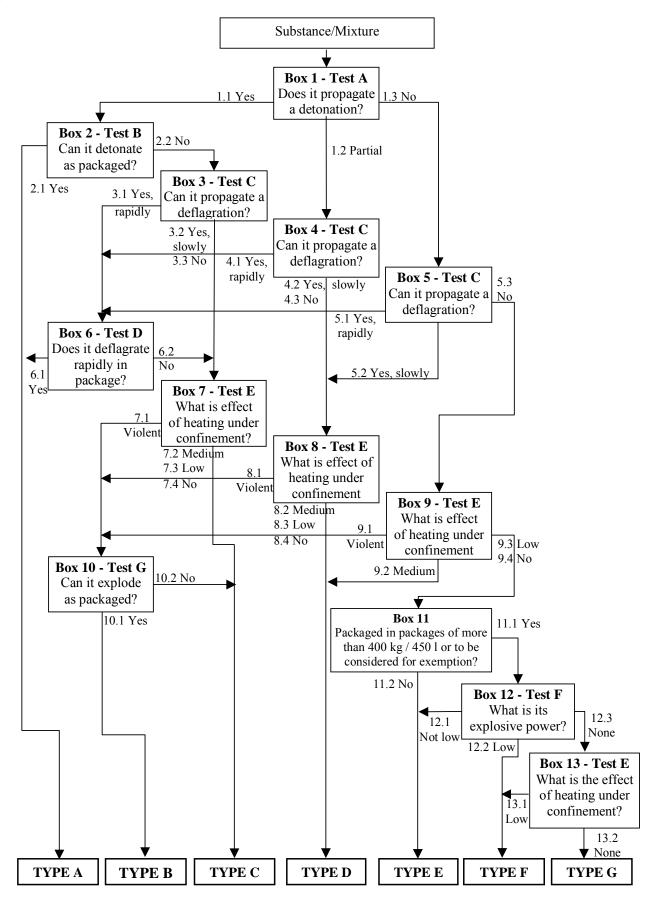
⁴<u>a</u> *Type G has no hazard communication elements assigned but should be considered for properties belonging to other hazard classes.*

<u>2.15.4</u> Decision logic and guidance¹

2.15.4.1 Decision logic

5. To classify an organic peroxide test series A to H as described in Part II of the Manual of Tests and Criteria should be performed. Classification is according to the following decision logic:

<u>Paragraphs 5 and the associated decision logic areSection 2.15.4 is</u> not part of the agreed text on the harmonised classification for organic peroxides developed by the UNCETDG-ILO Working Group, but haves been provided in this chapter as additional guidance on the classification of such peroxides.



2.15.4.2 Guidance²

<u>6.2.15.4.2.1</u> Organic peroxides are classified by definition based on their chemical structure and on the available oxygen and hydrogen peroxide content of the mixture (see paragraph 22.15.2.1-above).

7.2.15.4.2.2 The properties of organic peroxide which are decisive for their classification should be determined experimentally. Test methods with pertinent evaluation criteria are given in the Manual of Tests and Criteria, Part II (test series A to H).

8.2.15.4.2.3 Mixtures of organic peroxides may be classified as the same type of organic peroxide as that of the most dangerous component. However, as two stable components can form a thermally less stable mixture, the self-accelerating decomposition temperature (SADT) of the mixture shall be determined.

² Paragraphs 6-8 are not part of the agreed text on the harmonised classification for organic peroxides developed by the UNCETDG ILO Working Group, but have been provided in this chapter as additional guidance on the classification of such peroxides.

UN/SCEGHS/3/INF.5/Add.2 page 82

[Blank page]

CHAPTER 2.16:

CORROSIVE TO METALS

2.16.1 Definitions and general considerations

1._____A substance or a mixture that is corrosive to metal is a substance or a mixture which by chemical action will materially damage, or even destroy, metals.

2._____There are no general considerations.

<u>2.16.2</u> Classification criteria for substances

3._____A substance that is corrosive to metal is classified in a single category for this class according to the following table

Category	Criteria
1	Corrosion rate on steel or aluminium surfaces exceeding 6.25 mm per year at a test temperature of 55 °C.

Table 12.16.1 Criteria for substances corrosive to metal

<u>2.16.3</u> Classification criteria for mixtures

4._____The same criteria as for substances apply.

<u>2.16.4</u> Hazard communication

Allocation of label elements

5. General and specific considerations concerning labelling requirements are provided in *Hazard Communication : Labelling* (Chapter 1.34). <u>Annex 2 contains summary tables about classification and</u> <u>labelling</u>. Annex 4-3 contains examples of precautionary statements and pictograms which can be used where allowed by the competent authority.

	Category 1
Symbol	Corrosive
Signal word	Warning
Hazard statement	May be corrosive to metals

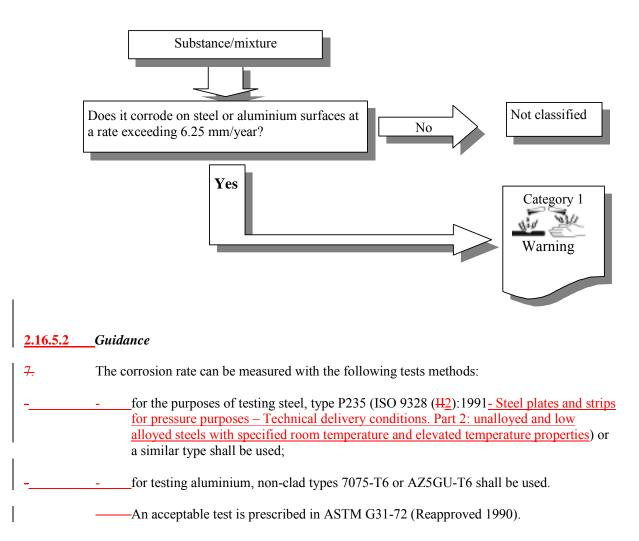
Table 22.16.2: Label elements for substances corrosive to metals

UN/SCEGHS/3/INF.5/Add.2 page 84

<u>2.16.5</u> Decision logic and guidance¹



6.



<u>The decision logic in paragraph 6 and the guidance in paragraph 7 areSection 2.16.5 is</u> not part of the agreed text on the harmonised classification for corrosive to metals developed by the UNCETDG-ILO Working Group, but <u>have-has</u> been provided in this chapter as additional guidance on the classification of such substances or mixtures.